Soine ME ME GO SINIE SINIE SOINE SINIE SOINE SOI

VOLUMENTO ZEGINE



NOW THERE IS LILL LILL

MEGA N.	MEGA MEPOINTE	GA MEG	inte ASCA	AEGA AEG	MEGINE MEGINE) A=(
Pointe N-Point	TE ME Pointe	MEGA MEpointe	GA MEG	3/ IV POR	NEGA NEPOINTE	GA
M-Pointe	ointe N-pointe	EGA NI-	MEGA	M-politic	GA Pointe	M.
ME Pointe	75 4	Ante F		F	SC N	EG
MEGA ME Pointe	Pointe	Pointe	OYC	C IE	A SEG	A =
=GA M=Poi	ME Pointe ME Pointe	MEGA.	N-Poil	GA N. Pu	MEGA Pointe	GN GN
ME Pointe	MEROINE	AEGA NEPointe	Pointe MEGA	M=pointe M=	GA M=	Pointe
MEGINE MEGA	Pointe MEROINE MEROINE MEROINE MEROINE MEROINE MEROINE MEROINE MEROINE MEROINE	M-pointe O	AEGA NEpointe	Epointe MEGA	M=Points	NEG NEG
SA Sointe NEGA NEGA	AEGINE MEGA	MESointe	GA MEPO	MEGA MEpointe	AEPOINTE MEP	ointe
EGA MEG	MEGA ME	Fointe MEGA	MEGINE ME	GA MEP	MEGA Pointe	W
			EGINE CI	ME Pointe	M=Pointe Ega M: Epointe M=G/ M=Pointe	S Poin
pulls					Pointe MEGA Jee	
CANAL CALL				REGAL MEGAL	Points	3A
					M=Pointe FPOINTE M=F	N
						EG
WE Smile						TE A
						NE BA
A ME				ACGIN ME		N
A Points						EC
						50TE
A CHIE						=61
) Page			AS COL			Picin
	MEGA MEpointe MEpointe MEpointe MESA MESA MESA MESA MESA MESA			3	() - 1 - 1 - 1 - 1	
MEGA MEPointe	Solite MEGA MEGA MEGA MEGA MEGA MEGA MEGA MEGA	IV - POIL II-	GA M=F	Spinte M		S/L
NEGA MES	ME Pointe	EGA Pointe MEGA Pointe	ME Pointe	EG		
Sinte ME Pointe	EGA MEG	nte NEGA N	AEGA: MEG			
MEGA MEGA	EGA MEROIR MEROIRE MEROIRE MESOINE MESOINE	GA MEG	inte.			
-GA	MEGA.	MEGA MEninte				
					0	
	(0)					N=C
					MES	inle

Content	
Intro to the Catalogue	2-3
Tommorrow's technologies	1–9
BMFL™ Spot	12
BMFL™ Blade	13
BMFL™ Wash	14
BMFL™ WashBeam	15
BMFL™ FollowSpot	16
BMFL™ LightMaster	17
ROBOSpot BaseStation™	18
ROBOSpot MotionCamera™	19
MEGAPointe®	2
Pointe®	22
miniPointe®	23
VIVA TM CMY	24
Tarrantula®	25
Spikie®	26
Spiider®	27
Square™	28
MiniMe®	29
ParFect 150™ / ParFect 150 FW™	30
ParFect 100™	3-
ParFect SB1™	32
ParFect S1™	33
UV Strobe [™] / UV Strobe Lite [™]	34
UV Strobe IP™	35
Divine 60 UV TM	36
Strobe IPTM	37
ColorStrobe IPTM	38
Strobe ™ / Strobe Lite ™	39
${\sf ColorStrobe}{}^{\sf TM}/{\sf ColorStrobe}{\sf Lite}{}^{\sf TM}$	40
CycBar 12 [™]	4
CycBar 15™	42
CycFX 4 TM	43
CycFX 8 TM	44
1200 LEDWash™	45
800 LEDWash™	46
100 LEDBeam™	47
150 LEDBeam™	48
MMX Wash Beam™	5
MMX Blade™	52
MMX Spot TM	53
DL7F Wash™	55
DL7S Profile™	56
DL4X Spot™	57
DL4F Wash™	58
DL4S Profile™	59
600 LEDWash™	60
600 PureWhite WW™	62
600 PureWhite SW™	63
600 PureWhite DL™	64
300 LEDWash™	67
ROBE Universal Interface WTX TM	68
Fine touch features	69
RoboSpot configuration charts 70-	-7-
Scoreboard	





Robe's R&D department is fully focused on developing and producing cutting-edge, innovative, energy-saving products. All seven new products launched at PLASA 2013 fit the Smaller, Lighter and Brighter category, a design philosophy championed by Robe with the launch of the ROBIN series 3 years ago.

All Robe's brochures and printed materials are now being produced on FSC-certified paper from environmentally friendly sources. The Forest Stewardship Council (FSC) is an international non-profit organization founded in 1993 to support the world's forests. A diverse group of representatives ensure that forests are managed to protect wildlife habitat and respect the rights of local and indigenous communities. The criteria is very strict, and so Robe is proud to display the FSC logo on its printed materials. Those preferring to simply download literature in electronic format to their smartphones and tablet PCs can also now do so via QR codes.

Says MD Josef Valchar, "Robe has already been operating a strong green policy for several years, we are not just jumping onboard a current trend, and now is the time to push this philosophy to the next level". He adds that Robe intends to keep at the forefront of developing sustainable technologies, encouraging everyone to think seriously and imaginatively about their application in our industry, with "Our collective futures in mind".

"THINK OF THE FUTURE & CONSIDER NATURE" is the mantra of Robe's green initiative, launched at PLASA 2010. It is based on encouraging everyone involved in the show and technical production business to think about the future of the planet and how all can make a difference to its longevity – no matter how small the contribution might appear to be.

As well as saving energy, other popular features of the products are their compact size and weight, which means that more fixtures can fit into a truck, lighter trussing can be used and less manpower is needed during the buildup of the gig. Theatre and TV studios benefit from the reduced levels of heat emitted by the ROBINs which means less use of the AC. Specially designed c ustom made flightcases ensures efficient and safe transportation for up to as many as 10 units per case, complete with all necessary accessories.







Robe has been producing high quality, reliable lighting fixtures for many years and with the new environmenally friendly ROBIN series, we are also trying to help make a difference for the future.

Robe's ROBIN® Series of moving lights combine foresight with the very latest technology in the on-going quest for innovation, the provision of imaginative solutions and the manufacture of good, reliable lighting products that has always driven the compay. The ROBIN (Robe Innovative Technology) brand INroduces the very latest technological developmens and trends for its light sources, premium electronic components and opical systems, resulting in very unique and INdividual products that are properly "power-saving" in multiple conexts.

OUR NEW REFERENCE POIN, MegaPoine elevates the original all-in-one fixture concep to a whole new level.

Unleash your creativity using the sharp, bright parallel beams, excellen gobo projection, precise movemen, smooth CMY colour mixing and dimming plus a multitude of beam splitting, wash and shaping effects.

The Robe R&D team worked with Osram to provide a 470W lamp that aligns perfectly with the MegaPoin's cutting-edge opical system. This design provides a brillian, crystal clear, razor-edged beam, adjustable from a punchy 1.8 to a wide 42 degree zoom.

The best just got better - Robe's incredible Spiider LED wash beam offers a unique cenral feature with Robe's exclusive Flower Effect, which is driven by a 60W RGBW LED multichip creating innovative, sharp multicoloured spikes of light, which can rotate in both directions at variable speeds, transforming the light outut ino a dynamic ray of three narrow beams, adding another new visual effect to the show.

The next generation of LED WashBeam. Small, compact, super fast with a unique Flower Effect, Spikie utilises a single 60W RGBW LED light source with a specially designed 110 mm wide fron lens producing a solid beam.

Building on the success of the LEDWash 1200™ and Spiider™ advanced technology, Robe is excited to announce the release of their most powerful LED beam/wash/effects fixture yet. We call it the Tarranula™. Designed for concerts, automotive shows, sporting tournamens, indeed any even in a large venue or space, the Tarranula is powered by 36 x 30W and 1 x 60W high powered emitters providing a stunning 20.000 lumen outut.

To coninue with the very successful range of LEDBeam fixtures we have launched the **LEDBeam 150** moving head with redesigned opical system, more powerful LED multichips and a zoom with a huge range from a tight 4° to a wide 62°. The fixture is still very compact in size and fast in movemen.

Based on the LEDBeam 150, we have built the new ParFect 150. It is a static, zoomable version of the successful LEDBeam 100 and retains all the key features from its predecessor, bringing new possibilities for users.

The **DL7S Profile and DL7F Wash** are the first DL range fixtures to receive a powerful new 800W version of the LED engine with seven colours giving unrecedend smooth, stable and even colour mixing with high light outut and very low power consumption ensuring minimal re-lamping costs.

BRINGING YOU TOMORROW'S TECHNOLOGY TODAY!





New Rotating Gobo

The new rotating gobo wheel with "SLOT&LOCK" gobos (Patent pending), the new static gobo wheel with "SLOT&LOCK" gobos (Patent pending).

New Colour Wheel
The newly designed colour wheel with magnetic "SLOT&LOCK" system (Patent pending).






_CD Touch Screen


Patented intuitive smart presetting and control via a touch screen control panel with battery back-up for fixture set-up without power helps to make the Robin fixtures very cool and easy to control (simply fabulous to touch!). The newly designed selfdiagnostics feature with RTC gives the lighting operators and technicians constant operation overview throughout the lifespan of the fixture. (Patent pending).

Automatic self-switchable power supply units are now a must for worldwide touring shows. They ensure that the correct voltage is always supplied to the lamp without the need for any region-specific adjustments (an appealing feature to any tech!).



Multichip
New LED technologies use several LED chips on a single module that creates just perfect point source of extremely smooth new dimensional color mixing of RGBW.

Incorporating sophisticated zoom optics combined with dual top-hat system consisting of Micro egg--crates and top-hat for each output lens which allows rendering of beam of high visual quality. (Patent pending).







The Fastest Iris
The new iris – probably the fastest iris on the market - allows the closing and opening cycles up to 3 per second. The fixture is delivering the maximum light output at any iris aperture. (Patent pending).

The BMFL Spot fixtures provide a large 5°-55° zoom range. Consisting of a newly designed lens slide system, which provides controllable and repeatable friction and dampering of the lens movement. (Patent pending).

Astonishing artistic animations and effects are possible to achieve thanks to the Dual Graphic Wheel. By it's unique design it allows creation of interesting Kaleidoscopic effects, as well as effect like fire, water, sky and transitions with morphing through several focusing planes. The wheel also allows movement from side to side. (Patent pending).

BRINGING YOU TOMORROW'S TECHNOLOGY TODAY!







We are utilizing the state of art Wireless DMX/RDM CRMX technology for highly reliable bidirectional wireless connection. This new technology features fixed latency, frame synchronization between receivers, full RDM and other possibilities, like cognitive coexistence, for reliable use in all timing critical environments.

Framing Shutters

Robin DL7S, ROBIN DL4S, BMFL Blade and MMX Blade uses framing shutters with four blades which can be individually controlled, positioned and angled and the whole module can be rotated. This sophisticated system offers smooth variable speed blade movement together with high speed speed pre-programmed shape and blade sequences. (Patent pending).

lashBeam Optica

The Robin BMFL provides a large 5°-45° zoom range. It's sophisticated optical system consisting from three independently moving optical groups is enabling to produce variety of different light projections - from a soft edged wash light to a sharp edged beam luminaire (Patent pending).







New LED Engine
Precisely unified and very powerful colour output of our LED light engine now comes with improved design providing 30% more brightness. The module utilizes unique combination of RGBW high powered single chip LEDs for perfect projection, while drawing very little energy and lasting for an amazing 20.000 hours. The LED module is combinated with an advanced heat management for very silent operation. (Patent pending).

Motorized Internal

Robin DL4F Wash, DL7F Wash and MMX WashBeam use an internal motorized barndoor module for creating various animated shapes and fast effects as well as providing barn door trimming possibilities. The module consists of four individually controllable blades and is rotateable by plus or minus 90 degrees. (Patent pending).

LEDBeam Optical

Newly designed optical systeme for beam applications giving 7 degrees light beam angle, from sophisticated lenses, eggcrates and additional top-hat. (Patent pending).











Individual control of LED rings Unique design and control

Unique design and control of the LED PCB's allows individual control of each LED ring for creation of eye-candy effect, such are colour waves or strobing per rings. (Patent pending).

Eggcrate

Especially designed eggcrate modules provide different look of the multi-source front face of the fixture, to fit any needs and purposes. Black eggcrate separates each cell especially well for color chases between independently controllable rings, transparent/semi-transparent eggcrate allows light penetration between LED cells and therefore creates more unified, colorful front view of the fixture. (Patent pending).

FMSTM

Aimed at long-throw applications, the newly patented Robe EMS™ (Electronic Motion Stabiliser) technology, enables the BMFL™ and Viva fixtures to minimize and stop additional moving head shaking after motion. EMS is reducing the beam deviation caused by movement or vibration of the truss or set. The image stays right there you put it! (Patent pending).







LED Beam Shaping

Full continuous rotation beam shaping module creates an asymmetrical shaped beam of adjustable width which is highly required for TV and theatrical applications. (Patent pending).

Lamp Osram Sirius HRI 280 W

High brightness and stable light output are important properties of the high-performance OSRAM SIRI-US HRI ® 140 W - 470 W Lamps. Equipped with special compact reflector and P-VIP technology, this lightweight lamp has been optimized for spectacular light effects of fast moving entertainment fixtures. (Patent pending).

Homogenizer and neat protection

In order to achieve maximum brightness for prominent beam effects while assuring perfectly flat, edged projection of gobos, our engineers have developed unique dual heat-homogenizer filter (patent pending), which also protects internal components from high temperatures and ensures their prolonged life span. (Patent pending).

BRINGING YOU TOMORROW'S TECHNOLOGY TODAY!







HTI 1700/PS Lamp

This lamp has been specifically designed for Robe BMFL fixtures. The Lok-it! HTI 1700/PS is compact, highly efficient, single-ended short-arc metal halide lamp with 6000 Kelvin colour temperature with extremely high CRI of 90. The lamp can be operated on 1700W, 1500W or 1200W (quiet mode) and is offering amazing lifetime of 750 hours in all modes.


White LED Engine

New powerful white 350W LED engine with low power consumption for Robin VIVA CMY offers 20.000 hours of life time and very compact size. Innovative designed sophisticated heat management ensures very quiet operation.

Full spectrum of LED engine

of LED engine
The brand new proprietary
800W Robe LED Module
for DL7 range offers
an unique combination
of 7 colours providing
rich colour spectrum
experience. The driving
system has been modified
for even finer colour
mixing and dimming for
extra smooth, stepless
operation especially at
minimum brightness
levels. (Patent pending).





Robin VIVA CMY Optics

Efficiency has been our primary goal for the Robin VIVA CMY optical module which has been equipped with highly effective wide diameter lensing assembly for improved light collecting power. (Patent pending).

Pointe Optical System

This state of art complex multi-element optical system has been designed for punchy bright parallel beams, crisp gobo projections, smooth wash like output and spectacular in air effects. Sophisticated anti reflex coating centers the light rays and increases efficiency. (Patent pending).











Zoom system
Five independent zooming layers in ROBIN Square offer unique possibilities of zoom wash coverage on the edges and beam effect in the center at the same time. (Patent pending)

Nine individually controllable effect engine elements, which are use in ROBIN Square can create fascinating beam effects or in air animations and provide innovative approach and new design element to pixel mappable applications. (Patent pending)

LED Dimming

For application where extra smooth slow dimming is required we have designed new generation of LED driving with 18-bit dimming system which provides not only unprecedented dimming quality but also offers extra wide scale of mixable soft hues and gentle color transitions. (Patent pending)







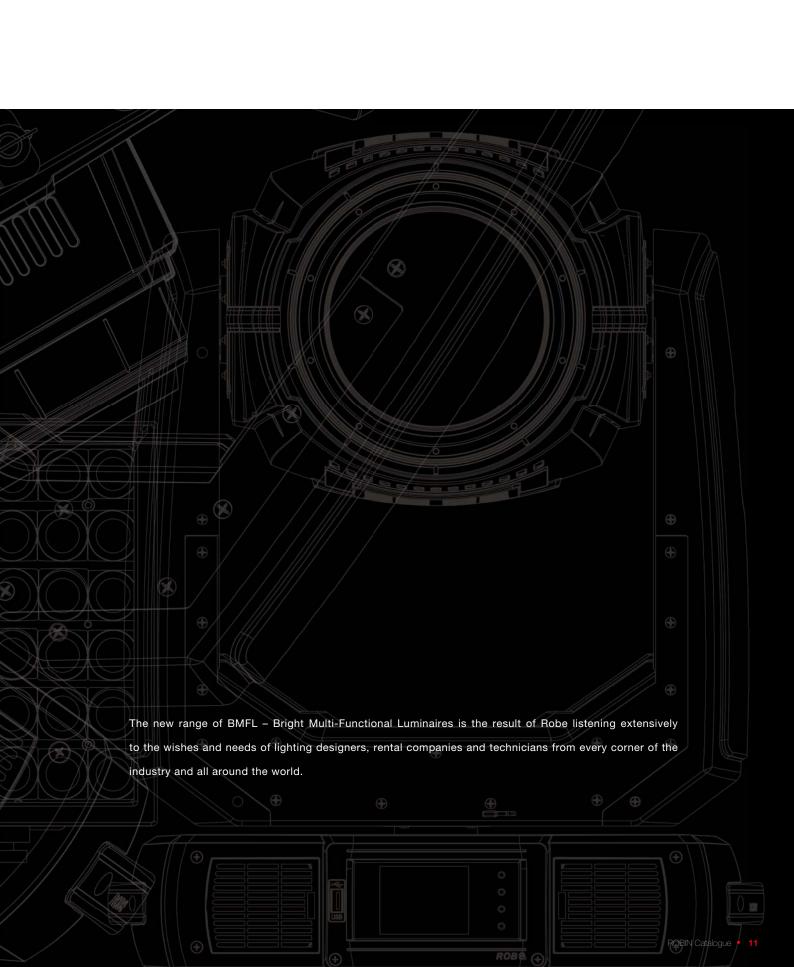
Scrim Module New innovative internal Scrim module of graduated filter can be inserted into the light path and allows rotation of the whole assembly +/- 180° to achieve even wash coverage when projecting onto a non-perpendicular surface.

Flower Effect
The new innovative Flower Effect creates sharp multicoloured spikes of light, rotating in both directions at variable speed. (Patent pending)

Proprietary
Optical System
Robe RnD have designed a
new very efficient 12:1 zoom optical system with a range from 4° to 48°, resulting in light output of over 11.000 lumens and intensity of 50.000 lux @5m. (Patent pending)

ROBIN® BMFL SERIES











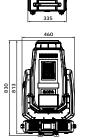


































BMFL[™] Spot

The BMFL™ - Bright Multi-Functional Luminaire - the much anticipated new lighting fixture from Robe, brings a real game changer in the world of moving lights.

The BMFL™ Spot has a custom light source designed for Robe and produces a staggering powerful 250.000 lx at 5 metres - no other product currently on the market can equal this output! Despite its power and comprehensive feature set, it weighs just 36 Kgs... and has a compact body profile. The lamp produces light at a CRI of 90, this combined with a refined optical system, 5 - 55 degree zoom, results in a crisp, high quality fat beam that is truly homogenised and without a hotspot.

The new, high definition colour mixing technology can produce a full spectrum of colours. There are also two colour wheels which include filters that can be utilised to adjust colour temperature and improve the CRI of the white output in aging lamps. There are two rotating gobo wheels - each with six "SLOT&LOCK" gobo positions. There are also two Rotating Prisms. The Dual Graphic Wheels both focus within the same focal plane and the rotation and movement can be individually controlled and varied... to create ultra-cool, infinitely subtle special effects. The frost and dimming functions provide further effects. Three grades of Frost are available and the dimmer is exceptionally smooth with no distortion, so the full beam width is visible right up to the point at which it disappears. The strobe effect is authentic with up to 10 flashes per second!

Aimed at long-throw applications, the newly patented Robe EMS™ (Electronic Motion Stabiliser) technology, enables the BMFL™ to absorb vibrations from audio outputs, truss movement, sprung or suspended floors, etc. The BMFL™ is a very powerful, feature packed luminaire that will provide a real signature light source for any project.

- Light source type: Compact short-arc metal halide lamp
- Approved model: Osram Lok-it! HTI 1700/PS
- Life time: 750hours @ 1.700W / 1.500W / Quiet mode
- CRI: 92+, Colour Temperature 6.000K
- 11:1 Zoom optical system
- Beam angle: Zoom range: 5° 55°
- Output Lens diameter: 160 mm
- Fixture total lumen output: 40.000 lm at 1.700W / 36.500 lm at 1.500W 32.000 lm at Quiet mode
- 250.000 lx @ 5m, 2.500 lx @ 50m
- Variable CTO: 2.700-6.000K
- Colour wheel 1: 6 fixed dichroic colours: deep red, deep blue, orange, green, magenta, congo blue + white
- Colour wheel 2: 6 replaceable "SLOT&LOCK" dichroic colours: pink, lavender, laser green, 9.000 K CTB, minus half and minus green + white
- Rotating Gobo wheel 1: 6 rotating, indexable, replaceable "SLOT&LOCK" glass gobos + open
- Rotating Gobo wheel 2: 6 rotating, indexable, replaceable "SLOT&LOCK"
- Dual Graphic Wheel with two animation discs, individual control of rotation of each disc
- Effects: 6-facet circular and 6-facet linear rotating and indexable prisms
- Iris: Motorized, stepless, pulse effects up to 3 Hz
- Frost: variable Light, Medium and Heavy Frosts
- Dimmer: Optimized dual blade system for exceptional smooth dimming
- Shutter: Separate dual blade system, Variable strobe effect up to 10 Hz, full black out
- Setting & Addressing: ROBE Navigation System 2 (RNS2)
- Display: QVGA Robe touch screen with battery backup, gravitation sensor for auto screen positioning, operation memory service log with RTC, stand-alone operation with 3 editable programs (each up to 100 steps), built-in analyser for easy fault finding
- Protocols: USITT DMX-512, RDM, Art-Net, MA Net, MA Net2, sACN
- Wireless CRMX[™] technology from Lumen Radio (on request)
- Protocol modes: 2
- Control channels: 41, 33
- EMS™: Electronic Motion Stabilizer system for Pan & Tilt reducing beam deviation caused by truss movement
- Ethernet port in: RJ45
- Power consumption: 2.000 W at 230 V / 50 Hz
- Data in/out: Locking 3-pin & 5-pin XLR
- Power in: Neutrik powerCON
- Weight: 36 kg (79 lbs)

BMFL™ Blade

The BMFL™ - Bright Multi-Functional Luminaire - the game changer in the world of moving lights, has another trick up it's sleeve - four fast shutter blades with smooth and precise movement in the new BMFL Blade lighting fixture.

Four fast shutter blades with smooth and precise movement in the new BMFL™ Blade lighting fixture. Individually angled and positioned within a frame - which itself can rotate through 90 degrees, providing a sharp or soft, precisely repeatable, frame for the projected image.

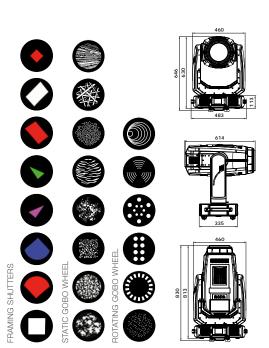
Producing a new series of fast-moving in-air effects through pre-programmed shape and movement sequences of the blades, gobo images can be trimmed or framed in a regular, triangular or trapezoid shape. Each pair of opposing blades can close to a complete blackout. Two gobo wheels - one rotating with six "SLOT&LOCK" gobo positions plus another with 8 static gobos can be combined with the Animation wheel to create numerous dynamic projected effects.

Add all this to the already acclaimed BMFL™ features including: exceptionally smooth linear dimming, imperceptible high definition colour mixing, full width beam, output in excess of 250.000 lx at 5 metres - and the Robe EMS™ (Electronic Motion Stabiliser) technology, enabling the BMFL™ to both move and stop faster and more precisely than any other fixture in its class - all this housed in a compact body profile weighing just 37.9 kgs.

- Light source type: Compact short-arc metal halide lamp
- Approved model: Osram Lok-it! HTI 1700/PS
- Life time: 750hours @ 1.700W / 1.500W / Quiet mode
- CRI 92+, Colour Temperature 6.000K
- 250.000 lx @ 5m, 2.500 lx @ 50m
- 11:1 Zoom optical system
- Beam angle: Zoom range: 5° 55°
- Output Lens diameter: 160 mm
- Dichroic glass reflector for maximising the light efficiency
- Fixture total lumen output: 40.000 lm at 1.700W / 36.500 lm at 1.500W 32.000 lm at Quiet mode
- Colour wheel 1: 6 fixed dichroic colours: deep red, deep blue, orange, green, magenta, congo blue + white
- Colour wheel 2: 6 replaceable "SLOT&LOCK" dichroic colours: pink, lavender, laser green, 9.000K CTB, minus half and minus green + white
- Framing shutters: 4 individually positionable blades plus rotation of the complete frame system +-45°
- Rotating Gobo wheel: 6 rotating, indexable, replaceable "SLOT&LOCK" glass gobos + open
- Static Gobo wheel: 8 static, replaceable "SLOT&LOCK" glass gobos + open
- Aluminium Animation Wheel, used alone or in combination with gobos, rotating in both directions at variable speed
- Effects: 6-facet circular and 6-facet linear rotating and indexable prisms
- Smooth blade movements at variable speed
- Ultrafast blade movements for creating mid-air effects
- Pre-programmed shape and blade sequences
- 90° rotation of the complete framing system
- Iris: Motorized, stepless, pulse effects up to 3 Hz
- Frost: Variable Light, Medium and Heavy Frosts
- Shutter: Separate dual blade system, Variable strobe effect up to 10 Hz, full black out
- Dimmer: Optimized dual blade system for exceptional smooth dimming
- Setting & Addressing: ROBE Navigation System 2 (RNS2)
- Protocols: USITT DMX-512, RDM, Art-Net, MA Net, MA Net2, sACN
- Wireless CRMX[™] technology from Lumen Radio (on request)
- QVGA Robe touch screen with battery backup, gravitation sensor for auto screen positioning, operation memory service log with RTC
- DMX Protocol modes: 2
- Control channels: 49, 42
- EMS™: Electronic Motion Stabiliser system for reducing beam deviation caused by truss movement or vibration (Patent pending)
- Ethernet port in: RJ45
- DMX and RDM data in/out: Locking 3-pin & 5-pin XLR
- Power consumption: 2.000 W at 230 V /50Hz
- Power in: Neutrik powerCON
- Weight: 37.9 kg (83.6 lbs)







Rose









BMFL™ Wash

BMFL™ Wash is the ultimate 1.700W lamp based wash light with a large 200 mm diameter front fresnel lens for high quality traditional wash output ranging from a punchy tight 4.5° to a smooth 55°. Custom interchangeable frost filters with three grades (light, medium and heavy) for an extremely gentle soft touch. CMY + CTO colour mixing filters for the unprecedented BMFL quality of colour transitions and two colour wheels with 6 colours each, one with custom replaceable "SLOT&LOCK" positions. Advanced DMX controllable edge aberration correction for smoother hues and seamless coverage.

The optional XF module expands the features of the BMFL Wash with innovative internal Scrim having a graduated filter, which can be inserted to the light path and allowing rotation of the whole assembly plus/minus 180° to achieve even wash coverage when projecting onto a non-perpendicular surface and internal motorised barndoors for creating different unique shapes and chases which also simulate barndoor effects. The barndoor module consists of four individually controllable blades and is rotatable by 180 degrees.

TECHNICAL SPECIFICATION

- Light source type: Compact short-arc metal halide lamp
- Approved model: OSRAM Lok-it! HTI 1700/PS
- Lifetime: 750 hours @ 1.700W / 1.500W / Quiet mode
- CRI 92+, Colour Temperature 6.000 K
- 10:1 Zoom optical system
- Beam angle: Zoom range 4.5° 55°
- Dichroic glass reflector for maximising the light efficiency
- Fixture total lumen output: 38.000 lm at 1.700W / 32.680 lm at 1.500W
 - 27.630 lm at Quiet mode
- 120.000 lx @ 5m
- Output Lens diameter: 200 mm
- Colour wheel 1: 6 fixed dichroic colours: deep red, deep blue, orange, green, magenta, congo blue + white
- Colour wheel 2: 6 replaceable "SLOT&LOCK" dichroic colours: pink, lavender, laser green, 9000 K CTB, minus half and minus green + white
- Dimmer: Optimized dual blade system for exceptional smooth dimming
- Scrim: Graduated filter position control, +/- 180° module rotation (Patent pending)
- Edge colour correction
- Shutter: Separate dual blade system, Variable strobe effect up to 10 Hz, full black out
- EMS[™]: Electronic Motion Stabiliser system for reducing beam deviation caused by truss movement or vibration (Patent pending)
- Setting & Addressing: ROBE Navigation System 2 (RNS2)
- Display: QVGA Robe touch screen with battery backup, gravitation sensor for auto screen positioning, operation memory service log with RTC, stand-alone operation with 3 editable programs (each up to 100 steps), built-in analyser for easy fault finding
- Protocols: USITT DMX-512, RDM, ArtNet, MA Net, MA Net2, sACN
- Wireless CRMX[™] technology from Lumen Radio (on request)
- DMX Protocol modes: BMFL Wash 2

BMFL Wash XF - 2

Control channels: BMFL Wash - 25, 21

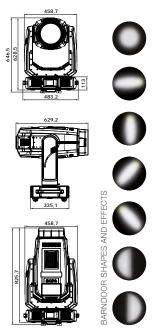
BMFL Wash XF - 34, 30

- Ethernet port in: RJ45
- Power consumption: max. 2.000W at 230 V / 50 Hz
- DMX and RDM data in/out: Locking 3-pin & 5-pin XLR
- Power in: Neutrik powerCON
- Weight: 35 kg (77.2 lbs)
- Optional XF module

Beam Shaper (Internal barndoors): individual position control of 4 "doors",

+/- 90° module rotation (Patent pending)

Scrim module: Graduated filter position control, +/- 180° module rotation (Patent pending)






BMFL™ WashBeam


The strong-arm of the BMFL™ family — the superbly powerful BMFL WashBeam comes with extra bright output and an abundance of great features, e.g newly developed framing shutters, super wide front lens and animation wheel.

The BMFL WashBeam will enhance any show with its large beam produced through wide 180 mm front lens. With custom light source designed for Robe it produces an astounding 300.000 lx at 5 metres! Rotating gobo wheel with carefully selected gobos ensure many combinations of in air animations, but can also produce nice spot-like projections on surfaces. Four fast shutter blades with smooth and precise movement offer individually angled positions within a frame - which itself can rotate through 90 degrees, providing a sharp or soft, precisely repeatable frame for the projected image. Fast movement of the framing system also allows unique in air beam effects. Adding frost filters can enhance the projection by adding smooth touches to the beam's edge.

- Light source type: Compact short-arc metal halide lamp
- Approved model: OSRAM Lok-it! HTI 1700/PS
- Lifetime: 750 hours @ 1.700W / 1.500W / Quiet mode
- CRI 92+, Colour Temperature 6.000 K
- Dichroic glass reflector for maximising the light efficiency
- High efficiency zoom optical system, ratio 9:1
- Beam angle: Zoom range 5° 45°
- Output Lens diameter: 180 mm
- Fixture total lumen output: 41.000 lm at 1.700W / 38.130 lm at 1.500W 33.620 lm at Quiet mode
- 300.000 lx @ 5m, 3.000 lx @ 50m
- Colour wheel 1: 6 fixed dichroic colours: deep red, deep blue, orange, green, magenta, congo blue + white
- Colour wheel 2: 6 replaceable "SLOT&LOCK" dichroic colours: pink, lavender, laser green, 9000 K CTB, minus half and minus green + white
- Framing shutters: 4 individually positionable blades plus rotation of the complete frame
- Rotating Gobo wheel: 6 rotating, indexable, replaceable "SLOT&LOCK" glass gobos +
- Aluminium Animation Wheel: used alone or in combination with gobos, rotating in both directions at variable speed
- Iris: Motorized, stepless, pulse effects up to 3 Hz
- Frost: Variable Light, Medium plus replaceable Heavy (two another frosts included)
- Shutter: Separate dual blade system, Variable strobe effect up to 10 Hz, full black out
- Dimmer: Optimized dual blade system for exceptional smooth dimming
- Setting & Addressing: ROBE Navigation System 2 (RNS2)
- Protocols: USITT DMX-512, RDM, ArtNet, MA Net, MA Net2, sACN
- Wireless CRMXTM technology from Lumen Radio (on request)
- EMS™: Electronic Motion Stabiliser system for reducing beam deviation caused by truss movement or vibration (Patent pending)
- DMX Protocol modes: 2
- Control channels: 48, 41
- QVGA Robe touch screen with battery backup, gravitation sensor for auto screen positioning, operation memory service log with RTC
- Ethernet port in: RJ45
- Power consumption: 2000 W at 230 V / 50HZ
- DMX and RDM data in/out : Locking 3-pin & 5-pin XLR
- Power in: Neutrik powerCON
- Weight: 38.4 kg (84.7 lbs)





















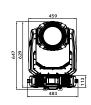




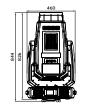
















BMFL[™] FollowSpot

Created specifically for follow-spot operation, this custom modified version of BMFL comes with specific features to provide both motorised movement and manual operation with follow-spot handles. Based on the powerful BMFL WashBeam it blasts beams of extra bright output and has an abundance of great features.

The BMFL FollowSpot takes advantage of its wide 160 mm front lens and a high CRI 1700W lamp. With a custom light source designed for Robe it produces an astounding 250.000 lux at 5 metres and has a wide zoom range of 5° to 55° with precise focusing. Manually or remotely controllable features include smooth color mixing and CTO flags, two color wheels, multiple variable frost filters, focus, zoom and quick pulsing iris. Follow-spot operation can be greatly extended by using LightMaster handles - an optional accessory.

The BMFL FollowSpot is pre-wired for installation of the digital camera on the head and is connected with the new RoboSpot base station for off-stage follow-spot operation...

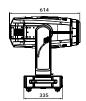
TECHNICAL SPECIFICATION

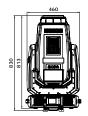
- Light source type: Compact short-arc metal halide lamp
- Approved model: OSRAM Lok-it! HTI 1700/PS
- Lifetime: 750 hours @ 1.700 W / 1.500 W / Quiet mode
- CRI 92+
- Colour temperature: 6.000K
- High efficiency zoom optical system, ratio 11:1
- Zoom range: 5° 45°
- Dichroic glass reflector for maximising the light efficiency
- High efficient component optics
- Fixture total lumen output: 39.770 lm @ 1700 W

36.985 lm @ 1500 W 32.610 lm @ Quiet mode

- Variable CTO: 2.700–6.000 K
- Colour Wheel 1: 6 fixed dichroic colours: deep red, deep blue, orange, green, magenta, congo blue + white
- Colour Wheel 2: 6 replaceable "SLOT&LOCK" dichroic colours: pink, lavender, laser green, 9000 K CTB, minus half and minus green + white
- Iris: Motorized, stepless, pulse effects up to 3 Hz
- Frost: Variable Light, Medium plus repleceable Heavy (two another frosts included)
- Shutter: Separate dual blade system, variable strobe effect up to 10 Hz, full black out
- Dimmer: Optimized dual blade system for exceptional smooth dimming
- Setting & Addressing: ROBE Navigation System 2 (RNS2)
- Display: QVGA Robe touch screen with battery backup, gravitation sensor for auto screen positioning, operation memory service log with RTC, stand-alone operation with 3 editable programs (each up to 100 steps), built-in analyser for easy fault finding
- Protocols: USITT DMX-512, RDM, ArtNet, MA Net, MA Net2, sACN
- Wireless CRMX[™] technology from Lumen Radio (on request)
- DMX Protocol modes: 2
- Control channels: 32, 26
- Pan movement: 540°/ Tilt movement: 270°
- EMS™: Electronic Motion Stabilizer system for Pan & Tilt reducing beam deviation caused by truss movement or vibration (Patent pending)
- Automatic Pan/Tilt position correction
- Power consumption: 2.000 W at 230 V / 50 Hz
- Power in connector: Neutrik powerCON
- DMX and RDM data in/out: Locking 3-pin & 5-pin XLR
- Ethernet port in: RJ45
- Weight: 35 kg (77.2 lbs)
- Rigging: Mounting positions: 0°, 32°, 90°; Universal operating position; Mounting points with 5 pairs of 1/4-turn locking points; 2x Omega adaptors with 1/4 turn quick locks; Safety cable attachment point; Pan and Tilt transport locks
- Accessories: Lamp Osram Lok-it HTI 1700/PS, BMFL FollowSpot Handles 2 pcs in box, Trigger Clamp Doughty, Safety wire 50 kg
- Legal: BMFL™ is a Trademark of Robe lighting s.r.o. BMFL™ FollowSpot is patented by Robe lighting s.r.o. and is protected by one or more pending or issued patents









BMFL™ LightMaster

BMFL LightMaster is an accessory of externally mounted programmable followspot handles with a control panel and two individual faders that allow you to create quality followspot from any of the Robin BMFL fixtures you already have on site.

Available in either sideways or back mounted option, the handles feature two programmable faders (for example for dimmer and iris) and a control panel with touch screen display and four custom programmable jog-wheels and ten assignable buttons for a fully-customizeable user experience.

The programmable buttons, jog-wheels and faders allow the operator to comfortably trigger and control dimmer, iris, focus, zoom, frost, colors or other features of the unit.

While in use by followspot operator, remote desk can still take control of all the internal features of the unit (like dimmer, colors etc.). Internal fixture's settings allow you to fully tailor pan/tilt movement behavior by adjusting tension smoothness and resistance.

Quick mounting in back or side position is assured by using quarter turn lock screws. Control panel connects to the unit via USB connection.



Control Pannel

- QVGA Robe touch screen with battery backup
- 4 control jog-wheels
- 10 preset buttons with a direct access of the pre-programmed features
- Activation & Blackout buttons
- Pan & Tilt freeze buttons
- Manual movement control with position indication on the screen
- User setting of controllable attributes
- Saving and uploading of custom settings
- Compatible with the ROBE BMFL Spot, Blade, WashBeam and FollowSpot models
- Power and data in connector: USB
- Ethernet port in/out: RJ45

Programmable Faders

- 2 faders mounted on the handles
- Direct control of the key features 0–100% (for example dimmer and iris)
- Assignable to any BMFL attributes (focus, zoom, frost etc.)

Handles

- Sideways mounted handles (right or left)
- Back mounted handles
- Mounting option: on the ROBE BMFL Spot, Blade, WashBeam and FollowSpot models

LightMaster side

- Height: 256 mm (10.1")
- Width: 637 mm (25.1")
- Depth: 585 mm (23")
- Weight: LightMaster 4 kg (8.8 lbs)

Tripod 6.5 kg (17.2 lbs)

Adaptor for tripod 3.6 kg (7.9 lbs)

Fixation option: On ROBE BMFL Spot, Blade, WashBeam and FollowSpot

LightMaster rear

- Height: 324 mm (12.8")
- Width: 740 mm (29.1")
- Depth: 718 mm (28.3")
- Weight: LightMaster Rear 10.7 kg (23.6 lbs)

Tripod 6.5 kg (17.2 lbs)

Adaptor for tripod 3.6 kg (7.9 lbs)

- Fixation option: On ROBE BMFL Spot, Blade, WashBeam and FollowSpot
- Legal: BMFL[™] is a Trademark of Robe lighting s.r.o.
 BMFL[™] LightMaster is patented by Robe lighting s.r.o. and is protected by one or more pending or issued patents



LightMaster side



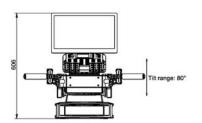
LightMaster rear

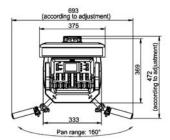


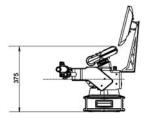












ROBOSpot BaseStation™

Specially created for situations where the followspot operator cannot be placed behind the fixture, the RoboSpot BaseStation allows remote control of any individual Robin BMFL fixture.

The base station features a 15.6 inch HD screen for the operator to observe the performance from a "first person" viewpoint using the dedicated pan/tilt enabled RoboSpot MotionCamera or from the RoboSpot fixture mounted camera.

Full control of the BMFL fixture is given to the operator using the handles and two programmable faders such as dimmer and iris for extra effects. The operator's movements are instantly transferred to the luminaire via DMX with no lag, for perfect motion tracking across the stage.

Extra controls are achieved via the touch screen display and four programmable jogwheels with 10 additional button settings for a truly customisable experience. The remote desk can still control the internal features of the unit such as light intensity and colours.

TECHNICAL SPECIFICATION

- 15.6" monitor
- QVGA Robe touch screen with battery backup
- 4 control jog-wheels
- 10 preset buttons with a direct access of the pre-programmed features
- Activation & Blackout buttons
- Pan & Tilt freeze buttons
- Manual movement control with position indication on the screen
- 2 faders mounted on the handles with direct control of the key features 0-100% (for example dimmer and iris), assignable to any BMFL properties (focus, zoom, frost etc.)
- User setting of controllable attributes
- Saving and uploading of custom settings
- Multiple device control (up to 12 fixtures)
- Compatible with the ROBE BMFL Spot, Blade, WashBeam and FollowSpot models
- Input voltage range: 100-240 V, 50/60 Hz
- Power consumption: max. 25W
- Power in connector: Neutrik powerCON TRUE1
- DMX and RDM data in/out: Locking 3-pin & 5-pin XLR
- Ethernet port in/out: RJ45
- Video input: RJ45
- Height: 597 mm
- Width: 485 mm
- Depth: 485 mm
- Weight: 17.5 kg (38.6 lbs)
- Mounting positions: on tripod (supplied with the product)
- Legal: RoboSpot™ is a Trademark of Robe lighting s.r.o. RoboSpot™ is patented by Robe lighting s.r.o. and is protected by one or more pending or issued patents

Not available in USA

ROBOSpot MotionCamera[™]

RThe RoboSpot MotionCamera is a revolutionary moving head fixture featuring an integrated HD camera remotely controlled via DMX to pan, tilt, zoom and autofocus.

Featuring a full HD camera with high light sensitivity capabilities down to 0.3 Lux illumination levels, the fixture provides a "first person view" for the followspot operator to track the performer across the stage. Video signals are instantly transferred to the RoboSpot BaseStation via a high-speed Ethernet cat5 cable.

- Type: SNZ-6320
- Resolution: 1920 x 1080, 16:9 Full HD (1080p) resolution support
- Zoom: 32x optical zoom, 16x digital zoom
- Streaming: H.264, MPEG dual codec, Multiple streaming
- Vision: Day & Night (ICR), WDR (120dB)
- Minimum illumination: 0.3 Lux
- Setting & Addressing: two-row LCD display & 4 control buttons
- Protocols: USITT DMX-512, RDM
- Wireless CRMXTM technology from Lumen Radio (on request)
- DMX Protocol modes: 1
- Control channels: 8
- Pan movement: 540°
- Tilt movement: 270°
- Movement control: Standard and Speed
- Automatic Pan/Tilt position correction
- Power consumption: 35W at 230V / 50 Hz
- Power in/out connector: Neutrik powerCON TRUE1 in/out
- Camera output: RJ 45
- Weight: 5.7 kg (12.6 lbs)
- Rigging: Mounting horizontally or vertically, 1 x Omega adaptor with 1/4-turn quick locks, Universal operating position, Mounting points with 1 pair of 1/4-turn locking points, Safety cable attachment point
- Included Items: User Manual, Universal Base Adaptor,
- Power cord including powerCON TRUE1 In connector
- Accessories: Wireless DMX external module,
- Doughty Trigger Clamp, Safety wire
- Legal: RoboSpotTM is a Trademark of ROBE lighting s. r. o.



















ROBIN®



MEGAPointe®

MEGA bright with MEGA features and still compact. The MegaPointe from Robe.

OUR NEW REFERENCE POINT!

Our all-new MegaPointe elevates the original all-in-one fixture to a whole new level. Unleash your creativity using the bright sharp parallel beams, excellent gobo projection, precise movement, smooth CMY colour mixing and dimming plus a multitude of beam splitting, wash and shaping effects.

The Robe R&D team worked with Osram to provide a 470W lamp that aligns perfectly with the cutting edge optical system. This design provides a brilliant, crystal clear, razor-edged beam, adjustable from a punchy 1.8 out to a wide 42 degree zoom.

Both static and rotating (glass) gobos produce precision in-air effects or projected images with a sharp, high-contrast, flat field. The newly designed effects engine can produce 12 varying beam and 'fl ower' effects. The beam can also be shaped using innovative shutter emulation, further creating a whole new blend of content & creativity.

- Lamp: Discharge short arc lamp with integrated reflector
- Approved model: Osram Sirius HRI 470W RO
- Lifetime: 1.500 hours @ 470W RO Standard mode, 2.000 hours @ 380W Eco mode
- CCT Light Output 6.200K, CCT Lamp: 7.500K
- Robe's proprietary optical design (Patent pending)
- Zoom optical system: 14:1
- Zoom range: 1.8° 21° beam mode 3° - 42° spot mode
- Output lens diameter: 150 mm
- Fixture total lumen output: 20.375lm
- Spot mode 3°: 715.300 lx @ 5 m Light output: Beam mode 1.8°: 2.215.000 lx @ 5 m Beam mode 1.8°: 138.440 lx @ 20 m Spot mode 3°: 44.710 lx @ 20
- Colour mixing mode: CMY
- Colour Wheel: 13 dichroic filters + white
- Rotating gobo wheel: 9 rotating, indexable and replaceable gobos
- Static gobo wheel: 14 replaceable gobos + open
- Animation wheel: Aluminium animation wheel, used alone or in combination with gobos, rotating in both directions at variable speed
- Innovative Effect Engine consisting of 6 prisms placed on two wheels, producing 12 various Beam and Flower effects (Patent pending)
- Beam shaper emulating framing shutters and creating rectangular beam shapes, rotatable @ indexable (Patent pending)
- Frost: variable 1° (light) and 5° (medium)
- Motorized zoom and focus
- Remote Hot-spot control: adjustable from 5:1 to 2.5:1 in spot mode and from 7:1 to 2,7:1 in beam mode (Patent pending)
- Pre-programmed random strobe & pulse effects
- Setting & Addressing: ROBE Navigation System 2 (RNS2)
- Display: QVGA Robe touch screen with battery backup, gravitation sensor for auto screen positioning, operation memory service log with RTC, stand-alone operation with 3 editable programs (each up to 100 steps), built-in analyser for easy fault finding
- Protocols: USITT DMX-512, RDM, ArtNet, MA Net, MA Net2, sACN
- Wireless CRMXTM technology from Lumen Radio (on request)
- DMX Protocol modes: 2; Control channels: 39, 34
- Pan/Tilt movement: 540°/ 270°
- EMS™: Electronic Motion Stabilizer system for Pan & Tilt reducing beam deviation caused by truss movement or vibration (Patent pending)
- Power consumption: 670 W
- Power in connector: Neutrik powerCON TRUE1
- DMX and RDM data in/out: Locking 3-pin & 5-pin XLR
- Ethernet port in: RJ45
- Weight: 22 kg (48.5 lbs)
- Rigging: Mounting positions: Horizontally or vertically; Universal operating position; Mounting points: 2 pairs of 1/4-turn locking points; 2x Omega adaptors with 1/4-turn quick locks; Pan and Tilt transport locks; Safety cable attachment point
- MegaPointe® is Registered Trademark of ROBE lighting s. r. o. MegaPointe® is patented by ROBE lighting s. r. o. and is protected by one or more pending or issued patents.























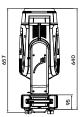










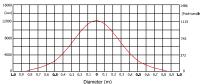







Min. Zoom (Beam application)

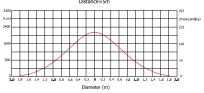
Illuminance distribution




Max. Zoom (Beam application)



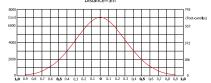
Illuminance distribution




Min. Zoom (Spot application)



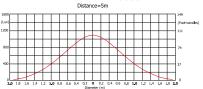
Illuminance distribution



Max. Zoom (Spot application)



Illuminance distribution



Pointe[®]

Here's our Point. It's very bright and super-fast with a sharp parallel beam that cuts through the air and across video with ease.

It can project a static or rotating glass gobo to produce precision in-air and surface images with an even focal plane. Tight or at full 20 degree zoom, the output is crystal clear and brilliant. Add in either rotating, 6 way linear or 8-way circular prisms to create wide reaching effects across any set.

Drop in the frost filter and use any of the 13 rich colours to create a smooth even wash. The Pointe has an output far greater in size, quality and power than seems possible from its small, lightweight body – due to the efficient short arc 280W discharge source and the Robe optical configuration.

This new technology fixture even travels efficiently in a case of 4 and will cover all your needs - Beam, Spot, Wash, FX - there is no Point in using any other fixture. You get the Pointe?

TECHNICAL SPECIFICATION

- Discharge short arc lamp with integrated reflector Osram Sirius HRI 280W
- Light Output:

Beam mode: 82.400 lx @ 20 m distance

Spot mode: 90.000 lx @ 5m distance

- Zoom range: Beam 2,5°-10°; Spot 5°-20°
- Colour wheel with 13 dichroic filters + white
- Rotating gobo wheel with 9 user replaceable "SLOT&LOCK" gobos + open
- Static gobo wheel with 14 gobos + open
- 6-facet linear prism, indexable and rotating in both directions at different speeds
- 8-facet circular prism, indexable and rotating in both directions at different speeds
- Variable frost effect
- Mechanical dimmer/shutter, Strobe effect 1/10 Hz
- Pan and tilt movement in 16/8 bit resolution 540° / 270° with locking mechanism
- Protocol modes: 3
- Control chanels: 24, 16, 30
- Setting & Addressing: ROBE Navigation System 2 (RNS2)
- QVGA Robe touch screen with battery backup gravitation sensor for auto screen positioning operation memory service log with RTC
- Communication protocols USITT DMX-512, Art-Net, MA Net, MA Net2, RDM, sACN
- Electronic auto ranging power supply 100-240 V AC, 50-60 Hz
- Optional wireless version available: CRMX™ technology from Lumen Radio
- Data in/out: Locking 5-pin XLR
- Power in/out: Neutrik powerCON
- Weight only 15 kg (33.07 lbs)





























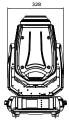


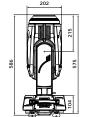












miniPointe®

Our new miniPointe® is a tiny agile air cutter specifically designed to produce sharp beam and aerial effects especially in venues constrained by size.

Striking bright 0° parallel beams with glowing colours and static gobo wheel patterns can be multiplied by innovative dynamic flower effect (DFETM) producing various shapes of flower beams DFE dynamically changing in the air.

Fine-tuned short arc of the Osram Sirius HRI 140W RO lamp and optimized optical system pushes with ease through haze and fog.

Smooth variable frost filter and any one of the 13 rich colours is instantly ready to create a smooth instantly ready to create smooth even wash, extending the feature set of this petite but powerful Beam, Wash and Effect fixture.

TECHNICAL SPECIFICATION

- Lamp: Discharge short arc lamp with integrated reflector
- Approved model: Osram Sirius HRI 140W RO
- Life time: 6.000 hours
- Beam angle: 0.7°/1.2°/1.8° with beam reducer
- Built-in analyser for easy fault finding
- Colour wheel: 13 dichroic filters + white
- Static Gobo wheel: 10 gobos + 3 beam reducers + open, thickness: 0.5 mm, gobo image, diameter: 6.8 mm
- DFETM Dynamic Flower Effect creating spectacular beam effects in the air which can change shape, size and speed of rotation (patent pending)
- Frost effect: Separate, variable
- Beam Shaper: Variable shape, indexable and rotatable
- Dimmer: Smooth dimming
- Dimmer/Shutter: Full range dimming and variable strobe effect
- Setting & Addressing: Two-row LCD display & 4 control buttons
- Protocols: USITT DMX-512, RDM
- Optional wireless external module available:
- CRMX[™] technology from Lumen Radio
- Protocol modes: 3
- Control channels: 22, 15, 27
- 3-editable programs, each up to 40 steps
- Power in/out: Neutrik powerCON
- Power supply: Electronic auto-ranging, input
- Voltage range: 100-240 V, 50/60 Hz
- Weight: 11.8 kg (26 lbs)



































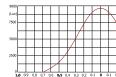
Illuminance distribution

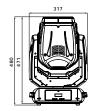




STATIC GOBO WHEEL





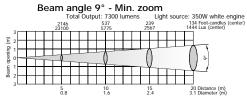




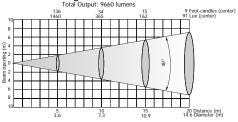








Beam angle 40° - Max. zoom Total Output: 9660 lumens



Powerfully smooth, Robe's VIVA CMY combines brightness of exceptionally clear zerofringing white beam together with continuous color transitions of CMY mixing.

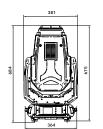
Elegant and lightweight, packed with smart effects that are easy to use. The fixture is very powerful yet consumes little energy.

The 350W white LED light engine gives an extra punchy beam and an incredible 20.000 hours of operation – in fact, no relamping will be needed for the entire life of the fixture!

Smooth color transition and fixed vivid and radiant colours can be applied from CMY mixing system and colour wheel, and rotating or static gobos added for projections or mid-air effects. The smooth zoom can go out to 40 degrees at its widest and be softened it up with variable frost to create a gentle wash-like output or dynamic background projections.

The minimum 9° zoom produces a piercing beam that can be trimmed with ultra-fast stepless iris for really punchy output, and VIVA has extremely fast pan/tilt movement using Robe's proprietary EMS™ (Electronic Motion Stabiliser) technology. That and much more is possible with VIVA – entertaining and contemporary!

- Light source type: 350 W White LED engine
- LED life expectancy: min. 20.000 hours
- Colour Temperature: 6.500 K
- Typical lumen maintenance: 70% @ 20.000 hours
- Robe's proprietary optical design
- High - efficiency zoom optical system, ratio 4,5:1
- Zoom range: 9°-40°
- Output lens diametr: 120 mm
- Even flet field, 2:1 hotspot
- Fixture total lumen output: 9.660 lm
- Light output: 23.100 lx @ 5m
- Colour Wheel: 6 fixed dichroic colours + white
- Virtual Colour Wheel: with 66 preset swatches
- Rotating gobo wheel: 7 rotating, indexable, replaceable "SLOT&LOCK" glass gobos + open
- Static gobo wheel: 9 aluminium gobos + open
- Prism: 3-facet circular rotating prism
- Iris: Motorized, stepless, pulse effects up to 3 Hz
- Frost: Variable, replaceable 20° frost filter; optional 1°, 10° and 30°
- Motorized zoom and focus
- Shutter: Electronic with variable speed strobe (max.20 flashes per second)
- Pre-programmed random strobe & pulse effects
- Setting & Addressing: ROBE Navigation System 2 (RNS2)
- Display: QVGA Robe touch screen with battery backup, gravitation sensor for auto screen positioning, operation memory service log with RTC, stand-alone operation with 3 editable programs (each up to 100 steps), built-in analyser for easy fault finding
- Protocols: USITT DMX-512, RDM, ArtNet, MA Net, MA Net2, sACN
- Wireless CRMX™ technology from Lumen Radio (on request)
- DMX Protocol modes: 2
- Control channels: 32, 26
- Dimmer: 8 or 16 bit (internal 18 bit)
- Pan movement: 540° / Tilt movement: 270°
- EMS™: Electronic Motion Stabilizer system for Pan & Tilt reducing beam deviation caused by truss movement or vibration (Patent pending)
- Power consumption: 400 W at 230 V / 50 Hz
- Power in connector: Neutric powerCON TRUE1
- DMX and RDM data in/out: Locking 3-pin & 5-pin XLR
- Ethernet port in: RJ45
- Weight: 19 kg (41.9 lbs)
- Rigging: Horizontal or vertical mounting position; Universal operating position; Mounting points with 2 pairs of 1/4-turn locking points; 2x Omega adaptors with 1/4-turn quick locks; Pan and Tilt transport locks
- Accessories: Frost 1° (exchange) assembled; Frost 10° (exchange) assembled; Frost 30° (exchange) assembled
- Legal: Viva™ is a Trademark of Robe lighting s.r.o. Viva™ CMY is patented by Robe lighting s.r.o. and is protected by one or more pending or issued patents









Tarrantula[™]

Building on the success of the LEDWash 1200™ and Spiider's advanced technology, Robe is excited to announce the release of their most powerful LED beam/wash/ effects fixture yet. We call it the Tarrantula™.

Designed for concerts, car shows, sporting tournaments, indeed any event in a large venue, the Tarrantula is powered by 36x 30W and 1x 60W high powered emitters providing a stunning 20.000 lumen output. The versatile optical system offers an adjustable beam angle, from a tight 4° spot to a super-wide 50° wash, of the highest quality light. The LEDWash 800 inspired Beam Shaper accessory creates a traditional oval beam that can be indexed to precisely cover the desired stage or performance area

Central to the effects capabilities of this fixture is the exclusive Robe "Flower Effect" adding yet another spectacular visual dimension. Driven by the 60W RGBW multichip, this creates the sharpest spikes of light, rotating in either direction with controlled speed.

Fully saturated and intense colours as well as subtle pastel tones are created with velvety smooth transitions thanks to the integrated internal 18bit LED dimming system.

Dynamic video effects are easily achieved by mapping individual pixels controlled by a DMX desk or media servers via sACN with internal HTP merging, DMX or by Kling-Net protocol.




- Light source type: 1x 60W RGBW and 36 x 30W RGBW LED multichips
- LED life expectancy: min. 20.000 hours
- Typical lumen maintenance: 70% @ 20.000 hours
- Robe's proprietary optical design
- Zoom range: 4° 50°
- Fixture total lumen output: 20.150 lm
- Colour mixing mode RGBW or CMY
- Individual control of each RGBW pixel
- Variable CTO: 2.700K-8.000K
- Virtual Colour Wheel: with 66 preset swatches
- Tungsten lamp effect at whites: 2.700K and 3.200K (red shift and thermal delay)
- Colour rainbow effect with variable speed
- Pre-programmed pixel effects with colour, dimming and strobe chases, waves and pulses at variable speed and direction
- Innovative Flower Effect: rotating in both directions at variable speed (Patent pending)
- Strobe effect: variable speed (max. 20 flashes per second)
- Setting & Addressing: ROBE Navigation System 2 (RNS2)
- Display: QVGA Robe touch screen with battery backup, gravitation sensor for auto screen positioning, operation memory service log with RTC, stand-alone operation with 3 editable programs (each up to 100 steps), built-in analyser for easy fault finding
- Protocols: USITT DMX-512, RDM, Art-Net, MA Net, MA Net2, sACN, Kling-Net
- Wireless CRMX[™] technology from Lumen Radio (on request)
- DMX Protocol modes: 6; Control channels: 27, 47, 145, 182, 158, 195
- R,G,B,W colour mixing: 8 or 16 bit (internal 18 bit)
- Dimmer: 8 or 16 bit (internal 18 bit)
- Pan / Tilt movement: 540° / 220°
- EMS™: Electronic Motion Stabilizer system for Pan & Tilt reducing beam deviation caused by truss movement or vibration (Patent pending)
- Power consumption: max. 1200 W
- Power in connector: Neutric powerCON TRUE1
- DMX and RDM data in/out: Locking 3-pin & 5-pin XLR
- Ethernet port in/out: RJ45
- Weight: 18.0 kg (29.2 lbs)
- Mounting positions: Horizontally or vertically
- Universal operating position
- Rigging: Mounting points: 2 pairs of 1/4-turn locking points; 2x Omega adaptors with 1/4-turn quick locks; Safety cable attachment point; Tilt transport lock.
- Tarrantula is Registered Trademark of Robe lighting s. r. o. Tarrantula is patented by ROBE lighting s. r. o. and is protected by one or more pending or issued patents.






Min. Zoom Flower Effect Off



			_	_				_	
Distance (m)	4	5	8	12	16	20	24	28	
Red	2422/225	1550/144	605/56	270/25	151/14	97/9	67/6	50/5	
Green	5156/479	3300/307	1290/120	573/53	322/30	206/19	143/13	105/10	
Blue	765/71	490/46	191/18	85/8	48/4	31/2.8	21/2	16/1.5	Intensity (center) Lux/Footcandles
White	6875/639	4400/409	1718/160	764/71	430/40	275/26	191/18	140/13	
R+G+B+W	14484/1346	9270/861	3621/336	1609/150	905/84	579/54	402/37	296/28	

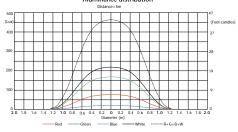
Illuminance distribution



Max. Zoom Flower Effect Off Total Output: 920 lumens

Distance (m)	4	5	8	12	16	20	24	28	
Red	125/12	80/7.4	31/3	14/1.3	8/0.7	5/0.5	4/0.3	2/0.2	
Green	266/25	170/16	66/6.2	30/2.7	17/1.5	10/1	7/0.7	5/0.5	
Blue	40/3.8	26/2.4	10/0.9	5/0.4	3/0.2	2/0.2	1/0.1	0.8/0.1	Intensity (center) Lux/Footcandles
White	344/32	220/20	87/8	38/4	22/2	14/1.3	9/0.9	7/0.7	
R+G+B+W	727/68	465/43	190/17	90/9	45/4.2	29/2.7	20/1.9	15/1.4	l

Illuminance distribution



Spikie[®]

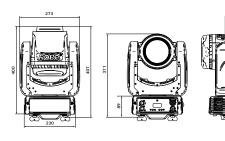
Spikie, a small, super fast LED WashBeam, which utilises a single 60W RGBW light source with a specially designed 110mm wide front lens producing a solid beam. The fixture quickly zooms from a soft wide 28° wash to a tight sharp-edged 4° beam or one of two new stunning air effects.

The new innovative Flower Effect creates sharp multicoloured spikes of light, rotating in both directions at variable speed. Additionally, a unique Beam Effect Engine transforms the output into a dynamic ray of three narrow beams, creating another new visual effect to the show.

Continuous rotation of pan and tilt gives new dynamic elements across the stage.

Spikie is a very compact 7.3 kg fixture, which can be hung in any position. It is supplied complete with one Omega bracket and is available in cardboard, six-way, eight-way and twelve-way cases.

- Light source: 60W RGBW LED
- LED life expectancy: min. 20.000 hrs
- Typical lumen maintenance: 70% @ 20.000 hrs
- Total lumen output: 1.800 lm (min. 13.000 lx@5m)
- Output Lens diameter: 110 mm
- Fixture total lumen output: 910 lm
- Beam angle: Zoom range 4°-28°
- Flower Effect creates sharp multicoloured spikes of light, rotating in both directions at variable speed (Patent pending)
- Colour mixing mode RGBW or CMY
- Variable CTO 2.700–8.000 K
- Virtual colour wheel with 66 preset swatches
- 3-facet circular prism
- Tungsten lamp effect at whites 2.700 K and 3.200 K
- Colour rainbow effects in both directions with variable speed
- Setting & Addressing: two-row LCD display & 4 control buttons, stand-alone operation with 3 editable programs (each up to 25 steps)
- Pre-programmed random strobe & pulse effects
- Setting & Addressing: two-row LCD display & 4 control buttons
- Wireless CRMXTM technology from Lumen Radio (on request)
- Pan/Tilt movement range 360° with continuous rotation control
- Protocol modes: 2
- Control channels: 27, 21
- Dimmer: 8 or 16 bit (internal 18 bit)
- Data in/out: Locking 5-pin XLR
- Power in/out: Neutrik powerCON TRUE1 in/out
- Power supply: Electronic auto-ranging
- Input voltage range: 100-240 V, 50/60 Hz
- Power consumption: Max. 100 W at 230 V / 50 Hz*
- Weight: 7.3 kg (16.1 lbs)
- Rigging: Mounting points with one pair of 1/4-turn locking points; 1x Omega adaptor with 1/4-turn quick locks, safety cable attachement point
- Universal operating position





Spiider[®]

THE NEXT BIG THING FROM ROBE!

Spiider, a superbright next generation of LED WashBeam luminaries, using 18x 30 Watt and 1x 60 Watt LEDs and combining it with a very efficient 12:1 zoom optical system ranging from tight 4° Beam to wide 50° Wash, makes the product the most powerful LED fixture on the market!

Beautiful convergence of hard edge in-air effects, punchy beams and smooth homogenized wash is all encapsulated in the unique Spiider.

Rich colors of 19 powerfull RGBW LEDs can create charming wash light with velvety smooth transitions thanks to internal 18bit LED dimming system.

Dynamic video effects are easily achieved by mapping individual pixels and controlled by DMX desk or media servers via sACN with internal HTP merging, DMX or by Kling-Net protocol.


Unique central piece with Robe exclusive Flower Effect is driven by 60W RGBW LED multichip for new innovative sharp multicoloured spikes of light, rotating in both directions at variable speed, adding another new visual effect to the show.

TECHNICAL SPECIFICATION

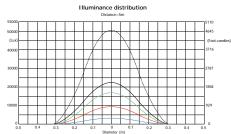
- Light Source Type: 1x 60W RGBW and 18 x 30W RGBW LED multichips
- LED Life Expectancy: min. 20.000 hours
- Typical Lumen Maintenance: 70% @ 20.000 hours
- Zoom range: 4° 50°
- Fixture total lumen output: 11.000 lm
- Light output: 50.100 lx @ 5m
- Colour mixing mode: RGBW or CMY
- Individual control of each RGBW pixel
- Variable CTO 2.700-8.000K
- Virtual Colour Wheel with 66 preset swatches
- Tungsten lamp emulation at whites 2.700 K and 3.200 K (red shift and thermal delay)
- Colour rainbow effect with variable speed
- Pre-programmed pixel effects and patterns with colour, dimming and strobe chases, waves and pulses at variable speed and directions
- Innovative Flower Effect rotating in both directions at variable speed (Patent pending)
- High Resolution Dimmer: 0–100%
- Strobe effect: variable speed (max.20 flashes per second)
- Setting & Addressing: Robe Navigation System 2 (RNS2)
- Display: QVGA Robe touch screen with battery backup, gravitation sensor for auto screen positioning, operation memory service log with RTC, stand-alone operation, 3 editable programs - each up to 100 steps
- Protocols: USITT DMX-512, RDM, Art-Net, MA Net, MA Net2, sACN, Kling-Net
- Wireless CRMXTM technology from Lumen Radio (on request)
- Protocol modes: 10
- Control channels: 49, 27, 33, 90, 27, 46, 91, 110, 103, 122
- R,G,B,W colour mixing (internal 18 bit): 8 or 16 bit
- Dimmer: 8 or 16 bit (internal 18 bit)
- Pan movement: 540°
- Tilt movement: 230°
- Power Consumption: max. 600W
- Power in Connector: Neutrik powerCON TRUE1
- Embeded Ethernet switch 10/100 Mbps: 1 x in/ 1x out
- Weight: 13.3 kg (29.2 lbs)
- Rigging: Mounting points: 2 pairs of ¼ -turn locking points; 2x Omega brackets with ¼-turn quick locks; universal operating position; safety cable attachment point; tilt transport lock
- Legal: Spiider® is a registered Trademark of Robe lighting s.r.o. Spiider® is patented by Robe lighting s.r.o. and is protected by one or more pending or issued patents



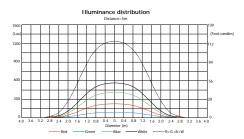




0.4		0.0	1.2		1.0	2.0	-		2.7 Diamete	1
Distance (m)	4	5	8	12	16	20	24	28		
Red	14560/1353	9320/866	3640/338	1618/150	910/85	582/54	405/38	297/28		
Green	25500/2369	16320/1516	6375/592	2833/263	1594/148	1020/95	708/66	520/48		
Blue	4922/457	3150/293	1230/114	547/51	308/29	197/18	137/13	100/9	Intensity (center) Lux/Footcandles	
White	35031/3254	22420/2082	8757/814	3892/362	2190/203	1400/130	967/90	714/44		
R+G+B+W	78280/7273	50100/4654	19570/1818	8698/808	4893/455	3130/291	2175/202	1598/148		
	Distance (m) Red Green Blue White	Distance (m) 4 Red 14560/1353 Green 25500/2369 Blue 4922/457 White 35031/3254	Distance (m) 4 5 Red 14560/1353 9320/866 Green 25500/2369 16320/1516 Blue 4922/457 3150/293 White 35031/3254 22420/2082	Distance (m) 4 5 8 Red 1460/1353 920/866 3640/338 Green 25500/2369 1630/1516 6375/592 Blue 4922/457 3150/293 1230/114 White 35031/3254 2420/2082 8757/814	Distance (m)	Distance (m) 4 5 8 12 16 Red 146401353 92207864 26407338 1618/150 910/85 Green 255002140 13207316 2375592 2832533 1594748 Blue 4927457 3150/203 1220714 547511 29307362 White 2537373 24400708 7377814 3907362 21940/203	Distance (m) 4 5 8 12 16 20 Red 166001331 92001866 3640/238 1618/1750 910/85 582/54 Green 250002249 1820/0716 375/952 2833/328 1594/114 1000/95 Blue 4924/75 155/0798 3200114 541/55 290/798 97/18 White 3601/2354 22000008 187/70144 3694/2362 2900/203 1400/130	Distance (m) 4 5 8 12 16 20 24 Red 14640/1351 9220/986 2640/1381 1618/150 910/95 509/54 465/38 Green 2580/2248 1830/95/192 28329/33 1594/148 100/05 708/66 Blue 492/457 3185/092 28120/14 45/175 180/92 287/98 198/97 140/073 140/0730 160/0730 96/70 White 2837/1258 240/0700 287/8781 389/2/262 210/0703 140/0730 140/0730 160/0730 96/700	Distance (m) 4 5 8 12 16 20 24 28 Red 146607133 9200/864 3640/338 1518/150 910/85 582/54 405/38 297/28 Green 25000/288 150/9718 205/992 2333/285 159/418 100/995 7066 520/88 Bule 482/254 3150/998 220/114 547/85 200/203 197/18 3137/3 300/9 White 2001/155 220/2008 157/5184 389/23/62 239/2003 150/0010 67/90 714/44	Distance (m) 4 5 8 12 16 20 24 28



0	3.6		7.1	10.7		14.2	17.8	2	1.4	24.9 Diame	ter (
ĺ	Distance (m)	4	5	8	12	16	20	24	28		1
1	Red	367/34	235/22	92/9	40/4	23/2	15/1.4	10/0.9	8/0.7		1
	Green	656/61	420/39	164/15	73/7	41/3.8	26/2.4	18/1.7	13/1.2		
	Blue	133/12	85/8	33/3	15/1.4	8/0.8	5/0.5	4/0.3	2.7/0.3	Intensity (center) Lus/Footcandles	
1	White	890/83	570/53	222/21	99/9	56/5	36/3.3	25/2.3	18/1.7]	
1	R+G+B+W	1953/182	1250/116	488/45	217/20	122/11	78/7	54/5	40/3.7	1	



















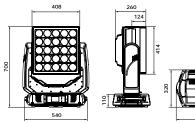




Square™

The ROBE Square offers new exciting possibilities by combining video projection, pixel animations, beam effects and LED wash light all in a continuous rotation movement fixture. LED matrix of 25 powerful RGBW multichips in pixel mappable array can be controlled via traditional RGB channels or via easy to use network driven application. Nine individually controllable effect engines can create beam effects or In-air animations. Five independent zooming layers offer unique possibilities of zoom waves and combination of wash coverage on the edges and beam effect in the center at the same time. Continuous rotation movement of pan and tilt offers creation of video as well as scenographical elements on the scene.

- Light Source Type: 25x 30W RGBW multichips
- Fixture total lumen output: 7.500 lm
- Light Output: 35.000 lx @ 5 m
- LED Life Expectancy: minimum 20.000 hours
- Typical Lumen Maintenance: 70% @ 20.000 hours
- Optical lenses with compensated colour aberration
- Zoom range (5 LED lines On): 4°-38° (46° at 2 LED lines On)
- 5 independent zooming modules, each module consisting of 5 LEDs in linear configuration
- 9 independently controllable Beam Effect Engines, creating dynamic rays of micro-beams in the air (Patent pending)
- Individual control of each RGBW pixel
- Colour Mixing System: RGBW/CMY, variable CTO
- Virtual colour wheel with pre-programmed 237 colours including whites (2.700 K, 3.200 K, 4.200 K, 5.600 K and 8.000 K)
- Tungsten lamp effect at whites 2.700 K and 3.200 K (red shift and thermal delay during dimming)
- Colour rainbow effect with variable speed
- Pan/Tilt movement 360° with continuous rotation control
- Dimmer (internal 18 bit): 8 or 16 bit
- Pre-programmed pixel effects with colour, dimming and strobe chases, waves and pulses at variable speed and directions
- Strobe effect with variable speed (max.20 flashes per second)
- Preprogramed random strobe & pulse effects
- Pan/Tilt movement 360° with continuous rotation control
- Dimmer (internal 18 bit): 8 or 16 bit
- Setting & Addressing: Robe Navigation System 2 (RNS2)
- Protocols: USITT DMX-512, RDM, Art-Net, MA Net, MA Net2, sACN, Kling-Net
- Wireless CRMX[™] technology from Lumen Radio (on request)
- Protocol modes: 3
- Control channels: 24, 43, 118
- 3 editable programs, each up to 100 steps
- Display: QVGA Robe touch screen with battery backup, gravitation sensor for auto screen positioning, operation memory service log with RTC
- Dimmer (internal 18 bit): 8 or 16 bit
- Data in/out: Locking 3-pin & 5-pin XLR
- Ethernet switch 10/100 Mbps: 1 x ln / 1 x Out
- Power Consumption: max. 800W
- Power in: Neutrik powerCON TRUE1
- Movement resolution: 16 bit
- Position correction: Automatic Pan/Tilt
- Weight: 36.5 kg (80.5 lbs)
- Rigging: Mounting points with 2 pairs of 1/4-turn locking points; 2x Omega brackets with 1/4-turn quick locks; universal mounting position





MiniMe®

Bar, club and retail lighting has taken another step into the digital future. The MiniMe is an effects lighting luminaire with the addition of full video output.

This small, neat, fast moving fixture is LED driven with 20.000 hour lifetime light source. Colours, Gobos and beam shapes are all digitally generated by the on-board micromedia server.


Custom artwork, still photographs and video can also be simply uploaded for projection, whilst live video can be streamed through the High Definition Multimedia Interface input.

- Light Engine: RGB LED device
- Light output comparable with 2.500 ANSI lumen projectors
- Rated light source life: 20.000 hours
- Digital gobo wheel with gobos, images and videos
- Virtual colour wheel with pre-programmed colours
- Colour effect wheel with wide range of in-built colour effects (colour transitions and cross-fades, multiple colour images, rainbow effects)
- Effect wheel with wide range of graphic effects (Kaleidoscopic effect, fish eye, iris, zoom, swirl effect, pixelation effect, cross-stitching, posterization, and more...)
- Horizontal/Vertical keystoning
- Upload and projection of custom artwork, still photographs and videos
- Live input via external High Definition Multimedia Interface
- Embedded micro-media server
- Operating system: Linux OS
- Projection resolution: WXGA (1.280x800)
- Display colours: 16.7 million colours
- DMX data in/out: Locking 5-pin XLR
- 2x USB 2.0 connector (series A)
- Art-Net: RJ 45 (Neutrik Ethercon)
- Protocols: USITT DMX-512, RDM, Art-Net,
- Protocol mode: 1
- Control channels: 24
- Ethernet port: Art-Net, ready for ACN
- Optional wireless external module available: CRMXTM technology from Lumen Radio
- Data in/out: Locking 5-pin XLR
- AC power in/out: Neutrik powerCON
- Input voltage range: 100-240 V AC, 50-60 Hz
- Max. Power Consumption 90W @ 230 V
- Weight only: 6 kg (13.23 lbs)
- Mounting points: 1 pair of ¼-turn locking points
- 1x Omega bracket with 1/4-turn quick lock

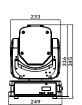



















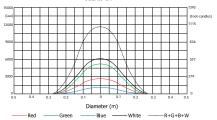






Distance (m)	4	5	8	12	16	20	24	28	
Red	3938/366	2520/234	984/92	438/41	246/23	157/15	109/10	80/8	
Green	5020/466	5020/466	1960/182	872/81	490/46	314/29	218/20	160/15	
Blue	1867/157	1080/100	422/39	187/17	105/10	68/6	47/4	34/3	Intensity (center) Lux/Fodicandles
White	9422/875	6030/560	2355/219	1046/97	588/55	377/35	262/18	192/18	
P+C+P+W	10115/1404	11400/1077	4531/431	2012/207	1122/10E	775/47	E03/47	270/24	

Illuminance distribution



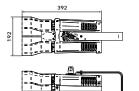
ParFect 150[™] / ParFect 150 FW[™]

An LED source ACL beam at an affordable price and made in Europe, now with zoom included.

ParFect 150 is a static, zoomable version of the successful LEDBeam 100 and retains all the key features including both CMY & RGBW colour control, 18-bit dimming, Tungsten emulation, selectable & variable colour temperatures and the powerful punchy beam ranging from 3.8° to 60°.

The compact and lightweight moulded composite unit includes a combined hanging bracket/floor stand. Accessories such as barn-doors and the gel frame give ParFect 150 the features required for TV and theatre.

- Light source type: 7 x 30 W RGBW multichips
- LED life expectancy: min. 20.000 hours
- Typical lumen maintenance: 70% @ 20.000 hours
- Robe's proprietary optical design
- High efficiency zoom optical system, ratio 12:1
- Zoom range: 3.8°-60°
- Diffusion filter imbedded (ParFect 150™ FW)
- Fixture total lumen output: ParFect 150™: 2.842lm
 ParFect 150™ FW: 2.288lm
- Light output: ParFect 150™: 12.200lx @ 5 m
 ParFect 150™ FW: 8.190lx @ 5 m
- Light output: 11.600lx @ 5m
- Colour mixing mode RGBW or CMY
- Variable CTO: 2.700K 8.000K
- Virtual Colour Wheel: with 66 preset swatches
- Tungsten lamp effect at whites: 2.700K and 3.200K (red shift and thermal delay)
- Pre-programmed random strobe & pulse effects
- High resolution electronic dimming: 0-100%
- Setting & Addressing: two-row LCD display & 4 control buttons, stand-alone operation with 3 editable programs (each up to 25 steps)
- Protocols: USITT DMX-512, RDM
- Wireless CRMX[™] technology from Lumen Radio (on request)
- DMX Protocol modes: 2
- Control channels: 17, 11
- Dimmer: 8 or 16 bit (internal 18 bit)
- Power consumption: Max. 220W
- Power in/out connector: Neutrik powerCON in/out
- DMX and RDM data in/out: Locking 5-pin XLR
- Weight: 5 kg (11 lbs)
- Rigging: Mounting horizontally or vertically via mounting yoke, Universal operating position, Safety cable attachment point
- Accessories: Wireless DMX external module, Gel frame, Barn door module, EggCrate, HALO frame adaptor, Daughty Trigger Clamp, Safety Wire, Single Top Loader Case, Six Pack Top Loader Case, Eight Pack Top Loader Case
- Legal: ParFect 150™ is the Trademark of ROBE lighting s.r.o. ParFect 150™ & ParFect 150™ FW are patented by ROBE lighting s.r.o. and are protected by one or more pending or issued patents.









ParFect 100™

The ParFect, an LED source ACL beam at an affordable price and made in Europe. This unit is a static version of the successful LEDBeam 100 and retains all the key features including both CMY & RGBW colour control, Tungsten emulation, Zone Fx, selectable & variable colour temperatures and the really powerful punchy 7° beam.

The compact and lightweight moulded composite unit is complete with a combined hanging bracket/floor stand.

Wireless DMX, clip-on diffusion filters and detachable barndoors, are available as additional cost options.

- 12 x RGBW LED multichips
- Led Life Expectancy: minimum 60.000 hours
- Typical Lumen Maintenance:
- 70 % @ 60.000 hours
- Beam angle: 7°
- RGBW or CMY colour mixing, CTO
- Virtual colour wheel with 237 colours including whites (2.700 K, 3.200 K, 4.200 K, 5.600 K and 8.000 K)
- Tungsten lamp emulation at whites 2.700 K and 3.200 K
- Three LED zones, individual colour control of each LED zone
- High resolution dimmer 0 –100 %
- Strobe effect with variable speed
- LED zone strobe effects with variable speed
- Programs: 3 user-editable programs each up to 40 steps
- Data in/out: Locking 5-pin XLR
- Protocol modes: 2
- Control modes: 14, 9, 4, 30, 35, 4
- Two-line LCD display & 4 push buttons
- Communication protocols: USITT DMX-512, RDM
- Optional wireless external module available: CRMXTM technology from Lumen Radio
- Electronic auto ranging power supply, 100–240 V AC, 50–60 Hz
- Weight: 4 kg (8.8 lbs)
- Optional accessories: diffusion filters 40°, 20° and 10°, wireless DMX module, barndoor module, accessory frame adaptor and gel frame











Accessory Frame Adaptor



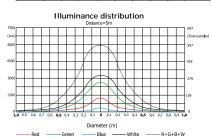


Gel Frame

Barndoor

						e 7°	n ang	ar	Bea			
istance (m)	14 Di	,	12		10			6		4	2	0
								L				l
			-		4			Т				ſ
	1		T٦		Ŧ	1 marsh - 22 8		+				ŀ
			11	10 peak=15°	1,		_	Ŧ				ľ
	1		17		\top			Ŧ				ŀ
			1		+			t				ŀ
ameter (m) -			1,5		1,2	0	1).7	5 0	2 0.	0.7	ő
emeter (m) -	,7 Dia	3.	3.2	3	2.6	1	2	1.6			0.1	0
in	7 Dia	3.										0

	0.5		1.1	1.6	2,1		2.6	3.2	3	.7 Diameter (m)-:
ı	Distance (m)	2	4	5	6	8	10	12	14		
	Red	7125/662	1781/166	1140/106	792/74	445/41	285/27	198/18	145/14		
	Green	15188/1411	3797/353	2430/226	1688/157	949/88	608/56	422/39	310/29	Intensity	
	Blue	2000/186	500/47	320/30	222/21	125/12	80/7	56/5	41/4	(center) Lux/Footcandles	
	White	20125/1870	5031/467	3220/299	2236/208	1258/117	805/75	559/52	411/38	Lucy i containates	
	R+G+B+W	37250/3461	9313/865	5960/554	4139/385	2328/216	1490/138	1035/96	760/71	1	











ParFect SB1™



A powerful single source LED luminaire designed specifically to provide the highest quality of light. Available in different colour temperatures to suit the application – from crisp 6.000 K white for exhibition/display, through 4.000 neutral white for shops to a warm 3.000 K or 2.700 K for stage performance.

High resolution dimming and a native 12° or 23° output, make it universally appealing. Designed and built entirely at our Czech facility in a lightweight composite material finished in either black or white. Supplied complete with gel frame, detachable barndoor set and swivel floor stand/hanging bracket. Very competitively priced and offered with a full complement of additional cost options including beam diffusers.

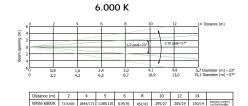
Easy control - to adjust default light output when unit is powered on, the jog dial wheel at the back panel allows quick set and save of desired intensity of light.

TECHNICAL SPECIFICATION

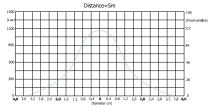
- Light Source Type: 1x 130W COB LED
- LED Life Expectancy: minimum 60.000 hours
- Typical Lumen Maintenance: 70% @ 60.000 hours
- Beam angle: 12°, 23° (optional diffuser 28° included)
- CCT: 2.700, 3.100, 4.000 or 6.000 K
- Setting & Control: Jog Dial & Button
- Dimmer: Manual Dimmer 0-100%
- Power supply: Electronic auto-rangingInput voltage range: 100–240 V, 50/60 Hz
- Input voltage range. 100-240 v, 50/60 Hz
- Power consumption: max 150 W at 230 V/50 Hz
- AC Connection: 3-Core Cable
- Weight: 4.5 kg (9.9 lbs)
- Mounting Points: Mounting horizontally or vertically via mounting yoke (360° tilt range)
- Accessories:

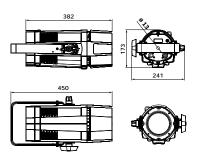
Included: Diffuser 28°, accessory frame adaptor, gel frame, barndoor

Optional: Diffusion filters: 40°, 50°, 62°x46°, 70°x48°



Illuminance distribution





ParFect S1™



A powerful single source LED luminaire designed specifically to provide the highest quality of light. Available in different colour temperatures to suit the application - from crisp 6.000 K white for exhibition/display, through 4.000 neutral white for shops to a warm 3.000 K or 2.700 K for stage performance.

High resolution DMX dimming and a native 12° or 23° output, make it universally appealing. Designed and built entirely at our Czech facility in a lightweight composite material finished in either black or white. Supplied complete with gel frame, detachable barndoor set and swivel floor stand/hanging bracket. Very competitively priced and offered with a full complement of additional cost options including: beam diffusers and plug-in wireless DMX module.

The S1 is coming with full DMX controlling functionality, which enables it to be remotely managed and programmed from DMX lighting desks.

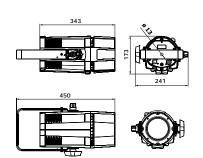
TECHNICAL SPECIFICATION

- Light Source Type: 1x 130W COB LED
- LED Life Expectancy: minimum 60.000 hours
- Typical Lumen Maintenance: 70% @ 60.000 hours
- Beam Angle: 12°, 23° (optional diffuser 28° included)
- CCT: 2.700, 3.000, 4.000 or 6.000 K
- High Resolution Dimmer: 0–100%
- Strobe effect with variable speed (max. 20 flashes per second)
- Preprogramed random strobe & pulse effects
- Setting & Addressing: 2-row LCD display & 4 buttons
- Protocols: USITT DMX 512, RDM
- Wireless CRMXTM technology from Lumen Radio (on request)
- Protocol modes: 3
- Control channels: 1, 2, 3
- Programs: 3 user editable program up to 40 steps
- Data in/out: Locking 5-pin XLR
- Power Consumption: max. 150W
- Power Connector: Neutrik powerCON In/Out
- Weight: 4.5 kg (9.9 lbs)
- Mounting Points: Mounting horizontally or vertically via mounting yoke (360° tilt range)
- Accessories:


Standard:

Diffusion filters 28°, accessory frame adaptor, Barndoor

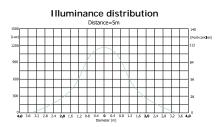
Diffusion filters: 40°, 50, 62°x46°, 70°x48°, ROBE Wireless CRMX Dongle







Distance (m)	2	4	5	6	8	10	12	14	
White 6000 K	7375/685	1844/171	1180/110	819/76	461/43	295/27	205/19	150/14	Intensity (center) Lun/Pootcandles





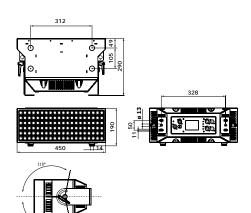
UV Strobe[™] /UV Strobe Lite[™]

Eye - popping UV effects with visible indigo glow combined with bright white strobe-blinder effects is making this product a truly unique on the market.

Ultimately controllable, configurable and arrayable. Super fast bursts of high-powered pulses can be adjusted in frequency, duration and intensity, optically harnessed from the 40x High Power White LED chips and 80x High Power UV LED chips.

UV Strobe is easy to rig individually or in multiples and easy to program using direct segment control or predefined macros. Fitted with the standard Robe RNS touch screen system with DMX, RDM, Art-Net, MA Net and sACN protocols. Optional wireless DMX module.

- Light source type: 80x 385nm UV + 40x 15W White LED chips
- Lifetime: min. 16.000 hours
- Typical lumen maintenance: 70% @ 16.000 hours
- High efficient component optics
- Beam angle: 32° (1/2 beam), UV 38° (1/2 Beam), 60° (1/10 beam)
- 12 individually controllable segments (3 lines nad 4 columns)
- Strobe duration: 13–860 ms
- Strobe rate: 0,3–30 Hz
- Strobe effect: Ramp up, ramp down, ramp up-down, random flash, single flash
- High resolution electronic dimming
- Setting & Addressing: QVGA Robe touch screen with battery backup, gravitation sensor for auto screen positioning, operation memory service log with RTC, stand-alone operation with 3 editable programs (each up to 88 steps), built-in analyser for easy fault finding
- Wireless CRMX[™] technology from Lumen Radio (on request)
- DMX Protocol modes: 4
- Control channels: 8, 20, 3, 4
- Dimmer: 8 or 16 bit
- Power consumption: 660W
- Power in connector: Neutrik powerCON
- DMX and RDM data in/out : Locking 5-pin XLR
- Ethernet port in/out: RJ45
- Weight: 14.3 kg (31.5 lbs)
- IP: 2
- Rigging: Horizontal or vertical mounting positions; Universal operating position; Mounting points with 2 pairs of 1/4-turn locking points; 2x Omega adaptors with 1/4-turn quick locks; UV Strobe Multipoint segment locking for big truss installation; UV Strobe Lite One pair of 1/4 turn locking points, 1x Omega bracket with 1/4 turn quick locks; Removable floor stand
- Accessories: Accesory frame adaptor and gel frame, Gel frame, Barndoor, Floor stand, Stacker, Line cords powerCON In, Single Top Loader Case, Quad Top Loader Case
- Legal: UV Strobe[™]/ UV StrobeLite[™] are Trademarks of Robe lighting s.r.o. UV Strobe[™]/UV StrobeLite[™] are patented by Robe lighting s.r.o. and is protected by one or more pending or issued patents.



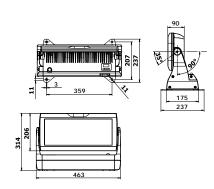
UVStrobe IP™

Breathtaking UV strobe and wash for outdoor exposures, this 180W LED luminaire provides the ideal output of 385nm for all types of entertainment events. UV Strobe IP has a high IP rating of 67 providing the reliability required for the most demanding projects, including fixed installations and temporary events.

UV Strobe IP is easy to rig and program using segment control or predefined macros and produces super-fast bursts of high powered LEDs with adjustable duration and intensity. UV Strobe IP is a great tool for theme parks, theatres and all types of entertainment



- Light source type: 60 x 385nm UV LEDs
- LED life expectancy: min. 16 000 hours
- Typical lumen maintenance: 70% @ 16 000 hours
- High efficient component optics
- Beam angle: 38° (1/2 beam), 60° (1/10 beam)
- 6 individually controllable LED zones
- Strobe duration: 13–860 ms
- Strobe rate: 0.3–30 Hz
- Strobe effect: Ramp up, ramp down, ramp up-down, random flash, single flash
- Individual zone strobe effect with variable speed
- High resolution electronic dimming: 0 100%
- Setting & Addressing: 4-segment LED display & 4 control buttons, stand-alone operation with 1 editable program up to 40 steps)
- Protocols: USITT DMX-512, RDM
- Wireless CRMXTM technology from Lumen Radio (on request)
- DMX Protocol modes: 4
- Control channels: 8, 14, 3, 4
- Dimmer: 8 or 16 bit (internal 18 bit)
- Movement control: manual
- Power consumption: 180W at 230V / 50Hz
- AC connection: power cable with plug
- DMX and RDM data in/out: Locking 5-pin XLR IP 67
- Rugged aluminium housing
- Weight: 14.3 kg (31.5 lbs)
- IP: 67
- Rigging: Universal operating position; Removable surface mount adaptor; C-clamp adaptor
- Included Items: User Manual; Universal Base Adaptor
- Accessories: Top hat, Half top hat, Barndoor module, Anti-glare, Set of Rubber Feet, Single Top Loader Case
- Legal: UV StrobeTM/UV StrobeLiteTM are trademarks of ROBE lighting s.r.o. UV StrobeTM/UV StrobeLiteTM are patented by ROBE lighting s.r.o. and are protected by one or more pending or issued patents.

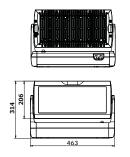


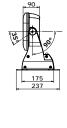


Divine 60 UV™

The Divine 60 UV is a breakthrough in true UV illumination - a 180 Watt all-LED luminaire providing superb UV output levels at 365nm. Precision UV-stable components are housed in an IP67 rated casing with flexible mounting options enabling rapid installation, making it perfectfor themed environments and events of all types. Built-in DMX and RDM control facilitates the accurate setting of light levels, and a wireless control option allows retro fitting into existing installations without needing additional control infrastructure. Perfectly suited for both indoor and outdoor environments, the Divine 60 UV is an ideal choice for theme parks, attractions, leisure facilities and entertainment events requiring a true UV 'black light' effect.

- Light source type: 60 x 365nm UV LEDs
- LED life expectancy: min. 16.000 hours
- Typical lumen maintenance: 70% @ 16.000 hours
- Robe's proprietary optical design
- Beam angle: 38°
- 6 individually controllable LED zones
- Pre-programmed random strobe & pulse effects
- High resolution electronic dimming: 0 100%
- Setting & Addressing: 1-row LCD display
- Protocols: USITT DMX-512, RDM
- Wireless CRMXTM technology from Lumen Radio (on request)
- DMX Protocol modes: 3
- Control channels: 2, 3, 9
- Movement control: manual
- Dimmer: 16 bit
- Power supply: Electronic auto-ranging
- Input voltage range: 100–240 V, 50/60 Hz (CE)
 - 100-277 V. 50/60 Hz (US)
- Power consumption: 180W, 50/60 Hz
- Power in connector: with plug
- DMX and RDM data in/out: Locking 5-pin XLR
- Weight: 14.3 kg (31.5 lbs)
- IP: 67
- Rigging: Horizontally or vertically mounting position; Universal operating position
- Accessories: Top hat, Half top hat; Barndoor module; Gel frame; Anti-glare; Black Glass; Set of Rubber Feet; Single Top Loader Case
- Legal: Divine™ is a Trademark of Robe lighting s.r.o. Divine™ 60 UV is patented by Robe lighting s.r.o. and is protected by one or more pending or issued patents.





Strobe IP™

Powerful strobe and super bright wash for outdoor exposures. The Strobe IP from Robe is the most sophisticated strobe-blinder effects unit on the market.

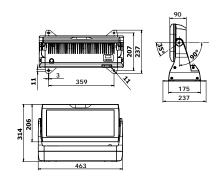
A high IP rating of 67 provides the reliability required for the most demanding projects, including permanent installations or temporary events. Ultimately controllable, super fast bursts of high-powered pulses can be adjusted in frequency, duration and intensity, optically harnessed from the 60x High Power LED chips.

Strobe IP is easy to rig and program using direct segment control or predefined macros. The compact size and weight of the Strobe IP combined with its adaptability make installation a smooth and streamlined process.



- Light source type: 60 x High Power White LED chips
- LED life expectancy: min. 60.000 hours
- Typical lumen maintenance: 70% @ 60.000 hours
- CCT: 6.000K
- High efficient component optics
- Beam angle: 32° (1/2 beam), 60° (1/10 beam)
- 6 individually controllable LED zones
- Strobe duration: 13–860 ms
- Strobe rate: 0,3–30 Hz
- Strobe effect: Ramp up, ramp down, ramp up-down, random flash, single flash
- Individual zone strobe effect with variable speed
- High resolution electronic dimming: 0–100%
- Setting & Addressing: 4-segment LED display & 4 control buttons, stand-alone operation with 1 editable program up to 40 steps)
- Protocols: USITT DMX-512
- \blacksquare Wireless CRMXTM technology from Lumen Radio (on request)
- DMX Protocol modes: 4
- Control channels: 8, 14, 3, 4
- Dimmer: 8 or 16 bit (internal 18 bit)
- Movement control: manual
- Power consumption: 200W at 230V / 50Hz
- AC connection: power cable with plug
- DMX and RDM data in/out : Locking 5-pin XLR IP 67
- Weight: 14.3 kg (31.5 lbs)
- IP: 67
- Rigging: Universal operating position, Removable surface mount adaptor,
 C-clamp adaptor
- Accessories: Top hat, Half top hat, Barndoor module, C-clamp adaptor, Surface mount adaptor
- Legal: Strobe IPTM is a Trademark of Robe lighting s.r.o. Strobe IPTM is patented by Robe lighting s.r.o. and is protected by one or more pending or issued patents.









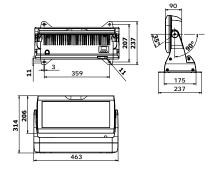


Powerful strobe in color for outdoor exposures. Add color into your outdoor blinding strobing sequences with the ColorStrobe IP to achieve dyed effects, white flashing with colorful backgrounds or continuous bright light output with colored animations.

Ultimately controllable, super fast bursts of high-powered pulses can be adjusted in frequency, duration and intensity, optically harnessed from the 60x High Power RGBW LED chips.

ColorStobe IP is easy to rig and program, using direct segment control or predefined macros. A high IP rating of 67 provides the reliability required for the most demanding projects, including permanent installations or temporary events. The compact size and of the ColorStrobe IP combined with its adaptability make installation a smooth and streamlined process.

- Light source type: 60x 15W RGBW LED multichips
- LED life expectancy: min. 40.000 hours
- Typical lumen maintenance: 70% @ 40.000 hours
- High efficient component optics
- Beam angle: 35° (at 1/2 beam), 63° (at 1/10 beam)
- Colour mixing mode RGBW or CMY
- 6 individually controllable LED zones
- Variable CTO: 2.700 –6.000 K
- Virtual Colour Wheel
- Tungsten lamp effect at whites: 2.700 K and 3.200 K (red shift and thermal delay)
- Strobe duration: 13-860 ms
- Strobe rate: 0,3-30 Hz
- Strobe effect: Ramp up, ramp down, ramp up-down, random flash, single flash
- Individual zone strobe effect with variable speed
- High resolution electronic dimming: 0–100%
- Setting & Addressing: 4-segment LED display & 4 control buttons, stand-alone operation with 1 editable program up to 40 steps)
- Protocols: USITT DMX-512, RDM
- Wireless CRMXTM technology from Lumen Radio (on request)
- DMX Protocol modes: 5
- Control channels: 9, 14, 18, 21, 42
- RGBW or CMY: 8 or 16 bit (internal 18 bit)
- Dimmer: 8 or 16 bit (internal 18 bit)
- Movement control: manual
- Power consumption: 440W at 230V / 50Hz
- AC connection: power cable with plug
- DMX and RDM data in/out: Locking 5-pin XLR IP 67
- Weight: 14.3 kg (31.5 lbs)
- IP: 6
- Rigging: Universal operating position; Removable surface mount adaptor;
 C-clamp adaptor
- Accessories: Top hat, Half top hat, Barndoor module, C-clamp adaptor, Surface mount adaptor
- Legal: ColorStrobe IP™ is a Trademark of Robe lighting s.r.o. ColorStrobe IP™ is patented by Robe lighting s.r.o. and is protected by one or more pending or issued patents.



Strobe[™]/ Strobe Lite[™]

Power is everything!

The Strobe from Robe could not be anything but THE brightest, best value, most sophisticated strobe-blinder effects unit on the market. While the Strobe is controllable, configurable and arrayable into stacks of multiple units, the Strobe Lite is a single hanging fixture with reduced weight.

Super fast bursts of high powered pulses can be adjusted in frequency, duration and intensity, optically harnessed from the 120x High Power White LED chips. Easy to rig individually or in multiples and easy to program, using direct segment control or the pre-defined macros.

The Strobe has a splash proof housing and can be temporarily exposed to the rain when is used as a flood light or installed on the front truss.

TECHNICAL SPECIFICATION

- Light Source Type: 120x 7W White LED chips
- CCT: 6.000K
- LED Life Expectancy: minimum 60.000 hours
- Typical Lumen Maintenance: 70% @ 60.000 hours
- Beam angle: 32°(at 1/2 beam), 63° (at 1/10 beam)
- Individual control of 12 segments (3 lines and 4 column)
- Strobe duration: 13–860 ms
- Strobe rate: 0,3-30 Hz
- Blinder effect: Continuous full power operation with high resolution dimmer
- High Resolution Dimmer: 0_100 %
- Strobe effects: ramp up, ramp down, ramp up-down, random flash, single flash, microphone driven strobe effect
- Setting & Addressing: Robe Navigation System 2 (RNS2)
- Protocols: USITT DMX-512, RDM, Art-Net, MA Net, MA Net2, sACN
- Wireless CRMXTM technology from Lumen Radio (on request)
- Protocol modes: 4
- Control channels: 8, 20, 3, 4
- Programs: 3 editable programs up to 88 steps
- Display: QVGA Robe touch screen with battery backup, gravitation sensor for auto screen positioning, operation memory service log with RTC
- Ethernet Port: Art-Net protocol, ready for ACN
- Data in/out: Locking 5-pin XLR
- Manual tilt adjustment
- Power Consumption: 660W
- Power in: Neutric powerCON TRUE1
- Weight: Strobe 14.3 kg (31.5 lbs)
 - Strobe Lite 11.4 kg (25.1 lbs)
- Rigging: Strobe Mounting Points: one pairs of ¼-turn locking points Multipoint segment locking for big truss instalations Omega Brackets: 1x Omega bracket with ¼-turn quick

locks

Strobe Lite - Mounting Points: one pair of 1/4-turn locking points Omega Brackets: 1x Omega bracket with 1/4-turn

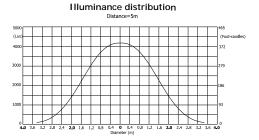
 Optional accessories: Strobe - Floor stands, Bandoor, Frame Adaptor, Gel Frame, Stacker

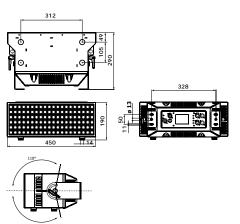
> Strobe Lite - Floor stands, Bandoor, Frame Adaptor Gel Frame






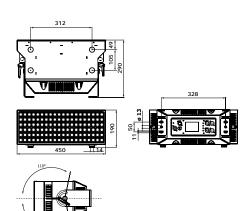
Without diffuser 8 12 16 20 24 28 Distance (m) 1/10 peak-60* 1/1/2 peak-32* 9 0 2,3 4.6 6.9 9.2 11.5 13.8 16.1 Diameter (m) - 32* 0 4.6 9.2 13.9 18.5 23.1 27.7 32.3 Diameter (m) - 60*











ColorStrobe[™] /ColorStrobe Lite[™]

Power is everything, now in color!

Add colour into your blinding strobing sequences with the ColorStrobe to achieve dyed effects, white flashing with colorful backgrounds or continuous bright light output with colored animations. While the ColorStrobe is controllable, configurable and arrayable into stacks of multiple units, the ColorStrobe Lite is a single hanging fixture with reduced weight.

Super fast bursts of high powered pulses can be adjusted in frequency, duration and intensity, optically harnessed from the 120x High Power RGBW multichips.

Easy to rig individually or in multiples and easy to program, using direct segment control or the pre-defined macros.

The ColorStrobe has a splash proof housing and can be temporarily exposed to the rain when is installed on the front truss or used as a foot light or wall washer.

TECHNICAL SPECIFICATION

- Light Source Type: 120x 15W RGBW multichips
- LED Life Expectancy: Minimum 40.000 hours
- Typical Lumen Maintenance: 70% @ 40.000 hours
- Beam angle: 35° (at 1/2 beam), 63° (at 1/10 beam)
- Individual control: 12 segments (3 lines and 4 columns)
- Strobe duration: 13–860 ms
- Strobe rate: 0,3-30 Hz
- Colour Mixing System: RGBW or CMY colour mixing, CTO
- Virtual Colour Wheel: with 237 colours including whites (2.700 K, 3.200 K, 4.200 K, 5.600 K and 8.000 K)
- Tungsten Lamp Effects at Whites: 2.700 K and 3.200 K
- Colour changer effect: Continuous full power RGBW operation with high resolution dimmer
- Dimmer (Internal 18 bit): 8 or 16 bit
- Strobe effects: Ramp up, ramp down, ramp up-down, random flash, single flash, microphone driven strobe effect
- Setting & Addressing: Robe Navigation System 2 (RNS2)
- Protocols: USITT DMX-512, RDM, Art-Net, MA Net, MA Net2, sACN
- Wireless CRMXTM technology from Lumen Radio (on request)
- Protocol modes: 5
- Control channels: 9, 14, 18, 28, 84
- Programs: 3 editable programs up to 88 steps
- Display: QVGA Robe touch screen with battery backup, gravitation sensor for auto screen positioning, operation memory service log with RTC Ethernet Port: Art-Net protocol, ready for ACN
- Manual tilt adjustment
- Power Consumption: 1.300W
- Power Connector: Neutrik powerCON TRUE1
- Weight: ColorStrobe 16.8 kg (37 lbs)
 Colorstrobe Lite 13.4 kg (29.5 lbs)
- Rigging: ColorStrobe Mounting Points: one pairs of ¼-turn locking points Multipoint segment locking for big truss instalations Omega Brackets: 1x Omega bracket with ¼-turn quick locks

ColorStrobe Lite - Mounting Points: one pair of 1/4-turn locking points Omega Brackets: 1x Omega bracket with 1/4-turn

Optional accessories: ColorStrobe - Floor stands, Bandoor, Frame Adaptor, Gel Frame, Stacker

> ColorStrobe Lite - Floor stands, Bandoor, Frame Adaptor Gel Frame

CycBar 12[™]



Robin CycBar 12 is a lightweight static 1.000 mm linear strip for indoor use, which utilises 12 equally spaced superbright RGBW multichip LEDs.

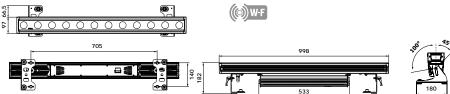
The unit features smooth 18 bit colour mixing and linear dimming without RGB 'breakup' or grey shadows.

The fixed 7.5° beam angle can be reconfigured by the use of optional 35°x70° diffusers, which are included as a standard.

The on-board driver software provides the user with advanced pixel control, a virtual colour wheel of pre-programmed colours, a set of true whites with CTO Tungsten lamp emulation and more.

The highly readable screen displays a menu with practical personality settings, DMX and RDM protocols.

- Light Source: 12x 10W RGBW LED multichips
- Led Life Expectancy: minimum 60.000 hours
- Typical Lumen Maintenance: 70% @ 60.000 hours
- Beam angle: 7.5° (without diffusor), diffusor 35°x70° included as standard
- Optional diffusers: 32°, 50°, 10°x30°, 30°x10°
- RGBW or CMY colour mixing
- Individual control of each RGBW pixel
- CTO filter
- Virtual colour wheel with pre-programmed 237 colours including whites (2.700 K, 3.200 K, 4.200 K, 5.600 K and 8.000 K)
- Tungsten lamp effect at whites 2.700 K and 3.200 K (red shift and thermal delay during dimming)
- Colour rainbow effect with variable speed
- Pre-programmed pixel effects with colour, dimming and strobe chases, waves and pulses at variable speed and directions
- High resolution dimmer 0-100%
- Strobe effect with variable speed (max.20 fl ashes per second)
- Mechanical Tilt Movement Range: 145°
- Protocol modes: 4, including SunStrip emulation mode (halogen strip)
- Control channels: 16, 11, 52, 64
- Setting & Addressing: two-row LCD display & 4 control buttons
- Protocols: USITT DMX-512, RDM
- Wireless CRMX[™] technology from Lumen Radio (on request)
- 3-editable programs, each up to 40 steps
- Data in/out: Locking 5-pin XLR
- Power in/out: Neutrik powerCON TRUE1 In/out
- Power consumption: 180W at 230 V / 50 Hz
- Weight: 12.3 kg (27.12 lbs)
- Rigging: 2 mounting brackets; 1 x safety attachment point



CycBar 15[™]



Robin CycBar 15 is a lightweight static 1000 mm linear strip which uses 15 equally spaced superbright RGBW multichip LEDs for enhanced 18 bit smooth colour mixing and linear dimming without RGB 'breakup' or grey shadows. Fixed but redefinable beam angle lenses of 7.4° , 21.2° and 34.6° are available allows use of optional diffusers.

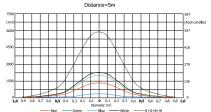
Advanced pixel control based driver software provides special features like the virtual colour wheel with pre-programmed colours and a set of true whites with CTO Tungsten lamp emulation and more.

A practical and highly readable small display provides a menu with personality settings plus DMX and RDM protocols.


3 0 2 4 6 8 10 12 14 Distance (m) 2 1 1/2 posk=7.5° + 1/10 posk=15* 3 0 0.3 0.5 0.8 1.0 1.3 1.6 1.8 Diameter (m) - 7.5° 0 0.3 0.5 0.8 1.0 1.3 1.6 2.1 2.6 3.2 3.7 Diameter (m) - 15° Red Risky State (m) 2 4 5 6 8 10 0 12 1.4 1.8 Diameter (m) - 15° Red Risky State (m) 2 4 5 6 8 10 0 12 1.4 1.8 Diameter (m) - 15° Red Risky State (m) 2 1 4 5 8 10 12 1.4 1.8 Diameter (m) - 15° Red Risky State (m) 2 1 4 5 8 10 12 1.4 1.8 Diameter (m) - 15° Red Risky State (m) 2 1 4 5 8 10 12 1.4 1.8 Diameter (m) - 15° Red Risky State (m) 2 1 4 5 8 10 12 1.4 1.8 Diameter (m) - 15° Red Risky State (m) 2 1 4 5 8 10 12 1.4 1.8 Diameter (m) - 15° Red Risky State (m) 2 1 4 5 8 10 12 1.4 1.8 Diameter (m) - 15° Red Risky State (m) 2 1 4 5 8 10 12 1.4 1.8 Diameter (m) - 15° Red Risky State (m) 2 1 4 5 8 10 12 1.4 1.8 Diameter (m) - 15° Red Risky State (m) 2 1 4 5 8 10 12 1.4 1.8 Diameter (m) - 15° Red Risky State (m) 2 1 1.5 11 1.8 Diameter (m) - 15° Red Risky State (m) 2 1 1.5 11 1.8 Diameter (m) - 15° Red Risky State (m) 2 1 1.5 11 1.8 Diameter (m) - 15° Red Risky State (m) 2 1 1.5 11 1.8 Diameter (m) - 15° Red Risky State (m) 2 1 1.5 11 1.8 Diameter (m) - 15° Risky State (m) 2 1 1.5 11 1.8 Diameter (m) - 15° Risky State (m) 2 1 1.8 Diameter (m) - 15° Risky State (m) 2 1.4 Diameter (m) - 15° Risky State (m) 2 1.4 Diameter (m) - 15° Risky State (m) 2 1.4 Diameter (m) - 15° Risky State (m) 2 1.4 Diameter (m) - 15° Risky State (m) 2 1.4 Diameter (m) - 15° Risky State (m) 2 1.4 Diameter (m) - 15° Risky State (m) 2 1.4 Diameter (m) - 15° Risky State (m) 2 1.4 Diameter (m) - 15° Risky State (m) 2 1.4 Diameter (m) - 15° Risky State (m) 2 1.4 Diameter (m) - 15° Risky State (m) 2 1.4 Diameter (m) - 15° Risky State (m) 2 1.4 Diameter (m) - 15° Risky State (m) 2 1.4 Diameter (m) - 15° Risky State (m) 2 1.4 Diameter (m) - 15° Risky State (m) 2 1.4 Diameter (m) - 15° Risky State (m) 2 1.4 Diameter (m) - 15° Risky State (m) 2 1.4 Diameter (m) - 15° Risky State (m) 2 1.4 Diameter (m) - 15° Risky State (m) 2 1.4 Diameter

Illuminance distribution

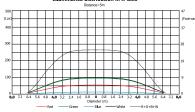
Without diffuser




Diffuser 35°x70°WallWasher



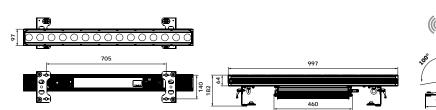
Illuminance distribution in X-axis



Illuminance distribution in Y-axis



- Light Source: 15x 10W RGBW LED multichips
- Led Life Expectancy: minimum 60.000 hours
- Typical Lumen Maintenance: 70% @ 60.000 hours
- Beam angle: 7.5° (without diffusor), diffusor 35°x70° included as standard
- Optional diffusers: 32°, 50°, 10°x30°, 30°x10°, 70°x35°
- RGBW or CMY colour mixing
- Individual control of each RGBW pixel
- CTO filter
- Virtual colour wheel with pre-programmed 237 colours including whites (2.700 K, 3.200 K, 4.200 K, 5.600 K and 8.000 K)
- Tungsten lamp effect at whites 2.700 K and 3.200 K (red shift and thermal delay during dimming)
- Colour rainbow effect with variable speed
- Pre-programmed pixel effects with colour, dimming and strobe chases, waves and pulses at variable speed and directions
- High resolution dimmer 0–100%
- Strobe effect with variable speed (max.20 flashes per second)
- Mechanical Tilt Movement Range: 145°
- IP 6
- Protocol modes: 4, including SunStrip emulation mode (halogen strip)
- Control channels: 16, 11, 61, 76
- Setting & Addressing: two-row LCD display & 4 control buttons
- Protocols: USITT DMX-512, RDM
- Wireless CRMX[™] technology from Lumen Radio (on request)
- 3-editable programs, each up to 40 steps
- Data in/out: Locking 5-pin XLR
- Power in/out: Neutrik powerCON
- Power consumption: 170W at 230 V / 50 Hz
- Weight: 11.2 kg (24.7 lbs)
- Rigging: 2 mounting brackets; 1 x safety attachment point

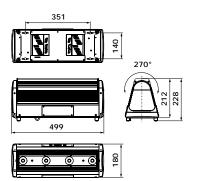


CycFX 4[™]

ROBIN® CycFX 4 continues the success story of CycFX 8. This time, the very wide zoom and fast tilt movement come on a 500 mm long strip. Four individually controlled 15 W RGBW multichip LEDs in compact size and lightweight aluminum housing with 270 degree motorized tilt can be very precisely positioned, indexed or programmed to produce rapid sweeping movements of 8° beam, smoothened into wide 63° wash coverage or utilize [sun strip] tungsten effects.


Pixel control possibilities allow pixel mapping while internal pre-programmed color macros make this fixture quick and easy to program even on a more traditional lighting desks. Tungsten lamp emulation and fade effects at 2.700 K and 3.200 K are included. Wireless technology CRMX is available as an option.

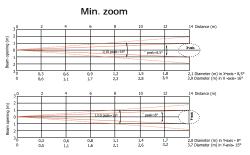
- 4x 15W RGBW LED multichips
- LED Life Expectancy: minimum 60.000 hours
- Typical Lumen Maintenance: 70% @ 60.000 hours
- Linear motorized zoom: 8.5° 63°
- Colour Mixing System: RGBW, CTO
- Individual control of each RGBW pixel
- Virtual Colour Wheel: with pre-programmed 237 colours including whites (2.700 K, 3.200 K, 4.200 K, 5.600 K and 8.000 K)
- Tungsten Lamp Effects at Whites: 2.700 K and 3.200 K (red shift and thermal delay during dimming)
- High Resolution Dimmer: 0–100%
- Strobe effect with variable speed (max.20 flashes per second)
- Preprogramed random strobe & pulse effects
- Power Connector: Neutrik powerCON
- Tilt movement range: 270°
- Setting & Addressing: two-row LCD display & 4 control buttons
- Protocols: USITT DMX-512, RDM
- Wireless: optional CRMX[™] technology from Lumen Radio available
- Protocol modes: 4
- Control channels: 14, 21, 33, 37
- One editable program up to 42 steps
- Data in/out: Locking 3-pin & 5-pin XLR
- Mounting Points: 2 pairs of 1-turn locking points +2x Omega bracket with 1-turn quick locks
- Weight: 6.8 kg (15 lbs)



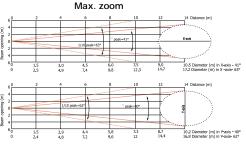








Distance (m)	2	4	5	6	8	10	12	14	
Red	2000/186	500/47	320/30	222/21	125/12	80/7	56/5	41/4	
Green	3938/366	984/92	630/59	438/41	246/23	158/15	109/10	80/8	
Blue	531/49	133/12	85/8	59/6	33/3	21/2	15/1.4	11/1	Intensity (center) Lux/Footcandles
White	4969/462	1242/115	795/74	552/51	310/29	199/19	138/13	101/9	
R+G+B+W	11125/1034	2781/258	1780/165	1236/115	695/65	445/41	309/29	227/21	



Distance (m)	2	4	5	6	8	10	12	14	
Red	94/9	23/2.2	15/1.4	10/1.0	6/0.5	4/0.3	3/0.2	2/0.2	
Green	163/15	41/4	26/2.4	18/1.7	10/0.9	7/0.6	5/0.4	3/0,3	
Blue	25/2.3	6/0.6	4/0.4	2.8/0.3	1.6/0.1	1/0.1	0.7/0.1	0.5/0.1	Intensity (center) Lux/Footcandles
White	225/21	56/5	36/3.3	25/2.3	14/1.3	9/0.8	6,3/0,6	4.6/0.4	
R+G+B+W	469/44	117/11	75/7	52/5	29/2.7	19/1.7	13/1-2	10/0.9	



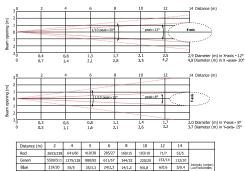


All the amazing features and performance of the award winning Robe LEDWash luminaires in a 1000 mm moving linear strip. 8 individually controlled 15W RGBW LED modules equally spaced along the strip with fully adjustable zoom from 12–67 degrees. The strip itself has a very fast 270 degree tilt movement which can be precision indexed or programmed to produce rapid sweeping movements.

Pre-programmed colour macros and pixel control makes this fixture quick and easy to program. Tungsten lamp emulation and fade effects at 2.700 K and 3.200 K are included. Wireless technology CRMX is available as an option.


TECHNICAL SPECIFICATION

- 8x 15W RGBW LED multichips
- LED Life Expectancy: minimum 60.000 hours
- Typical Lumen Maintenance: 70% @ 60.000 hours
- Linear motorized zoom: 12°-67°
- RGBW or CMY colour mixing, CTO
- Individual control of each RGBW pixel
- Virtual colour wheel with 237 colours including whites (2.700 K, 3.200 K, 4.200 K, 5.600 K and 8.000 K)
- Tungsten lamp effect at whites 2.700 K and 3.200 K (red shift and thermal delay during dimming)
- Colour rainbow effect with variable speed
- Pre-programmed pixel effects with colour, dimming and strobe chases, waves and pulses at variable speed and directions
- High resolution dimmer 0–100%
- Strobe effect with variable speed (max.20 flashes per second)
- Tilt movement range: 270°
- Protocol modes: 6
- Control channels: 14, 21, 45, 53, 22, 53, 61
- One editable program up to 42 steps
- Data in/out: Locking 3-pin & 5-pin XLR
- Power in/out: Neutrik powerCON
- Setting & Addressing via two-row LCD display & 4 control buttons
- Communication protocols: USITT DMX-512, RDM
- Optional wireless version available: CRMX[™] technology from Lumen Radio
- Electronic auto ranging power supply, 100–240 V AC, 50-60 Hz
- Rigging: 6 pairs of 1/4-turn locking points +2x Diagonal omega bracket with 1/4-turn quick locks
- Weight: 12 kg (26.5 lbs)



Min. zoom

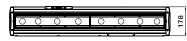
	Red	2653/238	641/60	410/38	285/27	160/15	103/10	71/7	52/5		
ſ	Green	5500/511	1375/128	890/82	611/57	344/32	220/20	153/14	112/10		
[Blue	219/20	55/5	35/3.3	24/2,3	14/1.3	9/0,8	6/0.6	5/0.4	Intensity (center) Lux/Footcandles	
ſ	White	6944/645	1736/161	1111/103	772/72	434/40	278/26	193/18	142/103		
[R+G+B+W	14344/1333	3586/333	2295/213	1594/148	897/83	574/53	398/37	293/27		
			ſ	Мах.	zoc	m					
٠.0	. 2		4	6	8		10	12		14 Distance (m)	



Distance (m)	2	4	5	6	8	10	12	14	
Red	138/13	34/3	22/2	15/1.4	9/0.8	6/0.5	4/0.4	3/0.3	
Green	331/31	83/8	53/5	37/3	21/2	13/1.2	9/0.9	7/0.6	
Blue	19/2	5/0.4	3/0.3	2/0.2	1/0.1	0.8/0.1	0.6/0.08	0.4/0.06	Intensity (center) Lux/Footcandles
White	394/37	98/9	63/6	44/4	25/2.3	16/1.5	11/1	8/0.7	
R+G+B+W	825/76	206/19	132/12	92/9	52/5	33/3	23/2	17/1.6	











1200 LEDWash™

The super-slim ROBIN® 1200 LEDWash features 61 RGBW multichip LEDs with colour output ranging from gentle pastels to the richest saturation. Arranged in 4 concentric rings these LEDs offer unique possibilities for creating stunning colour and pattern audience blinding and eye candy effects as well as for providing comprehensive and perfectly even wash coverage.


This system sets the LEDWash 1200 ahead of any other LED wash light products, making it a truly 'multi-purpose' unit, also equippen with extremely versatile 8 - 63 degree motorized zoom, powerful fast strobing and pre-programmed strobe and pulse effects at all zones (rings) or individually controllable per each zone.

TECHNICAL SPECIFICATION

- 61x RGBW LED multichips
- Led Life Expectancy: minimum 60.000 hours
- Typical Lumen Maintenance: 70% @ 60.000 hours
- Linear motorized zoom: 8°-63°
- RGBW/CMY, 8-bit or 16-bit colour mixing
- Virtual colour wheel with 237 colours including whites (2.700 K, 3.200 K, 4.200 K, 5.600 K and 8.000 K)
- 4 LED rings, individual colour control of each LED ring
- Tungsten lamp effect at whites 2.700 K and 3.200 K
- High resolution dimmer 0–100%
- Strobe effect with variable speed
- LED zone strobe effects with variable speed
- Protocol modes: 6
- Control channels: 45, 21, 15, 10, 45, 37
- 3-editable programs, each up to 100 steps
- Ethernet port: Art-Net protocol, ready for ACN
- Data in/out: Locking 3-pin & 5-pin XLR
- RNS2 Robe Navigation System with LCD touchscreen and battery backup, gravitation sensor for auto screen positioning and operation memory service log with RTC
- Communication protocols: USITT DMX-512, Art-Net, MA Net, MA Net2, RDM
- Wireless CRMX™ technology from Lumen Radio included as standard accessory
- Input voltage: 100-250 V AC, 50/60 Hz
- Power consumption: Typical consumption: 550W (2 LED colors @ all rings) Max. consumption: 650W (4 LED colors @ all rings)
- Pan and Tilt movement range: 450°/300°; 16 bit resolution
- Mounting points: 2 pairs of 1/4-turn locking points

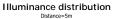


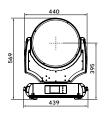


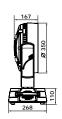


Illuminance distribution

Max. zoom

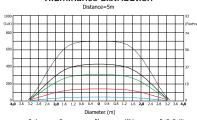

























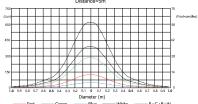


Beam shaper @ min_zoom

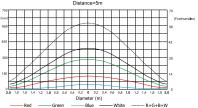


Distance (m)	2	4	6	8	10	12	14	
Red	844/78	210/20	94/9	53/5	34/3	23/2	17/1.6	
Green	1813/168	453/42	201/19	113/11	73/6,7	50/4.7	37/3.4	
Blue	250/23	63/6	28/2,6	16/1.5	10/0.9	7/0.6	5/0.5	Intervity (center) LumPostcaretos
White	2375/221	594/55	264/25	148/14	95/9	66/6	49/4.5	
R+G+B+W	3875/260	969/90	430(40	242/23	155/14	108/10	79/7	l

■uminance distribution X-axis



Illuminance distribution Y- axis



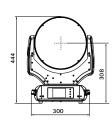
800 LEDWash™

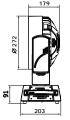
The enhanced ROBIN 800 LED Wash brings Robe's patented system for seamless, even and smooth zoom and output of RGBW multichip LED technology a step further. Brighter LED chips and a removable beam shaper module with motorized rotation creates the perfect combination for professional theatre, TV and other professional applications. The fixture has an incredibly wide zoom range starting at 8 degrees and going up to 63 degrees.

Many enhanced features include quiet zoom operation, Beam/Wash zoom mode, virtual colour wheel with calibrated whites, RGBW/CMY colour mixing and more.

The touch screen navigation display supports many controlling protocols, status data logging, software updates and other features which are standard in the Robe ROBIN series.

- 37x 15W RGBW multichips
- Led life expectancy: > 60.000 hours
- Typical lumen maintenance: 70% @ 60.000 hours
- Linear motorized zoom: 8°-63° (without beam shaper module)
- RGBW or CMY colour mixing +variable CTO
- Virtual wheel with pre-programmed 237 colours plus whites (2.700 K, 3.200 K, 4.200 K, 5.600 K and 8.000 K)
- Tungsten lamp effect at whites 2.700 K and 3.200 K
- 3 individually controllable LED rings
- Removable remote beam shaper with continuous motorized rotation (patent pending
- Beam shaper: asimetrical beam 8° x 26° @ min. zoom
- High resolution dimmer 0–100 %
- Strobe effect with variable speed
- Pre-programmed random strobe & pulse effects
- Pan and Tilt movement range: 450°/300°
- Protocol modes: 6
- Control channels: 38, 22, 16, 11, 38, 37
- 3 user defined programs, each up to 100 steps
- Ethernet port: Art-Net protocol, ready for ACN
- Data in/out: Locking 3-pin & 5-pin XLR
- User Interface: Colour Touch Screen: ROBE Navigation System 2 (RNS2)
- Communication protocols: USITT DMX-512, Art-Net, MA Net, MA Net2, RDM
- Wireless connection as a standard: CRMXTM technology from Lumen Radio
- Supply Input: 100–240 V AC, 50–60 Hz auto ranging
- Rigging: 2x Omega brackets (included) with ¼-turn quick locks
- Optional accessories: Beam shaper module 19°x 35°









100 LEDBeam™


Robe's super fast ROBIN® LED Beam 100 is the ultimate effects lighting tool. A highly optimized motorised control produces speedy pan and tilt movement, three LED zones allow the creation of various colour chases, and the extra punchy 7 degree beam angle can be amplified with fast strobing.

Simplified control via pre-programmed of colours, colour chases and effects on a virtual colour wheel and various strobing and pulsing effects allow quick and easy programming.

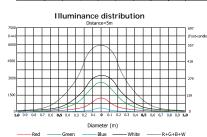
- 12x 15 W RGBW LED multichips
- Led Life Expectancy: minimum 60.000 hours
- Typical Lumen Maintenance: 70 % @ 60.000 hours
- Beam angle: 7°
- RGBW or CMY colour mixing, CTO
- Virtual colour wheel with 237 colours including whites (2.700 K, 3.200 K, 4.200 K, 5.600 K and 8.000 K)
- Tungsten lamp effect at whites 2.700 K and 3.200 K
- Three LED zones, individual color control of each LED zones
- High resolution dimmer 0–100 %
- Strobe effect with variable speed
- LED zone strobe effects with variable speed
- Pan and Tilt movement range: 450°/300°
- Protocol modes: 6
- Control channels: 35, 19, 14, 9, 35, 37
- 3-editable programs, each up to 25 steps
- Data in/out: Locking 5-pin XLR
- Two-line LCD display & 4 push buttons
- Communication protocols: USITT DMX-512, RDM
- Wireless CRMXTM technology from Lumen Radio included as optional accessory
- Electronic auto ranging power supply, 100–240 V AC, 50–60 Hz
- Rigging: one pair of 1/4-turn locking points
 +1x Omega bracket with ¼-turn quick locks
- Optional accessories: top hat, diffusion filters 40° and 25°, wireless DMX module

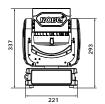






0.5		1.1	1.6	2,1		2.6	3.2	3	,7 Diameter (m)	- 15
Distance (m)	2	4	5	- 6	8	10	12	14		
Red	7125/662	1781/166	1140/106	792/74	445/41	285/27	198/18	145/14		
Green	15188/1411	3797/353	2430/226	1688/157	949/88	608/56	422/39	310/29	Intensity	
Blue	2000/186	500/47	320/30	222/21	125/12	80/7	56/5	41/4	(center) Lux/Footcandles	
White	20125/1870	5031/467	3220/299	2236/208	1258/117	805/75	559/52	411/38	Lasyr Containers	
R+G+B+W	37290/3461	9313/865	5960/554	4139/385	2328/216	1490/138	1035/96	760/71		















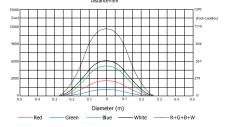






Distance (m)	4	5	8	12	16	20	24	28	
Red	3938/366	2520/234	984/92	438/41	246/23	157/15	109/10	80/8	
Green	5020/466	5020/466	1960/182	872/81	490/46	314/29	218/20	160/15	
Blue	1867/157	1080/100	422/39	187/17	105/10	68/6	47/4	34/3	Intensity (center) Lux/Fodicandles
White	9422/875	6030/560	2355/219	1046/97	588/55	377/35	262/18	192/18	
R+G+B+W	18125/1684	11600/1077	4531/421	2013/187	1132/105	725/67	503/47	370/34	

Illuminance distribution

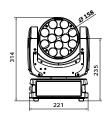


150 LEDBeam™

The best things come in small packages, now with zoom included. ROBIN® LEDBeam 150 is the answer with fast sweeping beams and a wide far-reaching quality wash in compact housing.

Attractive colorful chases and smooth transitions are powered by a cluster of high power multichip 30W RGBW LEDs. The spectacular zoom range of 4° to 62° uses an eminent custom-designed optical system. A highly optimized motorised control produces speedy pan and tilt movement. Besides intense strobing capabilities, the LEDBeam 150 also offers gentle 18-bit dimming, including Tungsten lamp effects. Simplified control via pre-programmed colors on a virtual color wheel and various strobing and pulsing effects allows quick and easy programming.

- Light source type: 7x 30W RGBW multichips
- LED life expectancy: min. 20.000 hours
- Typical lumen maintenance: 70% @ 20.000 hours
- Robe's proprietary optical design
- High efficiency zoom optical system, ratio 15,5:1
- Zoom range: 3.8° 62°
- Fixture total lumen output: 2.900 lm
- Light output: 11.600lx @ 5m
- Colour mixing mode RGBW or CMY
- Variable CTO: 2.700K-8.000K
- Virtual Colour Wheel: with 66 preset swatches
- Tungsten lamp effect at whites: 2.700 K and 3.200 K (red shift and thermal delay)
- Pre-programmed random strobe & pulse effects
- High resolution electronic dimming: 0–100%
- Setting & Addressing: two-row LCD display & 4 control buttons, stand-alone operation with 3 editable programs (each up to 25 steps)
- Protocols: USITT DMX-512, RDM
- Wireless CRMX[™] technology from Lumen Radio (on request)
- DMX Protocol modes: 2
- Control channels: 22, 16
- Pan/Tilt resolution: 8 or 16 bit
- RGBW or CMY: 8 or 16 bit
- Zoom: 8 or 16 bit
- Dimmer: 8 or 16 bit (internal 18 bit)
- Pan movement: 450°
- Tilt movement: 228°
- Power consumption: Max. 220W
- Power in/out connector: Neutrik powerCON in/out
- DMX and RDM data in/out: Locking 5-pin XLR
- Weight: 5.7 kg (12.6 lbs)
- Rigging: Mounting points with 1 pair of ¼-turn locking points, 1x Omega adaptor with ¼-turn quick locks, Universal operating position, Safety cable attachment point
- Accessories: Wireless DMX external module, EggCrate, Line cords powerCON
 In, Line cords powerCON In/Out, Safety Wire Single Top Loader Case, Quad Top Loader Case, Eight-pack Top loader case
- Legal: LEDBeam 150[™] is a Trademark of Robe lighting s.r.o. LEDBeam 150[™] is patented by Robe lighting s.r.o. and is protected by one or more pending or issued patents



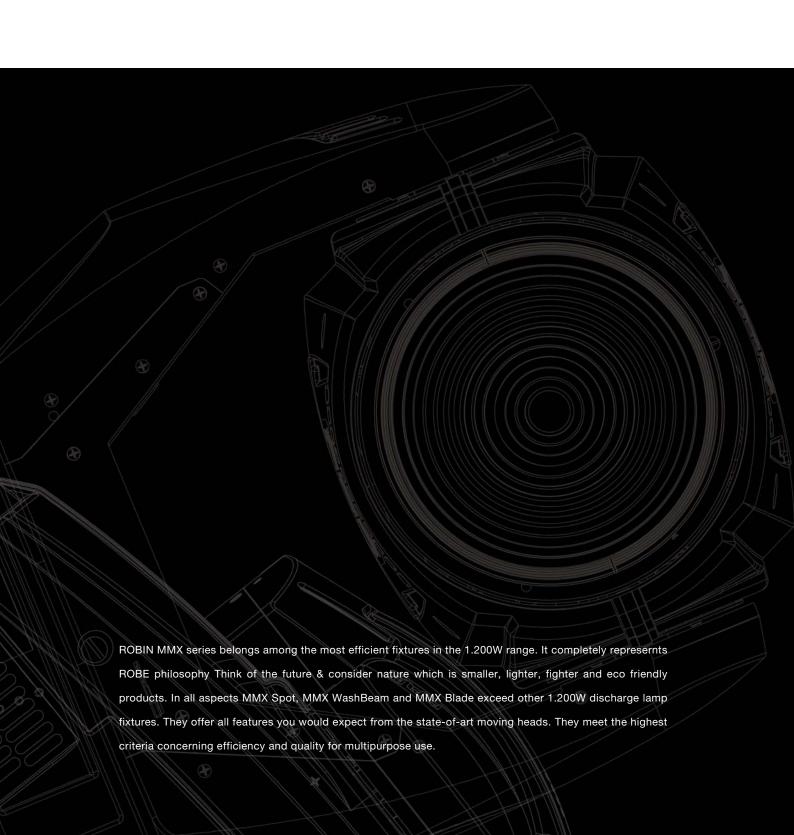












MMX WashBeam™

Encompassing all the new technologies developed for the MMX Spot, the WashBeam provides the lighting designer with a huge range of features and effects in a single fixture. The Phillips Platinum 35 light source together with the Robe MMX optical system, produces a light output exceeding most traditional 1.200W products. A unique internal automated ,Barn door' assembly makes this the ultimate controllable Wash luminaire.

Each ,door' individually positionable to control the light edge, with the complete assembly rotating through 180 degrees - just as a conventional lantern.


With the change of a lens, the WashBeam switches from a super-flat, even wash extendable out to 54 degrees into a tight 3 degree Beam effect machine - both options retaining all the key performance features of the MMX family - including full CMY colour mixing, saturated colour wheel, variable CTO, variable Hot-Spot control, motorised Zoom & Focus and Rotating indexable glass gobos - all adding up to a real advantage over other existing Beam products.



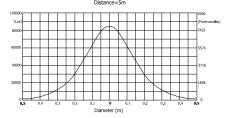
TECHNICAL SPECIFICATION

- Light Source: Philips MSR Platinum 35, 1.200 W equivalent
- Zoom range Beam application: 3°-65°
- Zoom range Wash application: 4 ° 54 °
- CMY+CTO dichroic colour flag system for smooth and fast colour mixing
- Colour wheel with 6 dichroic filters + white
- Rotating Gobo wheel: 7 rotating, indexable, replaceable "SLOT & LOCK" glass gobos + open + beam reducer
- Beam Shaper individual position control of 4 'doors' and +/- 90° module rotation (Patent Pending)
- Remote Beam flatness/ Hot spot control (Patent Pending)
- Dimmer/Shutter: Full range dimming, variable strobe effect,
- Electronic strobbing "ZAP" effect
- Pre-programmed random strobe & pulse effects
- Motorized zoom and focus
- Pan and Tilt movement range: 540°/270°
- Protocol modes: 3
- Control channels: 34, 29, 27
- 3 user defined programs, each up to 100 steps
- Ethernet port: Art-Net protocol, ready for ACN
- Data in/out: Locking 3-pin & 5-pin XLR
- User Interface: Colour Touch Screen: ROBE Navigation System 2 (RNS2)
- Communication protocols: USITT DMX-512, Art-Net, MA Net, MA Net2, RDM
- Wireless CRMX[™] technology from Lumen Radio included as optional accessory
- Supply Input: 100–240 V AC, 50–60 Hz auto ranging
- Rigging: 2x Omega brackets (included) with 1/4-turn quick locks


Wash mode - Min. zoom Fresnel lens (glass,



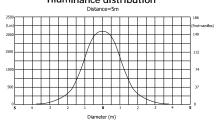
Illuminance distribution




Wash mode - Max. zoom Fresnel lens (glass)




Illuminance distribution



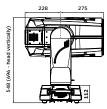
Beam mode - Min. zoom Beam lens (plastic)

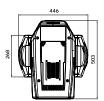


Beam mode - Max. zoom Beam lens (plastic)

















MMX Blade[™]

The ROBIN® MMX Blade is based on the new technology MMX discharge fixture, comparable output to 1.200W luminaires; the MMX Blade adds a framing shutter system into the optical path.

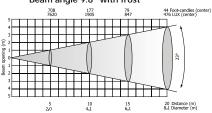
Four fast, smooth moving, shutter blades are individually angled and positioned within a frame which itself can rotate through 90 degrees. As well as providing a sharp or soft frame for the projected image, with repeatable precision, the system produces a new series of fast moving in-air effects through pre-programmed blade shape and movement sequences.

The MMX Blade includes many of the innovative features of the MMX including the Robe exclusive Hot-Spot lamp control feature that allows remote adjustment of flat beam uniformity or power beam hot-spot.

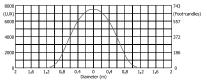
Lamp: MSR Platinum 35

Beam angle 9.8° - Min. zoom

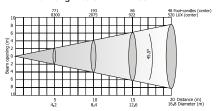
Beam angle 9.8° with frost



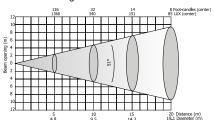
Beam angle 9.8° with frost, distance = 5m



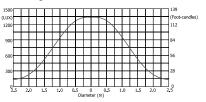
Beam angle 45.5° - Max. zoom



Beam angle 45.5° with frost



Beam angle 45.5° with frost, distance = 5m



- Light source: Philips MSR Platinum 35, 1.200W equivalent
- Fixture total lumen output: 26.141 lm
- Zoom range: 8.5° 45.5° (8.5° 41.5° for gobo, 9.8° 45.5° for open hole)
- Rotating Gobo wheel with 7 rotating, indexable and replaceable $\,$ "SLOT&LOCK" glass gobos + open
- Aluminium animation wheel rotating in both directions, variable speed
- Colour wheel: 6 dichroic filters + white
- Framing shutters: 4 individually positionable blades with +-45° rotation of the complete framing system
- Hot-spot control: Hot-or-not-spot
- Iris: Motorized, stepless, pulse effects up to 3 Hz
- Prism: 5-facet prism rotating in both directions at different speeds
- Frost effect: separate, variable
- Dimmer/Shutter: full range dimming and variable strobe effect, Electronic strobbing "ZAP" effect
- Motorized zoom and focus
- Setting & Addressing: ROBE Navigation System 2 (RNS2)
- Protocols: USITT DMX-512, RDM, Art-Net, MA Net, MA Net2
- Optional wireless version available: CRMXTM technology from Lumen Radio
- Protocol modes: 3
- Control channels: 45, 39, 37
- Data in/out: Locking 3-pin & 5-pin XLR
- Power in: Neutrik powerCON
- Built-in analyser for easy fault finding

























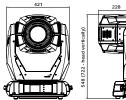


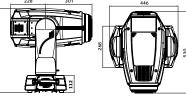














MMX Spot[™]

The ROBIN® MMX Spot provides a very powerful output of 1.200 W fixture required for full utilization of unique animating capabilities of two rotating gobo wheels, dual graphic wheel and rotating prism. This "king of animation" is a unique combination of extreme power of the new Philips MSR Platinum 35 lamp, quietness of internal components and specially designed cooling system.

The design is packed full of features including HotSpot control, fast Iris, CMY+CTO, variable frost and other effects that allow easy customization via "SLOT&LOCK" system. Electronic auto-ranging ballast and power supplies ensure easy global installations, touring and cross renting.



TECHNICAL SPECIFICATION

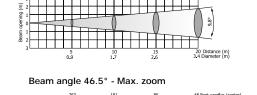
- NEW Philips MSR Platinum 35, 1.200 W equivalent
- RNS2 Innovated Robe Navigation System with LCD touch screen and battery backup, gravitation sensor for auto screen positioning and operation memory service log with RTC
- Linear motorized zoom 8.5 °-46.5 ° (8.5-42.5° for gobo, 9.8°-46.5° for open hole)
- CMY+CTO dichroic colour flag system for smooth and fast colour mixing
- Colour wheel with 6 dichroic filters+ white
- Rotating gobo wheel 1 with 7+1 user replaceable "SLOT&LOCK" gobos
- Rotating gobo wheel 2 with 7+1 user replaceable "SLOT&LOCK" gobos
- NEW Dual Graphic Wheel (Patent Pending)
- 5-facet rotating indexable prism
- Extremely fast motorized iris, opening and closing pulses up to 3 Hz (patent pending)
- Variable frost effect
- Remote beam flatness/hotspot control
- Mechanical dimmer/shutter, Strobe effect 1/10 Hz
- Electronic ballast with dimming and strobing possibilities
- Electronic auto ranging power supply 100–240 V AC, 50/60 Hz
- Pan and tilt movement in 16/8 bit resolution 540 °/270 ° with locking mechanism
- Silent operation
- Communication protocols USITT DMX-512, Art-Net, MA Net, MA Net2, RDM
- Optional wireless version available: CRMX[™] technology from Lumen Radio

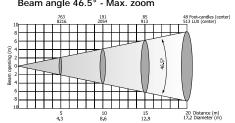




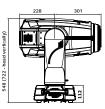
Lamp: MSR Platinum 35 Beam angles are measured at free hole

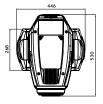
Beam angle 9.8° - Min. zoom





















ROBIN® DL SERIES



DL7F Wash™

Let the colours shine and enjoy the feeling of the gorgeous spectrum of stable high CRI chromatics. Adjust seven colours, individually, to give unprecedented smooth, stable and even colour mixing and fine tune adjustable CRI in the range from 70 to 90 to meet the high standards of your applications. Add or remove green and regulate CTC between 2.700 to 8.000 kelvins via dedicated control channels.

Traditional fresnel front lens of the new Robin DL7F Wash ensures a classic look and homogenized conventional beam with high resolution smooth dimmer. The 200 mm diameter fresnel lens is easily interchangeable for optional PC lens. New innovative internal Scrim module of graduated filter can be inserted into the light path and allows rotation of the whole assembly +/- 180° to achieve even wash coverage when projecting onto a non-perpendicular surface. Mechanical features include a newly designed linear motorized zoom of 7°-65° and an interchangeable diffusion filter. The fixture uses an internal barndoor module for creating different shapes. The barndoor module consists of four individually controllable blades and is rotatable by +/- 90°.



- Light source: ROBE's 800 W 7 colours LED engine
- LED engine life expectancy: 20.000 hrs
- CRI>90
- Beam angle: Zoom range 8°- 65° with Fresnel Lens 7°-62,5° with PC Lens
- Output Lens diameter: 200 mm
- Fixture total lumen output:

Fresnel lens Max. zoom: 8.180 lm (Intensity mode, CCT 8.000 K), 6.150 lm (CRI mode 90+, CCT 8.000 K)

PC lens Max. zoom: 9.760lm (Intensity mode, CCT 8.000 K),

7.200 lm (CRI mode 90+, CCT 8.000 K)

- Colour mixing mode RGB/CMY or 7 colours (8 or 16 bit)
- Virtual colour wheel with 66 preset swatches
- Tungsten lamp emulation at whites 2.700 K and 3.200 K
- Green correction function
- CTO: Variable
- Colour rainbow effect: Variable speed
- Interchangeable PC lens
- Beam Shaper (Internal barndoors): individual position control of 4 "doors", +/- 90° module rotation (Patent pending)
- Scrim module: Graduated filter position control, +/- 180° module rotation (Patent pending)
- Interchangeable frost, two optional filters included
- EMS™: Electronic Motion Stabiliser system for reducing beam deviation caused by truss movement or vibration
- Setting & Addressing: ROBE Navigation System 2 (RNS2)
- Protocols: USITT DMX-512, RDM, Art-Net, MA Net, MA Net2, sACN
- Wireless CRMX™ technology from Lumen Radio (on request)
- Protocol modes: 4
- Control channels: 34, 29, 42, 33
- 3-editable programs, each up to 100 steps
- Display: QVGA Robe touch screen with battery backup, gravitation sensor for auto screen positioning, operation memory service log with RTC, stand-alone operation with 3 editable programs (each up to 100 steps), built-in analyser for easy fault finding
- Ethernet port: RJ45
- Data in/out: Locking 3-pin & 5-pin XLR
- Power in: Neutrik powerCON TRUE1
- Built-in analyser for easy fault finding
- Power supply: Electronic auto-ranging ■ Input voltage range: 100–240 V, 50/60 Hz
- Weight: 36.0 kg (79.4 lbs)
- Rigging: Mounting points with 2 pairs of 1/4-turn locking points, 2x Omega brackets with 1/4-turn quick locks








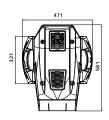














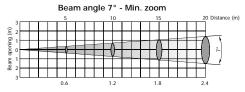


Beam angle 7° - Min. zoom

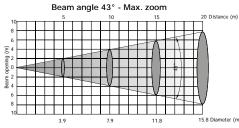
Ou	tput Mo	de: Inte	ensity,	Total ou	tput =	5.370	m (CC1	=8000	IK)
Distance (m)	5	8	10	12	14	16	18	20	
White 2700K	10660/990	4164/387	2665/248	1850/172	1360/126	1041/97	822/76	666/62	
White 3200K	12050/1120	4707/437	3013/280	2090/194	1537/143	1177/109	930/86	753/70	
White 4200K	14100/1310	5507/512	3525/328	2448/227	1798/167	1377/128	1088/101	881/82	Intensity (center)
White 5600K	16220/1507	36336/589	4055/377	2816/262	2069/192	1584/147	1252/116	1014/94	Lux/Footcandles
White 6600K	16740/1555	3527/328	2558/210	1567/146	1152/107	882/82	695/65	564/52	
White 8000K	17500/1626	6836/635	4375/407	3038/282	2232/207	1710/159	1350/125	1094/102	

Beam angle 43° - Max. zoom

Out	put Mod	le: Inte	nsity, T	otal ou	tput =	8.300 I	m (CCT	=8000	K)
Distance (m)	5	8	10	12	14	16	18	20	
White 2700K	535/50	209/19	134/12	93/9	68/6	52/5	41/3.8	33/3	
White 3200K	577/54	225/21	144/13	100/9	75/7	56/5	44/4	36/3.4	
White 4200K	664/62	259/24	166/15	115/11	85/8	65/6	51/5	42/4	Intensity (center)
White 5600K	731/68	286/27	182/17	127/12	94/9	72/7	56/5	46/4.2	Lux/Foolcandles
White 6600K	750/70	293/27	188/17	130/12	96/9	73/7	58/5	47/4.4	
White 8000K	800/74	313/29	200/19	140/13	102/9.5	78/7	62/5.7	50/4.6	



Out	put Mod	le: CRI	(90+),	Total o	utput =	3.160	Im (CC	T=800	OK)
Distance (m)	5	8	10	12	14	16	18	20	
White 2700K	5450/506	2130/198	1362/127	950/88	695/65	532/49	420/39	340/32	
White 3200K	6330/588	2473/230	1583/147	1099/102	807/75	618/57	488/45	395/37	
White 4200K	7600/706	2970/276	1900/177	1319/123	970/90	742/69	586/55	475/44	Intensity (center)
White 5600K	9520/884	3720/346	2380/221	1653/154	1214/112	930/86	735/68	595/55	Lux/Footcandles
White 6600K	10140/942	3961/368	2535/235	1760/163	1293/120	990/92	782/73	634/59	
White 8000K	11100/1031	4336/403	2775/258	1927/179	1416/132	1084/101	856/80	694/65	



Out	put Mod	le: CRI	(90+),	Total o	utput =	5.020	Im (CC	T=800	OK)
Distance (m)	5	8	10	12	14	16	18	20	
White 2700K	260/24	102/9	65/6	45/4.2	33/3	25/2.4	20/2	18/1.6	
White 3200K	302/28	118/11	76/7	52/5	39/4	30/2.7	23/2.2	19/2	
White 4200K	359/33	140/13	90/8	62/6	46/4	35/3	28/2.6	22/2	Intensity (center)
White 5600K	445/41	174/16	111/10	77/7	57/5	44/4	34/3.2	28/2.6	Lux/Footcandles
White 6600K	480/45	188/17	120/11	83/8	61/5.7	47/4.4	37/3.4	30/2.8	
White 8000K	536/50	209/20	134/12	93/9	68/6.4	52/5	41/4	34/3.1	1

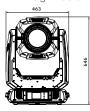
DL7S Profile™

The DL7S Profile is the first DL range fixture to receive a powerful new 800W version of the LED engine with seven colours for unprecedented smooth, stable and even colour mixing and a very high CRI of 90.

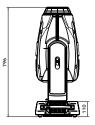
From the deepest to the lightest colours the DL7S provides a rich full colour spectrum experience, and features custom colour mixing and dimming and seamless operation especially at the minimum brightness levels. Four fast framing shutters within the optical path are individually controllable for position and angle and the entire framing module can be rotated. Crisp and soft frames can be used on projections, and a new series of effects is possible using a selection of pre-programmed shutter blade shape and movement sequences.

One rotating gobo wheel with 6 "SLOT&LOCK" gobo positions plus a static gobo wheel with 8 static gobos can be combined with the Animation wheel. Other effects and features include variable frost, rotating prism and super-fast iris. As with all the DL luminaire range, the multiple LED lightsource is completely homogenised.

- Light source: ROBE's 800 W 7 colours LED engine
- LED engine life expectancy: 20.000 hrs
- CRI>90
- Fixture total lumen output: 8.590 lm
- Beam angle: Zoom range 7°-43°
- Output Lens diameter: 132 mm
- Colour mixing mode RGB/CMY or 7 colours (8 or 16 bit)
- Virtual Colour Wheel: with 66 preset swatches
- Variable CTO: 2.700K-8.000K
- Tungsten lamp emulation at whites 2.700 K and 3.200 K
- Green correction function
- Aluminium Animation wheel
- Static Gobo wheel: 8 replaceable "SLOT&LOCK" gobos 8 (glass gobos + open)
- Rotating Gobo wheel: 6 rotating, indexable, replaceable "SLOT&LOCK" glass gobos + open
- Framing shutters: 4 individually positionable blades plus rotation of the complete frame system + - 45°
- Ultrafast blade movements for creating mid-air effects
- Iris: Motorized, stepless, pulse effects up to 3 Hz
- Prism: 3-facet 11° prism rotating in both directions at different speeds
- Frost filters: replaceable, variable frost filter 1°, 20° included; 10° and 30° optional accessories
- Dimmer: 8 or 16 bit (internal 18 bit)
- Motorized zoom and focus
- EMS™: Electronic Motion Stabiliser system for reducing beam deviation caused by truss movement or vibration
- Setting & Addressing: ROBE Navigation System 2 (RNS2)
- Protocols: USITT DMX-512, RDM, Art-Net, MA Net, MA Net2, sACN
- Wireless CRMX[™] technology from Lumen Radio (on request)
- Protocol modes: 4
- Control channels: 51, 42, 59, 46
- 3-editable programs, each up to 100 steps
- Display: QVGA Robe touch screen with battery backup, gravitation sensor for auto screen positioning, operation memory service log with RTC, stand-alone operation with 3 editable programs (each up to 100 steps), built-in analyser for easy fault finding
- Ethernet port: RJ45
- DMX and RDM data in/out : Locking 3-pin & 5-pin XLR
- Power in: Neutric powerCON TRUE1
- Weight: 36.0 kg (79.4 lbs)



















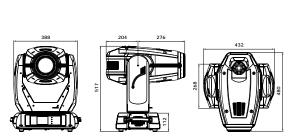
DL4X Spot™

Improved, brighter version of the ROBE RGBW LED module module allows the DL4X Spot fixture to utilize the specifically modified color mixing and dimming for extra smooth, stepless operation especially at minimum brightness levels while giving colour outputs brighter than a 1.200 Watt discharge unit, but with an average very eco-friendly power consumption of only 250 Watts.

The optical system produces a very smooth, high quality light output of rich, beautiful colours with no shadows and utilizes a versatile zoom of 10–45 degrees. Effects features consist of a combination of static and rotating gobo wheels that have custom replaceable positions, variable frost, three-faceted prism, superfast iris and more... including full range dimming and variable strobe effects.

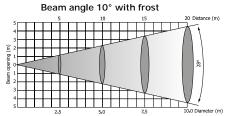
TECHNICAL SPECIFICATION

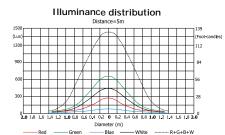
- Light Source: 480W RGBW LED engine
- LED engine life expectancy: 20.000 hrs
- Motorized zoom 10°-45°
- RGBW or CMY colour mixing
- Virtual colour wheel with pre-programmed 237 colours including whites (2.700K, 3.200K, 4.200K, 5.600K and 8.000K)
- Tungsten lamp effect at whites 2.700K and 3.200K
- CTO filter
- Static gobo wheel with 9 user replaceable "SLOT&LOCK" gobos
- Rotating gobo wheel with 7 user replaceable "SLOT&LOCK" glass gobos
- Variable frost
- Extremely fast motorized iris, opening and closing pulses up to 3 Hz
- 3-facet 11° prism rotating in both directions at different speeds
- Motorized focus
- Fine dimmer/shutter, fast strobe effect (max. 20 fl ashes/second)
- Electronic auto ranging power supply 100–250 V AC, 50–60 Hz
- Pan and tilt movement in 16/8 bit resolution 540°/280° with locking mechanism
- Silent operation
- Communication protocols USITT DMX-512, Art-Net, MA Net, MA Net2, RDM, sACN
- Control channels: 35, 25, 23
- RNS2 Robe Navigation System with LCD touch screen and battery backup, gravitation sensor for auto screen positioning and operation memory service log with RTC
- Wireless CRMXTM technology from Lumen Radio as optional accessory
- Rigging: 2 pairs of ¼-turn locking points + 2x Omega bracket with ¼-turn quick locks

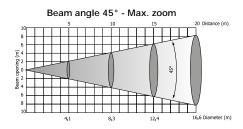


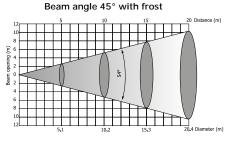


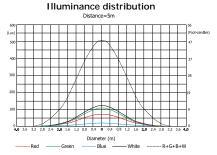








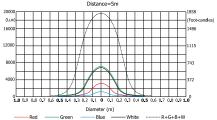


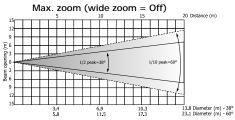




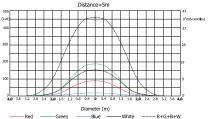
Min. zoom 1 9 Diameter (m) - 5.5° 3.3 Diameter (m) - 9.5° 1.0 1.7

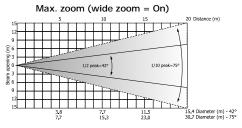
Illuminance distribution



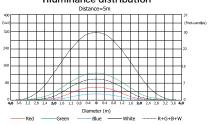


Illuminance distribution





Illuminance distribution



DL4F Wash™

This is the perfect companion to the ROBIN® DL4S Profile, the new ROBIN® DL4F Wash is based on the same RGBW LED module with improved brightness and with specifically modified color mixing and dimming for extra smooth, stepless operation especially at minimum brightness levels.

With a perfectly smooth output via the front Fresnel lens, this fixture has been optimized for those wanting an even light output with no shadows. (RGB breakups and shadows are not present even when on closely positioned trussing or other objects.) Mechanical features include a newly designed linear motorized zoom of 5.5°-60° and a diffusion filter for extension of the zoom up to 75°. The fixture uses a internal Barndoor module for creating different shapes. The module consists of four individually controllable blades and is rotatable by plus or minus 90 degrees.

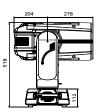
Advanced software features include RGBW or CMY colour mixing, a set of calibrated whites, CTO, Tungsten lamp emulation (amber shift) and more.


TECHNICAL SPECIFICATION

- Light Source: 480W RGBW LED engine
- LED engine life expectancy: 20.000 hrs
- Motorized zoom 5,5 ° 60 ° (75 ° with frost)
- RGBW or CMY colour mixing
- Virtual colour wheel with pre-programmed 237 colours including whites (2.700 K, 3.200 K, 4.200 K, 5.600 K and 8.000 K)
- Tungsten lamp effect at whites 2.700 K and 3.200 K
- CTO filter
- Four individualy controllable blades (Patent Pending)
- 40 beam shaper macros
- Variable frost
- Fine dimmer/shutter, fast strobe effect (max. 20 fl ashes/second)
- Electronic auto ranging power supply 100-250 V AC, 50-60 Hz
- Pan and tilt movement in 16/8 bit resolution 540 °/260 ° with locking mechanism
- Silent operation
- Communication protocols USITT DMX-512, Art-Net, MA Net, MA Net2, RDM
- Control channels: 29, 23, 21
- RNS2 Robe Navigation System with LCD touch screen and battery backup, gravitation sensor for auto screen positioning and operation memory service log with RTC
- Wireless CRMX™ technology from Lumen Radio as optional accessory
- Rigging: 2 pairs of ¼-turn locking points + 2x Omega bracket with 1/4-turn quick locks
- 3 Years or 20.000 Hours light source warranty














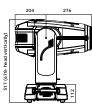
DL4S Profile[™]


Extending the possibilities of the playful, colorful DLS Profile, the new DL4S is equipped with enhanced version of the ROBE RGBW LED module for brighter saturated colours and more powerful output.

To magnify the already perfectly smooth colours, fades and dimming, the DL4S features innovative LED driving system for improved, extremely high definition dimming curve for all R, G, B, W colours, with 18 bits resolution. The DL4S adds a system of 4 fast, smooth, framing shutters within the optical path design of the proven DL4S Spot format. There is individual control of each shutter blade position and angle, together with rotation of the complete framing module. As well as providing a sharp precise or soft frame for the projected image, the system produces a new series of effects through pre-programmed shutter blade shape and movement sequences. As with all models in the Robe DL luminaire range, the multiple shadows normally associated with an LED source have been eliminated. The enhanced Robe RGBW LED light source reproduces both rich and pastel colours at output levels normally associated with 1.200W discharge fixtures as well as pure whites at preselected 2.700, 3.200, 4.200, 5.600 and 8.000 kelvin colour temperatures. The tungsten emulation function allows the fixture to be integrated seamlessly into lighting schemes with existing traditional lanterns.

- Light Source: 480W RGBW LED engine
- LED engine life expectancy: 20.000 hrs
- Linear motorized zoom: 10 °- 45 °
- RGBW or CMY colour mixing + variable CTO
- Virtual wheel with pre-programmed 237 colours plus whites (2,700 K, 3,200 K, 4,200 K, 5,600 K and 8,000 K)
- Tungsten lamp effect at whites 2.700 K and 3.200 K
- Aluminium Animation wheel
- Rotating Gobo wheel with 7 rotating, indexable, replaceable "SLOT&LOCK" metal gobos + open
- Framing shutters: 4 individually positionable blades plus rotation of the complete frame system + - 45 ° (Patent Pending)
- Motorized Iris, stepless, pulse effects up to 3 Hz
- 3-facet 11° prism rotating in both directions at different speeds
- Frost filter: Separate, variable
- Motorized focus
- High resolution dimmer 0-100%
- Strobe effect with variable speed
- Pre-programmed random strobe & pulse effects
- Pan and Tilt movement range: 540°/280°
- Protocol modes: 3
- Control channels: 47, 38, 36
- 3 user defined programs, each up to 100 steps
- Ethernet port: Art-Net protocol, ready for ACN
- Data in/out: Locking 3-pin & 5-pin XLR
- RNS2 Robe Navigation System with LCD touch screen and battery backup, gravitation sensor for auto screen positioning and operation memory service log with RTC
- Communication protocols: USITT DMX-512, Art-Net, MA Net, MA Net2, sACN, RDM
- Wireless CRMX™ technology from Lumen Radio as optional accessory
- Supply Input: 100–240 V AC, 50–60 Hz auto ranging
- Power connection: Neutrik powerCON
- Weight: 22.7 kg (50 lbs)

































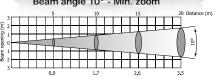


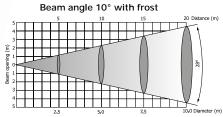


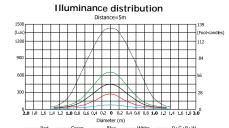


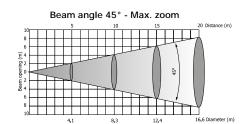


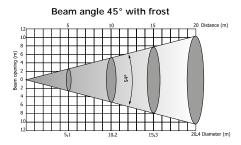


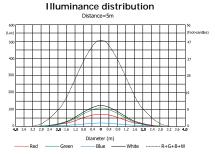












600 LEDWash™

The super-slim ROBIN® LEDWash 600 features 37 RGBW multichip LEDs with colour output ranging from gentle pastels to the richest saturation.

Arranged in 3 concentric rings these LEDs offer unique possibilities for creating stunning colour and pattern audience blinding effects as well as for providing comprehensive and perfectly even wash coverage. This system sets the LEDWash 600 ahead of any other LED wash light products, making it a truly 'multi-purpose' unit, equipped also with extremely versatile 15–60 degree motorized zoom, powerful fast strobing and pre-programmed pulse strobe effects.

TECHNICAL SPECIFICATION

- 37 RGBW LED multichips
- Led Life Expectancy: minimum 60.000 hours
- Typical Lumen Maintenance: 70% @ 60.000 hours
- Linear motorized zoom: 8 °- 63 °
- RGBW colour mixing, CTO
- Virtual colour wheel with 237 colours including whites (2.700 K, 3.200 K, 4.200 K, 5.600 K and 8.000 K)
- High resolution dimmer 0–100%
- Strobe effect with variable speed
- LED zone strobe effects with variable speed
- Protocol modes: 5
- Control channels: 37, 21, 15, 10, 37
- 3-editable programs, each up to 100 steps
- Ethernet port: Art-Net protocol, ready for ACN
- Data in/out: Locking 3-pin & 5-pin XLR
- RNS2 Robe Navigation System with LCD touchscreen and battery backup, gravitation sensor for auto screen positioning and operation memory service log with RTC
- Communication protocols: USITT DMX-512, Art-Net, MA Net, MA Net2, RDM
- Optional wireless version available: CRMXTM technology from Lumen Radio
- Electronic auto ranging power supply, 100–240 V AC, 50/60 Hz
- Power consumption: 415W
- Pan and Tilt movement range: 450 °/300 °; 16 bit resolution
- Mounting points: 2 pairs of 1/4-turn locking points

















Min. zoom

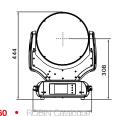


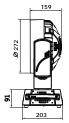
2	4	5	6	8	10	12	14	
3831/356	958/89	613/57	426/40	240/22	153/14	106/10	78/7	
6775/629	21694/157	1084/101	753/70	423/40	271/25	188/18	138/13	
1288/120	322/30	206/19	143/13	81/8	52/5	36/3	26/2.4	Intensity (center) Lux/Footcandles
9550/887	2387/222	1528/142	1061/99	597/56	382/36	265/25	195/18	
20875/1939	5218/485	3340/310	2319/216	1305/121	835/78	580/54	426/40	
	6775/629 1288/120 9550/887	3831/356 958/89 6775/629 21694/157 1288/120 322/30 9550/887 2387/222	3831/356 958/89 613/57 6775/629 21694/157 1084/101 1288/120 322/30 206/19 9550/887 2387/222 1528/142	3831/356 958/89 613/57 426/40 6775/629 21694/15 1084/101 753/70 1288/120 322/30 206/19 143/13 9550/887 2387/222 1528/142 1061/99	3831/355 958/89 613/57 426/40 240/22 6775/629 21694/15 1084/101 753/70 423/40 1288/120 322/30 206/19 143/13 81/8 9550/887 2387/222 1528/142 1061/99 597/56	3831/356 958/89 613/57 426/40 240/22 153/14 6775/629 21694/15 1084/101 753/70 423/40 271/25 1288/120 322/30 206/19 143/13 81/8 52/5 9550/887 2387/222 1528/142 1061/99 597/56 382/36	3831/356 959/89 613/57 426/40 240/22 153/14 106/10 6775/629 21694/15 1084/101 753/70 423/40 271/25 158/18 1280/120 322/30 206/19 143/13 81/8 52/5 36/3 9550/887 2387/222 1528/142 1061/99 957/56 382/36 265/25	8331/35 558/89 513/57 426/40 240/22 513/14 106/10 78/7 6775/629 21694/15 1094/10 753/70 423/40 272/55 188/18 138/13 1288/120 232/30 206/19 143/13 81/8 52/5 56/0 26/24 159/18 959/087 2387/222 578/142 106/199 59/756 382/58 26/25 159/18



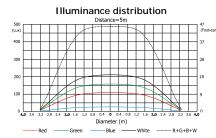
Distance (m)	2	4	5	6	8	10	12	14	
Red	544/51	136/13	87/8	60/6	34/3	22/2	15/1.4	11/1	Intensity (center) Lux/Footcandles
Green	1031/96	258/24	165/15	115/11	65/6	41/4	29/3	21/2	
Blue	200/19	50/5	32/3	22/2	13/1.2	8/0.7	6/0.5	4/0.4	
White	1338/124	334/31	214/20	149/14	84/8	54/5	37/4	27/2.5	
R+G+B+W	3038/282	759/71	486/45	338/31	190/18	122/11	84/8	62/6	1

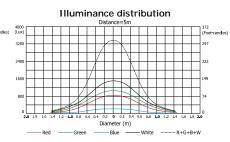












ROBIN® PURE WHITE SERIES

Spotlessly even light output of the highly popular ROBIN® 600 LEDWash comes in a PureWhite version, offering smooth output of white only variations. There are 3 versions - DayLight (6.300 K), WarmWhite (3.000 K) and SmartWhite which is variable from 6.300 – 2.800 K. The 10 W Cree LED multichips are arranged in 3 concentric rings for providing comprehensive and perfectly even wash coverage, ideal for car shows, theaters and thank to the flicker free LED operation also for TV studios. Fast 15 – 60 degree motorized zoom, speedy pan and tilt movement and powerful fast strobing with pre-programmed strobe effects of all LEDs or per each individual ring can turn this wash unit into very effective blinding tool.





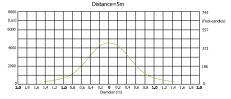
600 PureWhite[™]

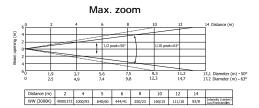
The WarmWhite version uses 37 white only multichip LEDs with 3.000K colour temperature arranged in 3 concentric rings for providing their full power for comprehensive and perfectly even wash coverage, It is the perfect tool for places where warmer colour temperature is required for cameras and dramatic effect, making it most useful in theaters and thanks to the flicker free LED operation also in TV studios.

Fast 15 – 60 degree motorized zoom, speedy pan and tilt movement and powerful fast strobing with pre-programmed strobe effects of all LEDs or per each individual ring can turn this wash unit into very effective blinding tool.

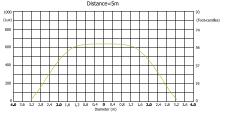
3.000 K

Illuminance distribution

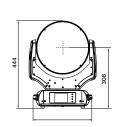


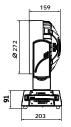


Illuminance distribution



- Light source: 37 WW LED multichips
- Led Life Expectancy: minimum 60.000 hours
- Typical Lumen Maintenance: 70% @ 60.000 hours
- Linear motorized zoom: 15 °-60 °
- High resolution dimmer 0–100 %
- Strobe effect with variable speed (max. 20 flashes per second)
- Protocol modes: 5
- Control channels: 18, 12, 13, 10, 18
- 3-editable programs, each up to 100 steps
- Ethernet port: Art-Net protocol, ready for ACN
- Data in/out: Locking 3-pin & 5-pin XLR
- RNS2 Robe Navigation System with LCD touchscreen and battery backup, gravitation sensor for auto screen positioning and operation memory service log with RTC
- Communication protocols: USITT DMX-512, Art-Net, MA Net, MA Net2, RDM
- Optional wireless version available: CRMXTM technology from Lumen Radio
- Electronic auto ranging power supply, 100–240 V AC, 50/60 Hz
- Power consumption: 415W
- Pan and Tilt movement range: 450 °/300 °; 16 bit resolution
- Mounting points: 2 pairs of 1/4-turn locking points










600 PureWhite[™] Smart White

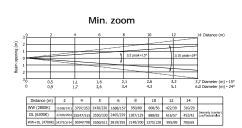
The SmartWhite version uses 37 white only multichip LEDs in combination of 6.300 K and 2.800 K colour temperature arranged in 3 concentric rings for providing comprehensive and perfectly even wash coverage, allowing to adjust the colour temperature according to the needs of the environment.

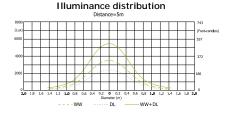
This renders the fixture as a perfect tool for all jobs including carshows, theaters and thank to the flicker free LED operation also for TV studios. Fast 15 – 60 degree motorized zoom, speedy pan and tilt movement and powerful fast strobing with pre-programmed strobe effects of all LEDs or per each individual ring can turn this wash unit into very effective blinding tool.




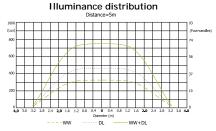
- Light source: 37 DL/WW LED multichips
- Led Life Expectancy: minimum 60.000 hours
- Typical Lumen Maintenance: 70% @ 60.000 hours
- Linear motorized zoom: 15°-60°
- High resolution dimmer 0–100%
- Strobe effect with variable speed (max. 20 flashes per second)
- Protocol modes: 5
- Control channels: 24, 16, 12, 10, 24
- 3-editable programs, each up to 100 steps
- Ethernet port: Art-Net protocol, ready for ACN
- Data in/out: Locking 3-pin & 5-pin XLR
- RNS2 Robe Navigation System with LCD touchscreen and battery backup, gravitation sensor for auto screen positioning and operation memory service log with RTC
- Communication protocols: USITT DMX-512, Art-Net, MA Net, MA Net2, RDM
- Optional wireless version available: CRMXTM technology from Lumen Radio
- Electronic auto ranging power supply, 100 240 V AC, 50/60 Hz
- Power consumption: 415W
- Pan and Tilt movement range: 450°/300°; 16 bit resolution
- Mounting points: 2 pairs of 1/4-turn locking points

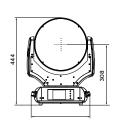


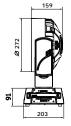


















600 PureWhite™ DayLight

The Day Light version uses 37 white only multichip LEDs with 6.300K colour temperature arranged in 3 concentric rings for providing their full power for comprehensive and perfectly even wash coverage. It is an deal light where colder colour temperature is required, mainly for car shows, concerts and thank to the flicker free LED operation also for TV studios.

Fast 15 - 60 degree motorized zoom, speedy pan and tilt movement and powerful fast strobing with pre-programmed strobe effects of all LEDs or per each individual ring can turn this wash unit into very effective blinding tool.

TECHNICAL SPECIFICATION



Led Life Expectancy: minimum 60.000 hours

Typical Lumen Maintenance: 70% @ 60.000 hours

Linear motorized zoom: 15°-60°

High resolution dimmer 0-100%

Strobe effect with variable speed (max. 20 flashes per second)

Protocol modes: 5

Control channels: 18, 12, 13, 10, 18

3-editable programs, each up to 100 steps

■ Ethernet port: Art-Net protocol, ready for ACN

■ Data in/out: Locking 3-pin & 5-pin XLR

RNS2 - Robe Navigation System with LCD touchscreen and battery backup, gravitation sensor for auto screen positioning and operation memory service log with RTC

Communication protocols: USITT DMX-512, Art-Net, MA Net, MA Net2, RDM

■ Optional wireless version available: CRMXTM technology from Lumen Radio

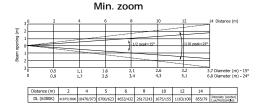
■ Electronic auto ranging power supply, 100–240 V AC, 50/60 Hz

Power consumption: 415W

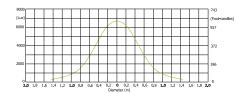
Pan and Tilt movement range: 450 °/300 °; 16 bit resolution

Mounting points: 2 pairs of 1/4-turn locking points



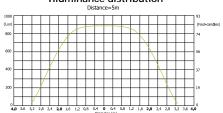


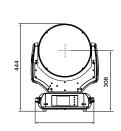
Illuminance distribution

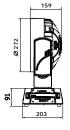


Max. zoom

Illuminance distribution Distance=5m











ROBIN® 300 SERIES





300 LEDWash™

Utilizing 19 multichip LEDs and motorized linear zoom 15 - 60 degrees the ROBIN® LEDWash 300 offers great flexibility with superior homogenization of the light source.

Specialized component optics composed of highly efficient elements ensures completely smooth colour mixing and it emphasizes dynamic array of true colours and hues.


This lightweight compact fixture is ideal for all small-to-medium applications, particularly those where space and accessibility is an issue.

TECHNICAL SPECIFICATION

- 19 RGBW LED multichips
- Led Life Expectancy: minimum 60.000 hours
- Typical Lumen Maintenance: 70 % @ 60.000 hours
- Linear motorized zoom: 8 °-63 °
- RGBW colour mixing, CTO
- Virtual colour wheel with 237 colours including whites (2.700 K, 3.200 K, 4.200 K, 5.600 K and 8.000 K)
- High resolution dimmer 0–100 %
- LED zone strobe effects with variable speed
- Pre-programmed random strobe pulse-effects
- Protocol modes: 5
- Control channels: 37, 21, 15, 10, 37
- 3-editable programs, each up to 100 steps
- Ethernet port: Art-Net protocol, ready for ACN
- Data in/out: Locking 3-pin & 5-pin XLR
- RNS2 Robe Navigation System with LCD touchscreen and battery backup, gravitation sensor for auto screen positioning and operation memory service log with RTC
- Communication protocols: USITT DMX-512, Art-Net, MA Net, MA Net2, RDM
- Optional wireless version available: CRMXTM technology from Lumen Radio
- Electronic auto ranging power supply, 100–240 V AC, 50/60 Hz
- Power consumption: 200W
- Pan and Tilt movement range: 450 °/300 °; 16 bit resolution
- Mounting points: 2 pairs of 1/4-turn locking points



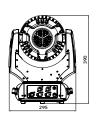




Distance (m)	2	4	5	6	8	10	12	14	
Red	2550/237	638/59	408/38	283/26	159/15	102/10	71/7	52/5	Intensity (center) Lux/Footcancles
Green	3169/294	792/74	507/47	352/33	198/18	127/12	88/8	65/6	
Blue	700/65	175/16	112/10	78/7	44/4	28/3	19/2	14/1.3	
White	4906/456	1226/114	785/73	545/51	307/29	196/18	136/13	100/9	
R+G+B+W	10688/993	2672/248	1710/159	1187/110	668/62	428/40	297/28	218/20	
	•								

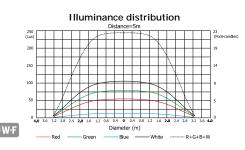
Max. zoom

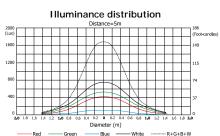
Distance (m)	2	4	5	6	8	10	12	14	
Red	325/30	81/8	52/5	36/3	20/2	13/1.2	9/0,8	7/0.6	Intensity (center) Lux/Footcandes
Green	481/45	120/11	77/7	53/5	30/3	20/2	13/1.2	10/1	
Blue	106/10	27/2.5	17/1.6	12/1	7/0.6	4/0.4	3/0.3	2/0.2	
White	675/63	169/16	108/10	75/7	42/4	27/2.5	19/1.7	14/1.3	
R+G+B+W	1531/142	383/36	245/23	170/16	96/9	61/6	43/4	31/3	















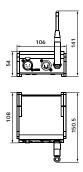


ROBE Universal Interface WTX™

With all the new developments in the field of wireless transmissions, we are utilizing the state of art Wireless DMX/RDM CRMX technology for highly reliable bidirectional wireless connection, allowing controlling, setup and remote patching. This new technology features fixed latency, frame synchronization between receivers, full RDM and other possibilities, like cognitive coexistence, for reliable use in all timing critical environments.

Wireless DMX+RDM enhanced version of the Robe Universal Interface magnifies this powerful multi-functional toolbox. The unit communicates with a PC or Laptop via USB and besides the standard Robe Universal Interface features it provides wireless capabilities for both DMX controlling and bi-directional RDM setup, management and monitoring. Fixture software updates can now be carried out via either wired or wireless link. The wireless communication is based on robust CRMX technology which includes advanced features such as automated cognitive coexistence, DMX fi delity, low latency, strong encryption and more.

- Windows 7, 98, ME, 2000, XP, Vista, Server 2003, Linux
- No extra PSU needed
- Galvanic isolation of 1kV between DMX Input and USB (DMX Output and USB)
- USB/DMX converter
- Provides fixture software updates
- Brings RDM communication protocol into DMX 512 control systems
- RDM-network software allows:
 - Fixture Status Monitoring
 - Fixture Personality Setting
 - AutoPatch
- Wireless DMX+RDM



Fine touch features

TRUE WHITE COLOURS

Spotless colour mixing of specially calibrated LEDs together with predefined values on a Virtual colour wheel channel allow quick direct calling of exact white hues of 2.700 K, 3.200 K, 4.200 K, 5.600 K and 8.000 K.



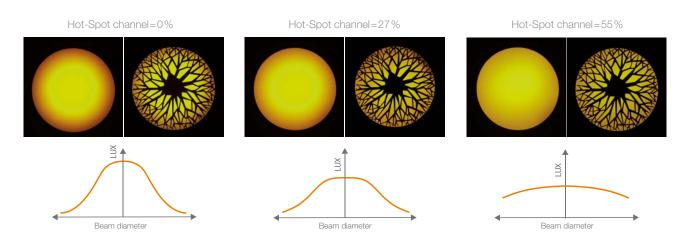
TUNGSTEN EFFECT

In the Halogen lamp mode predefined for White Halogen 2.700 K and 3.200 K, the Dimmer channel initiates halogen lamp-like behaviour (red effect and thermal delay) during dimming.

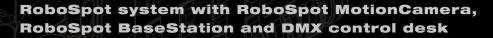


HOT-SPOT CONTROL

ROBIN 300E, 600E and MMX Spots provide an extra control of intensity distribution via the Hot-Spot channel.



RoboSpot[™] CONFIGURATION CHARTS:



Up to 12 following fixtures can be connected to the RoboSpot MotionCamera: BMFL™ Spot, BMFL™ Blade, BMFL™ WashBeam, BMFL™ FollowSpot, DL7S ProfileTM, DL4S ProfileTM, MegaPointe®.



DESK



VIDEO

DMX



DMX

RoboSpot™ **BaseStation**

> **Robo**Spot™ **Motion**Camera



BMFL[™] LightMaster Side

BMFL LightMaster Side kit and Rear kit can be mounted on following Robe fixtures:

DMX







BMFL[™] FollowSpot













	150 LEDBeam [™]	100 LEDBeam [™]	≣D Spiider [®]	Square™
Light Source	7x RGBW multichip	12 RGBW multichips	19 RGBW multichips	25 RGBW multichips
Source life hours (Manf. Expectancy)	60.000	60.000	20.000	20.000
Ballast type	-	-	-	-
Source remote on/off	✓	✓	✓	✓
Dimming - Full range	Electronic	Electronic	Electronic	Electronic
Source Colour Temperature	Variable	Variable	Variable	Variable
Colour Tempreture Selection / Correction	Electronic - Variable & preset	Electronic - Variable & preset	Electronic - Variable & preset	Electronic - Variable & preset
Colour Mixing	RGBW/CMY	RGBW/CMY	RGBW/CMY	RGBW/CMY
Colour Wheel	Electronic - 66 colour presets	Electronic - 237 colours	Electronic - 66 preset swatches	Electronic - 237 colours
Zoom	3.8 – 60°	Fixed 7°	Variable 4° – 50°	Variable 4°−60°
Remote Focus	-	-	-	-
Gobo Wheel 1 (26.8mm)	-	-	-	-
Gobo Wheel 2 (26.8mm)	-	-	-	-
Additional Optical features	-	-	Flower Effect	-
Hot-Spot control	-	-	-	-
Iris	_	_	-	-
Prism - Rotating	-	-	-	9x 3 facet prism
Variable Frost	-	-	-	-
Shutter / variable speed Strobe	✓	✓	~	✓
Communication protocols	DMX512	DMX512	DMX, Art-Net, MA Net/MA Net2, sACN,Kling-Net	DMX, Art-Net, MA Net/MA Net2, sACN,Kling-Net
DMX channels (Mode 1,2,3)	22/16	35/19/14/9/35/37	49/27/33/90/27/46/91/110/103/122	24/43/118
Data connections	5 pin XLR	5 pin XLR	RJ45, 3+5 pin XLR	RJ45, 3+5 pin XLR
CRMX Wireless version available	-	-	✓	~
User Display Interface	4 key LCD	4 key LCD	Touch Screen	Touch Screen
Master/Slave	✓	✓	-	-
Stand Alone	✓	✓	✓	✓
PSU 100-240v 50/60Hz Autoranging	✓	✓	✓	~
Max consumption Watts@230 V	220	200	600	900
Power connection	powerCON In/Out cable - NOT included	powerCON In/Out cable - NOT included	powerCON TRUE1	powerCON TRUE1
Pan/Tilt range (Resolution)	Pan 450°, Tilt 228°	Pan 450°, Tilt 300°	Pan 540°, Tilt 220°	Continuous rotation
Weight	5.7 kg	4 kg	13.3 kg	35 kg
Size	337 x 244 x 149 mm	314 x 233 x 149 mm	477 x 390 x 286 mm	573 x 321 x 699 mm
Key accessories	Wireless module, Power cables, EggCrate	Top Hat, Diffusion filters, Power cables	Top Hat	-











ТОВП					
	300 LEDWash+ [™]	Le	ED 600 LEDWash [™] PureWhite	1200 LEDWash [™]	
Light Source	19 RGBW multichips	37 RGBW multichips	37 RGBW multichips	61 RGBW multichips	
Source life hours (Manf. Expectancy)	60.000	60.000	60.000	60.000	
Ballast type	-	-	-	-	
Source remote on/off	✓	✓	✓	✓	
Dimming - Full range	Electronic	Electronic	Electronic	Electronic	
Source Colour Temperature	Variable	Variable	SW = 2.800 – 6.300 WW = 3.000 DL = 6.300	Variable	
Colour Tempreture Selection / Correction	Electronic - Variable & preset	Electronic - Variable & preset	Electronic - Variable & preset	Electronic - Variable & preset	
Colour Mixing	RGBW	RGBW	-	RGBW/CMY	
Colour Wheel	Electronic - 237 colours	Electronic - 237 colours	-	Electronic - 237 colours	
Zoom	Variable 15°-60°	Variable 15°-60°	Variable 15°-60°	Variable 8°-63°	
Remote Focus	-	-	-	-	
Gobo Wheel 1 (26.8mm)	-	-	-	-	
Gobo Wheel 2 (26.8mm)	-	-	-	-	
Additional Optical features	-	-	_	-	
Hot-Spot control	-	-	-	-	
Iris	-	-	_	_	
Prism - Rotating	-	-	-	-	
Variable Frost	_	-	_	-	
Shutter / variable speed Strobe	✓	✓	✓	✓	
Communication protocols	DMX, Art-Net, MA Net/MA Net2	DMX, Art-Net, MA Net/MA Net2	DMX, Art-Net, MA Net/MA Net2	DMX, Art-Net, MA Net/MA Net2	
DMX channels (Mode 1,2,3)	37/21/15/10/37	37/21/15/10/37	DL/WW - 18/12/13/ 10/18 SW - 24/16/12/10/24	45/21/15/10/45/37	
Data connections	RJ45, 3+5 pin XLR	RJ45, 3+5 pin XLR	RJ45, 3+5 pin XLR	RJ45, 3+5 pin XLR	
CRMX Wireless version available	✓	✓	✓	✓	
User Display Interface	Touch Screen	Touch Screen	Touch Screen	Touch Screen	
Master/Slave	-	-	-	-	
Stand Alone	✓	✓	✓	✓	
PSU 100-240v 50/60Hz Autoranging	✓	~	✓	✓	
Max consumption Watts@230 V	200	450	415	680	
Power connection	Fixed cable	Fixed cable	Fixed cable	Fixed cable	
Pan/Tilt range (Resolution)	Pan 450°, Tilt 300°	Pan 450°, Tilt 300°	Pan 540°, Tilt 260°	Pan 450°, Tilt 300°	
Weight	8.2 kg	10.6 kg	10.6 kg	18.0 kg	
Size	390 x 295 x 203 mm	445 x 343 x 203 mm	445 x 343 x 203 mm	570 x 439 x 268 mm	
Key accessories	Top Hat, transparent EggCrate	Top Hat, transparent EggCrate	Top Hat, transparent EggCrate	Top Hat, black EggCrate	











Marter 12" Pour Pact 150" Pour Pact 150" Marter 15	1100111					
Source Entitle persons February Febr		Actor 12 [™]	LED ParFect 150 [™] ParFect 100 [™]		ParFect S1 [™]	
Ballest type	Light Source					
Dimming Full range		60.000	20.000	60.000	60.000	
Dimming - Full range	Ballast type	-	-	-	-	
Source Colour Temperature	Source remote on/off	√	✓	✓	✓	
Decision Particle Particle	Dimming - Full range	Electronic	Electronic	Electronic	Electronic	
A preset A preset	Source Colour Temperature	Variable	Variable	Variable	2.700 K or 6.000 K	
Description					-	
Zorom Variable 8"-63" Variable 3.8"-60" Food 7" + diffusion filters 10"/20"/40" —	Colour Mixing	RGBW/CMY	RGBW/CMY	RGBW/CMY	-	
Remote Focus	Colour Wheel				-	
Gobo Wheel 1 (26.8mm)	Zoom	Variable 8°– 63°	Variable 3.8°– 60°	Fixed 7° + diffusion filters 10°/20°/40°	-	
Additional Optical features	Remote Focus	-	-	-	-	
Mot-Spot control	Gobo Wheel 1 (26.8mm)	-	-	-	-	
Hot-Spot control	Gobo Wheel 2 (26.8mm)	-	-	-	-	
Tris — — — — Prism - Rotating — — — — Variable Frost — — — — Shutter / variable speed Strobe ✓ ✓ ✓ ✓ Communication protocols DMX 512	Additional Optical features	-	-	-	_	
Prism - Rotating — — — — — Shutter / variable speed Strobe ✓ ✓ ✓ ✓ ✓ Communication protocols DMX 512	Hot-Spot control	-	-	-	-	
Variable Frost — — — — Shutter / variable speed Strobe ✓ ✓ ✓ ✓ Communication protocols DMX 512 DMX 512 DMX 512 DMX 512 DMX channels (Mode 1, 2, 3) 45/21/15/10/45/37 17/11 14/9/4/30/35 1/2/3 Data connections 5 pin XLR CRMX Wireless version available ✓ ✓ ✓ ✓ ✓ User Display Interface 4 key LCD 4 key LCD 4 key LCD 4 key LCD Master/Slave ✓ — — — Stand Alone ✓ ✓ ✓ ✓ ✓ PSU 100-240v 50/50Hz Autorangling ✓ ✓ ✓ ✓ ✓ ✓ Max consumption Watts@230 V 600 220 200 150 PowerCON In/Out cable - NOT included cabl	Iris	-	-	-	-	
Shutter / variable speed Strobe V V V V Communication protocols DMX 512 DMX 512 DMX 512 DMX 512 DMX 512 DMX channels (Mode 1,2,3) 45/21/15/10/45/37 17/11 14/9/4/30/35 1/2/3 Data connections 5 pin XLR 5 pin XLR 5 pin XLR 5 pin XLR CRMX Wireless version available V V V V User Display Interface 4 key LCD 4 key LCD 4 key LCD 4 key LCD Master/Slave V — — — Stand Alone V V V V PSU 100-240v 50/60Hz Autoranging V V V V Max consumption Watts@230V 600 220 200 150 Power connection powerCON cable powerCON In/Out cable - NOT included cable - NOT included cable - NOT included - Pan/Tilt range (Resolution) Tilt 300° (manual) — — — Weight 15.0 kg 5.0 kg 4.0 kg 5.0 kg Size <td>Prism - Rotating</td> <td>-</td> <td>-</td> <td>-</td> <td>-</td>	Prism - Rotating	-	-	-	-	
Communication protocols DMX 512	Variable Frost	_	-	-	-	
DMX channels (Mode 1,2,3) 45/21/15/10/45/37 17/11 14/9/4/30/35 1/2/3 Data connections 5 pin XLR 5 pin XLR 5 pin XLR 5 pin XLR CRMX Wireless version available ✓ ✓ ✓ ✓ User Display Interface 4 key LCD 4 key LCD 4 key LCD 4 key LCD Master/Slave ✓ ✓ ✓ ✓ Stand Alone ✓ ✓ ✓ ✓ PSU 100-240v 50/60Hz Autoranging ✓ ✓ ✓ ✓ Max consumption Watts@230V 600 220 200 150 Power connection powerCON cable powerCON In/Out cable - NOT included sale - NOT included cable - NOT included cable - NOT included sale - NOT included cable - NOT included sale - NOT included s	Shutter / variable speed Strobe	~	✓	✓	✓	
Data connections 5 pin XLR	Communication protocols	DMX 512	DMX 512	DMX 512	DMX 512	
CRMX Wireless version available ✓ <	DMX channels (Mode 1,2,3)	45/21/15/10/45/37	17/11	14/9/4/30/35	1/2/3	
User Display Interface 4 key LCD 4 key LCD </td <td>Data connections</td> <td>5 pin XLR</td> <td>5 pin XLR</td> <td>5 pin XLR</td> <td>5 pin XLR</td>	Data connections	5 pin XLR	5 pin XLR	5 pin XLR	5 pin XLR	
Master/Slave ✓ — — — Stand Alone ✓ ✓ ✓ ✓ PSU 100-240v 50/60Hz Autoranging ✓ ✓ ✓ ✓ Max consumption Watts@230 V 600 220 200 150 Power connection powerCON cable powerCON In/Out cable - NOT included powerCON In/Out cable - NOT included Pan/Tilt range (Resolution) Tilt 300 ° (manual) — — Weight 15.0 kg 5.0 kg 4.0 kg 5.0 kg Size 540 x 440 x 167 mm 498 x 240 x 192 mm 450 x 240 x 172 mm 450 x 240 x 172 mm	CRMX Wireless version available	✓	·	✓	✓	
Stand Alone Y Y Y PSU 100-240v 50/60Hz Autoranging Y Y Y Max consumption Watts@230 V 600 220 200 150 Power connection powerCON cable powerCON In/Out cable - NOT included powerCON In/Out cable - NOT included Pan/Tilt range (Resolution) Tilt 300 ° (manual) — — — Weight 15.0 kg 5.0 kg 4.0 kg 5.0 kg Size 540 x 440 x 167 mm 498 x 240 x 192 mm 450 x 240 x 172 mm 450 x 240 x 172 mm	User Display Interface	4 key LCD	4 key LCD	4 key LCD	4 key LCD	
PSU 100-240v 50/60Hz Autoranging V V V Max consumption Watts@230 V 600 220 200 150 Power connection powerCON cable powerCON In/Out cable - NOT included powerCON In/Out cable - NOT included Pan/Tilt range (Resolution) Tilt 300 ° (manual) — — — Weight 15.0 kg 5.0 kg 4.0 kg 5.0 kg Size 540 x 440 x 167 mm 498 x 240 x 192 mm 450 x 240 x 172 mm 450 x 240 x 172 mm	Master/Slave	✓	-	-	-	
Autoranging V V V Max consumption Watts@230 V 600 220 200 150 Power connection powerCON cable powerCON In/Out cable - NOT included powerCON In/Out cable - NOT included Pan/Tilt range (Resolution) Tilt 300° (manual) — — — Weight 15.0 kg 5.0 kg 4.0 kg 5.0 kg Size 540 x 440 x 167 mm 498 x 240 x 192 mm 450 x 240 x 172 mm 450 x 240 x 172 mm	Stand Alone	✓	4	✓	✓	
Power connection powerCON cable powerCON In/Out cable - NOT included powerCON In/Out cable - NOT included powerCON In/Out cable - NOT included Pan/Tilt range (Resolution) Tilt 300 ° (manual) — — — Weight 15.0 kg 5.0 kg 4.0 kg 5.0 kg Size 540 x 440 x 167 mm 498 x 240 x 192 mm 450 x 240 x 172 mm 450 x 240 x 172 mm		~	·	✓	~	
Power Conflection power Conflection power Conflection cable - NOT included cable - NOT included Pan/Tilt range (Resolution) Tilt 300 ° (manual) — — — Weight 15.0 kg 5.0 kg 4.0 kg 5.0 kg Size 540 x 440 x 167 mm 498 x 240 x 192 mm 450 x 240 x 172 mm 450 x 240 x 172 mm	Max consumption Watts@230 V	600	220	200	150	
Weight 15.0 kg 5.0 kg 4.0 kg 5.0 kg Size 540 x 440 x 167 mm 498 x 240 x 192 mm 450 x 240 x 172 mm 450 x 240 x 172 mm	Power connection	powerCON cable	powerCON In/Out	powerCON In/Out cable - NOT included	powerCON In/Out cable - NOT included	
Size 540 x 440 x 167 mm 498 x 240 x 192 mm 450 x 240 x 172 mm 450 x 240 x 172 mm 450 x 240 x 172 mm	Pan/Tilt range (Resolution)	Tilt 300 ° (manual)	-	-	-	
	Weight	15.0 kg	5.0 kg	4.0 kg	5.0 kg	
Key accessories _ Frame adaptor, gel frame, barndoor module Diffusion filters, Accessory frame adaptor, Gel frame, Barndoor adaptor, Gel frame, Barndoor	Size	540 x 440 x 167 mm	498 x 240 x 192 mm	450 x 240 x 172 mm	450 x 240 x 172 mm	
	Key accessories	-	Frame adaptor, gel frame, barndoor module	Diffusion filters, Accessory frame adaptor, Gel frame, Barndoor	Diffusion filters, Accessory frame adaptor, Gel frame, Barndoor	











			100	
		LE		
	ParFect H1 [™]	CycFX 4 [™] CycFX 8 [™]		CycBar 15 [™]
Light Source	White LED device	4 RGBW multichips	8 RGBW multichips	15 RGBW multichips
Source life hours (Manf. Expectancy)	60.000	60.000	60.000	60.000
Ballast type	-	-	-	-
Source remote on/off	✓	✓	✓	✓
Dimming - Full range	Electronic	Electronic	Electronic	Electronic
Source Colour Temperature	2.700 K or 6.000 K	Variable	Variable	Variable
Colour Tempreture Selection / Correction	-	Electronic - Variable & preset	Electronic - Variable & preset	Electronic - Variable & preset
Colour Mixing	-	RGBW/CMY	RGBW/CMY	RGBW/CMY
Colour Wheel	-	Electronic - 237 colours	Electronic - 237 colours	Electronic - 237 colours
Zoom	_	Variable 8.5° – 63°	Variable 12° – 67°	Fixed angle 7.5°, 35°x70°
Remote Focus	-	-	-	-
Gobo Wheel 1 (26.8mm)	-	_	-	-
Gobo Wheel 2 (26.8mm)	-	-	-	-
Additional Optical features	-	Pixel Control	Pixel Control	Pixel Control
Hot-Spot control	-	-	-	-
Iris	-	-	-	-
Prism - Rotating	-	-	-	-
Variable Frost	-	-	-	-
Shutter / variable speed Strobe	✓	✓	✓	✓
Communication protocols	DMX 512, dimming via traditional dimmer packs	DMX 512	DMX 512	DMX 512
DMX channels (Mode 1,2,3)	1/2/3	14/21/33/37	14/21/45/53/22/53/61	16/11/61/76
Data connections	5 pin XLR	3+5 pin XLR	3+5 pin XLR	5 pin XLR
CRMX Wireless version available	✓	✓	✓	✓
User Display Interface	4 key LCD	4 key LCD	4 key LCD	4 key LCD
Master/Slave	-	-	-	-
Stand Alone	✓	✓	✓	✓
PSU 100-240v 50/60Hz Autoranging	✓	✓	~	✓
Max consumption Watts@230 V	150	80	150	170
Power connection	powerCON In/Out cable - NOT included	powerCON In/Out cable	powerCON In/Out cable	powerCON In/Out cable
Pan/Tilt range (Resolution)	-	Tilt 270°	Tilt 270°	Tilt 200°
Weight	5.5 kg	6.8 kg	12.0 kg	11.1 kg
Size	490 x 240 x 172 mm	228 x 180 x 500 mm	228 x 180 x 999 mm	182 x 140 x 997 mm
Key accessories	Diffusion filters, Accessory frame adaptor, Gel frame, Barndoor	-	_	Diffusion filters













	NOTE OF THE PARTY				
	UV Strobe [™]	Strobe IP [™]	LED ColorStrobe IP™	ColorStrobe™	Strobe [™]
Light Source	80x 385nm UV + 40x 15W White LED chips	60 x High Power White LED chips	60 x 15W RGBW LED multichips	120 RGBW multichips	120 White LEDs 6.300K
Source life hours (Manf. Expectancy)	min. 16.000 hours	60.000	40.000	40.000	60.000
Ballast type	-	-	-	-	-
Source remote on/off	√	✓	✓	✓	√
Dimming - Full range	Electronic	Electronic	Electronic	Electronic	Electronic
Source Colour Temperature	Variable	Variable	Variable	Variable	Variable
Colour Tempreture Selection / Correction	Electronic - Variable & preset	Electronic - Variable & preset	Electronic - Variable & preset	Electronic - Variable & preset	Electronic - Variable & preset
Colour Mixing	-	-	-	-	-
Colour Wheel	_	-	-	-	-
Zoom	White 32° (1/2 beam), UV 38° (1/2 beam), 60° (1/10 beam	32° (1/2 beam), 60° (1/10 beam)	35° (at 1/2 beam), 63° (at 1/10 beam)	Fixed angle 32°	Fixed angle 32°
Remote Focus	-	-	-	-	-
Gobo Wheel 1 (26.8mm)	-	-	-	-	_
Gobo Wheel 2 (26.8mm)	-	-	-	-	_
Additional Optical features	Zone Control	Zone Control	Zone Control	Zone Control	Zone Control
Hot-Spot control	-	-	-	-	-
Iris	-	-	-	-	-
Prism - Rotating	-	-	-	-	-
Variable Frost	-	-	-	-	-
Shutter / variable speed Strobe	*	✓	✓	✓	✓
Communication protocols	DMX, Art-Net, MA Net/MA Net2	DMX, Art-Net, MA Net/MA Net2	DMX, Art-Net, MA Net/MA Net2	DMX, Art-Net, MA Net/MA Net2	DMX, Art-Net, MA Net/MA Net2
DMX channels (Mode 1,2,3)	8/20/3/4	8/14/3/4	9/14/18/21/42	9/14/18/28/84	8/20/3/4
Data connections	RJ45, 5 pin XLR	Locking 5-pin XLR IP 67	Locking 5-pin XLR IP 67	RJ45, 3+5 pin XLR	RJ45, 3+5 pin XLR
CRMX Wireless version available	~	✓	✓	✓	✓
User Display Interface	Touch Screen	Touch Screen	Touch Screen	Touch Screen	Touch Screen
Master/Slave	-	-	-	-	-
Stand Alone	✓	✓	✓	✓	✓
PSU 100-240v 50/60Hz Autoranging	✓	✓	✓	✓	✓
Max consumption Watts@230 V	660	200	440	1.300	660
Power connection	powerCON	power cable with plug	power cable with plug	powerCON TRUE1	powerCON TRUE1
Pan/Tilt range (Resolution)	-	-	-	-	_
Weight	14.3 kg	14.3 kg	14.3 kg	16.8 kg	16.8 kg
Size	450 x 190 x 210 mm	314 x 463 x 237 mm	314 x 463 x 237 mm	450 x 190 x 210 mm	450 x 190 x 210 mm
Key accessories	Accesory frame adaptor and gel frame ,barnoor, stacker	Mounting plate (top, bottom)	Mounting plate (top, bottom)	Accesory frame adaptor and gel frame ,barnoor, stacker	Accesory frame adaptor as gel frame ,barnoor, stacket













			LED		
	DL7F Wash [™]	DL7S Profile™	DL4X Spot [™]	DL4F Wash™	DL4S Profile [™]
Light Source	7 colours LED module	7 colours LED module	RGBW module	RGBW module	RGBW LED module
Source life hours (Manf. Expectancy)	> 20.000	> 20.000	> 20.000	> 20.000	> 20.000
Ballast type	-	-	-	-	-
Source remote on/off	~	✓	✓	✓	✓
Dimming - Full range	Electronic	Electronic	Electronic	Electronic	Electronic
Source Colour Temperature	Variable	Variable	Variable	Variable	Variable
Colour Tempreture Selection / Correction	Electronic - Variable & preset				
Colour Mixing	7 colours/CMY	7 colours/CMY	RGBW/CMY	RGBW/CMY	RGBW/CMY
Colour Wheel	Electronic - 237 colours				
Zoom	Variable 8° – 45°	Variable 7° – 43°	Variable 10°-45°	Variable 5.5° – 60°	Variable 10°-45°
Remote Focus	✓	✓	✓	-	✓
Gobo Wheel 1 (26.8mm)	-	6 Rotating + open	7 Rotating + open	_	7 Rotating + open
Gobo Wheel 2 (26.8mm)	_	8 Static + open	9 Static + open	-	-
Additional Optical features	Internal Barndoors, Scrim	Aluminium animation wheel	-	Internal barn doors	Framing Shutters, Animation wheel
Hot-Spot control	-	-	-	-	-
Iris	✓	✓	✓	-	✓
Prism - Rotating	5 facet	5 facet	3 facet	-	3 facet
Variable Frost	√	✓	✓	✓	✓
Shutter / variable speed Strobe	✓	✓	✓	✓	✓
Communication protocols	DMX, Art-Net, MA Net/MA Net2, sACN				
DMX channels (Mode 1,2,3)	56/48	56/48	35/24/22	29/23/21	34/29/26
Data connections	RJ45, 3+5 pin XLR				
CRMX Wireless version available	✓	✓	✓	✓	✓
User Display Interface	Touch Screen				
Master/Slave	-	-	-	-	-
Stand Alone	√	✓	✓	✓	✓
PSU 100-240v 50/60Hz Autoranging	✓	✓	✓	✓	✓
Max consumption Watts@230 V	1000	1000	550	550	550
Power connection	powerCON TRUE1 cable	powerCON TRUE1 cable	powerCON cable	powerCON cable	powerCON cable
Pan/Tilt range (Resolution)	Pan 540°, Tilt 270°	Pan 540°, Tilt 270°	Pan 540°, Tilt 280°	Pan 540°, Tilt 260°	Pan 540°, Tilt 270°
Weight	36.0 kg	36.0 kg	21.4 kg	21.5 kg	22.7 kg
Size	581 x 321 x 472 mm	796 x 321 x 472 mm	678 x 432 x 480 mm	681 x 432 x 483 mm	678 x 432 x 480 mm
Key accessories	_	-	-	-	-









	Section of the last of the las		
	Spikie [®]	LED MiniMe [®]	VIVA™ CMY
Light Source	RGBW multichip	RGB LED device	350 W White LED engine
Source life hours (Manf. Expectancy)	20.000	20.000	> 20.000/3 years
Ballast type	Electronic	Electronic	Electronic
Source remote on/off	✓	√	√
Dimming - Full range	✓	√	✓
Source Colour Temperature	Variable	Variable	6.500 K
Colour Tempreture Selection / Correction	Electronic - Variable & preset	Electronic - Variable & preset	-
Colour Mixing	RGBW/CMY	RGB/CMY	СМҮ
Colour Wheel	Virtual Colour Wheel with 66 preset swatches	16.7 milion colours	6 fixed colours
Zoom	4° - 28°	Fixed 16° horizontally Fixed 10° vertically	Variable 9°−40°
Remote Focus	-	√	✓
Gobo Wheel 1 (26.8mm)	-	256 Digital Gobos	7 Rotating + open
Gobo Wheel 2 (26.8mm)	-	-	9 Static + open
Additional Optical features	Flower Effect	Wide Angle Lense	-
Hot-Spot control	-	-	-
Iris	-	Digital	✓
Prism - Rotating	-	-	3 facet circular
Variable Frost	-	-	√
Shutter / variable speed Strobe	✓	✓	✓
Communication protocols	USITT DMX 512, RDM	DMX-512, RDM Art-Net	USTIT DMX 512, RDM, Art-Net, MA Net, MA Net2, sACN
DMX channels (Mode 1,2,3)	27/21	24	32/26
Data connections	5 pin XLR	RJ45, 5 pin XLR	RJ 45, 3+5 pin XLR
CRMX Wireless version available	✓	✓	~
User Display Interface	4 key LCD	4 key LCD	Touch Screen
Master/Slave	-	-	-
Stand Alone	✓	✓	~
PSU 100-240v 50/60Hz Autoranging	✓	✓	✓
Max consumption Watts@230 V	100	90	400
Power connection	powerCON TRUE1 In/Out	powerCON In/Out cable - NOT included	powerCON TRUE1
Pan/Tilt range (Resolution)	Pan 360°, Tilt 360°, Continuous rotation	Pan 450°, Tilt 270°	Pan 540°, Tilt 270°
Weight	7.3 kg	6.0 kg	19.0 kg
Size	407 x 273 x 225 mm	345 x 249 x 191 mm	675 x 280 x 220 mm
Key accessories	-	Lens wide-angle 1:1.5	-













			All Property lies		
			DISCHARGE		
	BMFL Spot [™]	BMFL Blade [™]	BMFL Wash [™]	BMFL WashBeam [™]	BMFL Follow Spot [™]
Light Source	Osram Lock-it! HTI 1700/PS				
Source life hours (Manf. Expectancy)	750 @ 1700W/1500W/1200W	750 @ 1700W/1500W/1200W	750 @ 1700W/1500W/1200W	750 @ 1700W/1500W/1200W	750 @ 1700W/1500W/1200
Ballast type	Electronic	Electronic	Electronic	Electronic	Electronic
Source remote on/off	*	✓	✓	✓	✓
Dimming - Full range	√	✓	✓	✓	✓
Source Colour Temperature	6.000 K				
Colour Tempreture Selection / Correction	Mechanical - Variable				
Colour Mixing	CMY+CTO	CMY+CTO	CMY+CTO	CMY+CTO	CMY+CTO
Colour Wheel	2x 6 + open				
Zoom	Variable 5°–55°	Variable 5°-55°	Variable 4,5 ° – 55 °	Variable 5°-45°	Variable 5°-55°
Remote Focus	✓	✓	✓	✓	✓
Gobo Wheel 1 (26.8mm)	6 Rotating + open	6 Rotating + open	-	6 Rotating + open	_
Gobo Wheel 2 (26.8mm)	6 Rotating	8 Static + open	-	-	-
Additional Optical features	Dual Graphics Wheel	Animation Wheel, Framing Shutters	Optional Internal Barndoors and Scrim	Animation wheel, Framing Shutters	_
Hot-Spot control	-	-	-	-	_
Iris	√	✓	-	✓	✓
Prism - Rotating	6 facet circular 6 facet linear	6 facet circular 6 facet linear	-	-	_
Variable Frost	√	✓	✓	✓	✓
Shutter / variable speed Strobe	✓	✓	✓	✓	✓
Communication protocols	DMX-512, Art-Net, MA Net/MA Net2, sACN				
DMX channels (Mode 1,2,3)	41/33	49/42	25/21	48/41	32/26
Data connections	3+5 pin XLR				
CRMX Wireless version available	✓	✓	✓	✓	✓
User Display Interface	Touch Screen				
Master/Slave	-	-	-	-	-
Stand Alone	√	✓	✓	✓	✓
PSU 100-240v 50/60Hz Autoranging	200-240 V, 50/60 Hz	200 –240 V, 50/60 Hz	200 –240 V, 50/60 Hz	200-240 V, 50/60 Hz	200 –240 V, 50/60 Hz
Max consumption Watts@230 V	2000	2000	2000	2000	2000
Power connection	powerCON cable				
Pan/Tilt range (Resolution)	Pan 540°, Tilt 270°				
Weight	36 kg	37.9 kg	35.0 kg	38.4 kg	35 kg
Size	813 x 483 x 335 mm	813 x 483 x 335 mm	826 x 483 x 335 mm	826 x 483 x 335 mm	813 x 484 x 335 mm
Key accessories	-	-	-	-	-













			•		
	MMX Spot™	MMX WashBeam™	DISCHARGE MMX Blade™	Pointe [®]	miniPointe [®]
Light Source	Philips MSR Gold Platinum 35	Philips MSR Gold Platinum 35	Philips MSR Gold Platinum 35	Osram Sirius HRI 280 W	Osram Sirius HRI 140 W RO
Source life hours	1.000	1.000	1.000	2.000	6.000
(Manf. Expectancy) Ballast type	Electronic	Electronic	Electronic	Electronic	Electronic
Source remote on/off	√	*	√	✓	√
Dimming - Full range	√	√	√	✓	√
Source Colour Temperature Colour Tempreture Selection /	7.800 K Mechanical -	7.800 K Mechanical -	6.000 K Mechanical -	7.500 K	8.000 K
Correction	Variable	Variable	Variable	_	_
Colour Mixing	CMY	CMY	CMY	-	-
Colour Wheel	6 + open	6 + open	6 + open	13 + open	13 + open
Zoom	Variable 8.5°-46.5°	3° – 65° Beam application 4° – 54° Wash application	Variable 8.5°-45.5°	2.5°-10° beam application 5°-20° spot application	3°
Remote Focus	*	~	~	✓	✓
Gobo Wheel 1 (26.8mm)	7 Rotating + open	7 Rotating + open	7 Rotating + open	9 Rotating + open	13 Static + open
Gobo Wheel 2 (26.8mm)	7 Static + open	-	_	14 Static + open	-
Additional Optical features	Dual Graphics Wheel	Internal barn doors	Framing shutters, animation wheel	Beam + spot	-
Hot-Spot control	√	✓	✓	~	-
Iris	√	-	√	-	-
Prism - Rotating	5 facet	-	✓	8 facet circular 6 facet linear	DFE™
Variable Frost	√	-	√	√	✓
Shutter / variable speed Strobe	~	~	~	✓	✓
Communication protocols	DMX, Art-Net, MA Net/MA Net2	DMX-512, RDM, Art-Net, MA Net/MA Net2	DMX-512, RDM, Art-Net, MA Net/MA Net2	DMX-512, RDM, Art-Net, MA Net/MA Net2	USITT DMX-512, RDM
DMX channels (Mode 1,2,3)	38/31/29/40	34/29/27	45/39/37	24/16/30	22/15/27
Data connections	RJ 45, 3+5 pin XLR	RJ 45, 3+5 pin XLR	RJ 45, 3+5 pin XLR	RJ45, 3+5 pin XLR	5-pin XLR
CRMX Wireless version available	✓	~	✓	√	-
User Display Interface	Touch Screen	Touch Screen	Touch Screen	Touch Screen	4 key LCD
Master/Slave	_	_	_	_	_
Stand Alone	√	√	√	✓	√
PSU 100-240v 50/60Hz	√	√	√	√	√
Autoranging Max consumption Watts@230 V	1020	1020	1020	470	260
Power connection	powerCON cable	powerCON cable	powerCON cable	powerCON cable	powerCON In/Out
Pan/Tilt range (Resolution)	Pan 540°, Tilt 270°	Pan 540°, Tilt 270°	Pan 540°, Tilt 270°	Pan 540°, Tilt 270°	Pan 540°, Tilt 270°
Weight	25.5 kg	25.5 kg	26.7 kg	15.0 kg	11.8 kg
Size	722 x 446 x 268 mm	696 x 446 x 269 mm	722 x 446 x 268 mm	575 x 364 x 250 mm	480 x 317 x 204 mm Wireless DMX module, Line Cor
Key accessories	_	_	_	_	powerCON In, Line Cords powerCON In/out



THE NEW REFERENCE POINT

